Pleasant Hill School District No. 1 Adopted Budget Document 2022-23

TABLE OF CONTENTS

Superintendent's Budget Message	3
Introduction and Overview	5
Budget Format	5
Budgeting and Accounting	5
Budget Process	6
Budget Calendar	6
Budget Fund Structure	7
Classifications of Resources and Requirements	8
District Policy – Fiscal Management	9
Student Enrollment History and Projection	11
Staffing History and Budget	12
Tax Levy Computation	16
Financial Summaries	17
All Funds Summaries	17
General Fund Resources	18
General Fund Requirements	22
General Fund Transfers and Reserves	30
Debt Service Fund	31
Budget Detail – General Fund	33
General Fund Resources	33
General Fund Requirements	35

TABLE OF CONTENTS

Budget Detail – Other Funds	55
Special Revenue Funds Description	55
Special Revenue Fund Resources	58
Special Revenue Fund Requirements	89
Fund 200 Special Revenue Funds (Summary of grant budgets)	89
History of actual expenditures (By grant)	94
Fund 270 Student Activity Fund	115
Fund 271 Insurance / Benefit Reserve	116
Fund 282 K-12 Enrichment Reserve	117
Fund 283 Equipment Repair and Replacement Reserve	118
Fund 284 Maintenance Reserve	119
Fund 286 Technology Reserve	120
Fund 287 Instructional Materials Reserve	121
Fund 289 Field Repair and Replacement Reserve	123
Fund 290 Pleasant Hill Education Foundation Fund (History of actual expenditures)	124
Fund 299 Nutrition Services Fund	126
Debt Service Fund	129
Appendices	133
Glossary	133
Oregon Department of Education State School Fund Grant Estimates (May 19, 2022)	137
Notice of Budget Meeting (May 4, 2022)	139
Budget Committee Approval document (June 6, 2022)	140
Notice of Budget Hearing (Form CC-1 2022-2023)	141
Resolution Adopting the Budget (Resolution 2122.204)	143
Notice of Property Tax and Certification of Intent to Impose a Tax on Property for Education Districts (Form ED-50 2022-2023)	144

SUPERINTENDENT'S BUDGET MESSAGE – PROPOSED BUDGET May 16, 2022

We are encouraged to be experiencing a more traditional year of educating the students in our district. The school as a whole has maintained it's in-person education, and everyone is working hard to make progress on our missed time. We are planning a robust Extended School Year (Summer School) again this June to provide opportunities for credit recovery and enrichment programs.

Our enrollment numbers for the 2021-22 year were not what we predicted, but they are continuing to increase. We remain on solid financial footing. After the last few years of underspending due to circumstances beyond our control, our ending fund balance is still well above our 20% target. This is a good place to be as we are moving forward cautiously considering upcoming potential revenue shortfalls.

Our budget for the upcoming year shows anticipated General Fund revenues at \$11,396,111 and operating expenditures at \$11,699,535. After including the 2% contingency fund, we show an operating deficit of \$537,414.

Although we are operating at a shortfall, our healthy ending fund balance will assist us in providing a balanced budget. In addition, we are also proposing moderate transfers into our reserve accounts. These accounts help us prepare for future expenses that may not be adequately supported through the State School Fund.

As an example, we will be spending close to \$250,000 for our English/Language Arts adoption for the 2022-23 school year. We expect our upcoming Mathematics and Science adoptions to be an even larger expense. With our proposed 2022-23 transfer to the Instructional Materials Fund, we will have \$600,000 set aside for these adoptions.

The Student Success Act provides funding to our Student Investment Account (SIA), which has two main purposes: meeting students' mental and behavioral health needs and increasing academic achievement for students. This provided an opportunity to add an elementary counselor, an administrator at the middle school level, a literacy facilitator at the elementary level, additional special education teachers, educational assistants and a career coordinator.

This fund was also used to create a Comprehensive Learning Center (CLC) at the elementary to serve special education students who would have otherwise been placed in special education schools outside of our district. For this coming year, we are excited to add a CLC at the middle school/high school level to serve the elementary students moving into the middle school and other students that can come back from out-of-district placements, as well as allowing us to keep students in district that were on the path to placements. Along with doing a better job at providing services to our special education students in our school, we have saved over \$200,000 in placement and transportation costs during the 2021-22 school year.

We have been using the Elementary and Secondary School Emergency Relief (ESSER) Fund to support some positions focused on reclaiming lost learning, improving access to technology, social-emotional learning, student advocacy and some one-time facility improvements. This year, we are proposing to add a Teaching and Learning Director to focus on creating a targeted curriculum to address our needs with a K-12 focus. As important as the additions are, we must remember that this specific funding will be depleted by the end of the 2023-24 school year.

Our 2022-23 Proposed Budget results in an approximate 28.57% ending fund balance. While this is above our usual target of 20%, we feel as though it is important to be prepared to absorb the cost of maintaining the staffing and program investments we have made under ESSER. We are also seeing the increasing costs of hiring and retaining staff and having a larger reserve will help us maintain our service level if the State School Fund continues to fall short.

While the desire may be to reduce the ending fund balance or not maintain our reserve funds, please consider where we are financially and where we are potentially headed.

We are pleased with the progress we have made with the added investments and are looking to create even more positive changes in the future.

Respectfully: Scott Linenberger Superintendent Pleasant Hill School District

Introduction and Overview

INTRODUCTION AND OVERVIEW

WELCOME!

This section of the budget explains how the Pleasant Hill School District budget is organized and developed.

The purpose of the budget is to present meaningful estimates of resources and requirements for district programs in the following year, in a way that can be readily understood by members of the community.

The budget process is open to the public, and all budget discussions are held in public meetings. Any member of the public is invited to address the Budget Committee or Board. The budget process and calendar are described below.

BUDGET FORMAT

Inside the cover is a list of the names and terms of the ten members of the Budget Committee. The Budget Committee consists of five elected school board members and five appointed lay members. As a committee, they are responsible for reviewing the proposed budget, receiving public comment and approving the budget.

The budget document is organized into five main sections:

- Superintendent's Budget Message Explanation of priorities and key issues addressed during the budget process and any significant changes from the previous year
- Introduction and Overview Descriptions of budget format, process, calendar and structure; fiscal management policies; student enrollment and staffing summaries; academic performance measures; and tax rate computations

- Financial Summaries Summaries of all funds budget totals, descriptions and summary of General Fund resources, summaries of expenditures by fund, and impact of interfund transfers
- **General Fund** Budget detail for chief operating fund used to account for the daily operations of the district
- Other Funds Budget detail for special funds established to account for resources with restricted uses: Special Revenue Fund, Debt Service Fund and Capital Projects Fund
- Appendices Glossary, State School Fund Grant and ADMw (weighted average daily membership) estimates

BUDGETING AND ACCOUNTING

The budget was prepared in accordance with Oregon Local Budget Law, which provides standard procedures for Oregon municipalities, promotes citizen involvement in the budgeting process and controls the expenditure of public funds. The budget was also developed to reflect Generally Accepted Accounting Principles (GAAP), a uniform minimum standard for financial accounting and reporting.

As governmental funds, revenues and expenditures are budgeted and accounted for using the modified accrual basis of accounting. Under this method, revenues are recognized when they become measurable and available. "Measurable" means the amount of the transaction can be determined and "available" means collectible within the current period or soon enough thereafter to pay obligations of the current period. Revenues subject to accrual include property taxes, grant proceeds, interest earnings and charges for services.

Expenditures are recorded when a liability is incurred, except for principal and interest on long-term debt which are recorded when payments are due.

BUDGET PROCESS

The budget is a financial plan based on estimates of resources and requirements of the school district's operations and programs for the next fiscal year. It is prepared in accordance with the requirements of Oregon Local Budget Law (ORS 294), which provides standard procedures for the preparation, presentation, administration and review of budgets. The law requires citizen involvement in the preparation of the budget and public disclosure of the budget before its final adoption. The law also requires that the budget be balanced – that resources equal requirements in each fund.

The proposed budget is prepared by district staff under the direction of the superintendent, the district's budget officer. Once the budget is developed, the superintendent presents it and the budget message to the budget committee. The budget committee reviews the proposed budget, hears and considers public comment, makes revisions as needed and approves the budget. Once the budget document is given to budget committee members, it is considered to be a public document and made available to members of the community.

Upon approval by the budget committee, the budget is forwarded to the board for further public input and discussion. Between five and 30 days prior to the public hearing, the district must publish public notice of the board hearing on the approved budget as well as a summary of the approved budget. The school board may make changes in the approved budget prior to adoption, which must take place no later than June 30. Should any expenditure in any fund increase by more than 10% or tax rates increase at all, notice of a hearing and a revised budget summary must be published and another budget hearing must be held.

The board then adopts the budget, making appropriations for public funds to be spent and imposing and categorizing taxes.

After the budget is adopted, public funds must be spent for the purposes and within the amounts appropriated in the budget, except for certain changes permitted by statute. Any board revisions must be approved through board resolution or supplemental budget.

BUDGET CALENDAR

May 2, 2022	Budget Committee orientation and presentation of
	financial projections
May 6, 2022	Publication of Notice of Budget Committee Meeting
May 16, 2022	First Budget Committee meeting. Budget Committee
	elects officers, receives the Superintendent's budget
	message, reviews the Proposed 2022-23 Budget, and
	receives public comment.
June 6, 2022	Second Budget Committee meeting. Budget
	Committee approves the 2022-23 budget and sets the
	date for the public hearing by the Board.
June 13, 2022	Third Budget Committee meeting (if needed)
June 15, 2022	Publication of Notice of the Budget Hearing and
	Summary of the Proposed Budget
June 20, 2022	Public hearing on budget approved by the Budget
	Committee and Board adoption of budget

BUDGET FUND STRUCTURE

Oregon Budget Law requires that school district budgets be prepared by fund. A fund is a fiscal and accounting entity with self-balancing accounts set aside to carry on a specific activity or meet certain objectives. Within each fund, the budget includes estimates of resources and requirements in line-item detail. Again, resources and requirements must balance.

Budget resources, which are classified as local, intermediate, state and federal sources, include beginning fund balances and revenues.

Budget requirements are categorized by program or function – the type of activity that is being carried out. Requirements include appropriations for expenditures, contingencies, and unappropriated ending fund balances which cannot be spent during the budget year. Expenditures are presented in five major functional areas: Instruction, Support Services, Community Services, Facilities Acquisition and Construction, and Other Uses (e.g., transfers). Contingencies or planned reserves are budgeted to allow for unforeseen expenditures in funds where Local Budget Law permits. Unappropriated ending fund balances represent a cash carry-over to the next year for stability in uncertain economic times and support cash flow needs until other resources are received.

Every budget has at least one fund, commonly called the General Fund, to account for the daily operations of the district. Special funds may also be established to account for revenues that must be used for particular types of expenditure. Examples of special revenue funds include grant funds and reserve funds.

This budget document presents budgets for three individual governmental funds: the General Fund, the Special Revenue Fund, and the Debt Service Fund. Descriptions of each fund and the functions they address are provided below.

General Fund

The General Fund is the district's general operating fund where most revenues and expenditures are recorded. The primary sources of revenue are the State School Fund and local property taxes. Other sources include earnings on investments, fees for services and reimbursements for certain costs. Expenditures represent the costs associated with the district's on-going operations – educational programs, administrative support and other support services.

Staff compensation comprises the greatest portion of the district's operating expenditures. Additional costs include purchased services, materials and supplies, capital outlay (more typically accounted for in reserve funds and the Capital Projects Fund), transfers, other expenditures such as dues and fees, insurance premiums and transfers to other funds.

Special Revenue Fund

The District utilizes the Special Revenue Fund to account for revenues and expenditures related to grants, student activities, reserves, and to support operations outside the General Fund. Main categories of special revenue funds include the following:

- Federal, state, local and private grants
- Student activity funds
- Board-approved reserves
- Preschool Fund
- Nutrition Services Fund.

These funds are described in more detail in the Other Funds section of the budget document.

Debt Service Fund

This fund accounts for the district's repayment of general obligation (G.O.) bonds. Taxes levied for this purpose and scheduled principal

and interest payments on the bonds are budgeted in the Debt Service Fund.

CLASSIFICATION OF RESOURCES AND REQUIREMENTS Resources

Revenues are classified by fund and by source. Sources are designated as Local, Intermediate, State, Federal or Other. Examples of each include the following:

Local Sources (1000) – Property taxes, interest earnings

Intermediate Sources (2000) – County School Fund, reimbursements from Lane ESD

State Sources (3000) – State School Fund grant proceeds, Common School Fund payments

Federal Sources (4000) – Federal Forest Fees, grants

Other (5000) – Interfund transfers, beginning fund balance

Requirements

Expenditures are classified by fund, function and object. **Functions** describe the activity for which a service or material object is acquired. The seven major functions are:

Instruction (1000) – Activities dealing directly with teaching students

Support Services (2000) – Services to provide administrative, technical, personal and logistical support to facilitate and enhance instruction

Enterprise and Community Services (3000) – Activities concerned with operations that are financed in a manner similar to private businesses or for which costs are recovered primarily through user charges and community programs

Facilities Acquisition and Construction (4000) – Activities concerned with the acquisition of land and buildings; major remodeling and construction of buildings and major additions to buildings; installation or extension of service systems and other builtin equipment; and major improvements to sites. Major capital expenditures eligible for general obligation bond financing are recorded here.

Other Uses (5000) – Activities including debt service and transfers between funds

Contingencies (6000) – To budget for expenditures which cannot be foreseen and planned in the budget process

Unappropriated Ending Fund Balance (7000) – An estimate of funds needed to maintain operations of the district from July 1 of the ensuing fiscal year and the time when sufficient new revenues become available to meet cash flow needs of the fund. No expenditure can be made from the UEFB in the year in which it is budgeted.

Objects represent the service or commodity obtained as the result of a specific expenditure. Seven object categories are used for this purpose:

Salaries (100) Associated Payroll Costs (200) Purchased Services (300) Supplies and Materials (400) Capital Outlay (500) Other Objects (600) (i.e., debt service, dues and fees, insurance) Transfers (700) Reserves (800)

DISTRICT POLICY – SECTION D: FISCAL MANAGEMENT

DB. District Budget

The district budget will serve as the financial plan of operation for the district and will include estimates of expenditures for a given period and purpose and the proposed means of financing the estimated expenditures.

The amount of the budget will be based upon the financial requirements of the educational program, insofar as the district's financial resources permit and in keeping with statutory provisions.

The district budget will be prepared in full compliance with Local Budget Law. The superintendent will be designated as budget officer and will prepare the budget document.

DBC. Budget Calendar

The Board will annually, in the fall of each year, adopt a budget calendar which identifies dates and deadlines required for the legal presentation and adoption of the budget.

The superintendent will prepare and recommend a proposed calendar for Board approval. The calendar will identify dates and activities to include those needed to comply with state law.

DBE. Budget Preparation

The superintendent has the overall responsibility for budget preparation and will develop such procedures necessary to ensure that the proposed budget reflects all areas of district operation.

The superintendent and administrative staff will establish budget priorities for the district and will make appropriate recommendations related to those priorities to the Board and budget committee.

The superintendent will deliver the budget message and actual budget document to the budget committee when the message and budget have been completed and are ready for presentation.

A copy of the budget document will be made available at the district office for local district patrons to review. In addition, specific pages of the budget document or the budget document as a whole will be available for purchase.

DBG. Budget Hearing

After the budget document has been approved by the budget committee, a public hearing will be held regarding the recommended budget document. The date, time and place will be determined by the Board. At the hearing, any person may speak for or against items in the budget document.

DBH. Budget Adoption Procedures

After the public hearing on the budget and any modifications of the budget deemed necessary as a result of that hearing, the Board will approve the proper resolutions to adopt and appropriate the budget. The Board will further determine, make and declare the ad valorem property taxes to be certified to the assessor for the ensuing year; and itemize and categorize the ad valorem property taxes.

The superintendent will ensure all necessary documentation is submitted to the county assessor's office as required by the Local Budget Law.

DBJ. Budget Implementation

The budget, as adopted by the Board, becomes the financial plan of the district for the coming year.

The superintendent and staff are authorized to make expenditures and commitments in accordance with the policies of the Board and the approved budget.

The superintendent will make the Board aware of any substantial changes in expected revenues or unusual expenditures so the Board may adjust the budget, if necessary.

DBK Budget Transfer Authority

The adopted budget is a financial plan which may be subject to change as a result of circumstances or events occurring during the fiscal year. All appropriation transfers shall be made as follows:

Intrafund Transfers

Transfers between the levels of appropriation (i.e., functions 1000 - instruction, 2000 - support services, 3000 - community services, etc.) must be made by official resolution of the Board stating the need for the transfer, the purpose and the amount.

The superintendent has the authority to approve transfers between programs (i.e., elementary, middle school, high school) and/or object codes (i.e., 100 - salaries, 200 - benefits, 300 - purchase services, 400 - supplies, etc.) within the same level of appropriation.

Interfund Transfers

Transfers from the general fund to any other fund are authorized when completed by official resolution of the Board stating the need, the purpose and the amount.

Appropriations transfers from any special revenue fund to the general fund or any other special revenue fund are prohibited

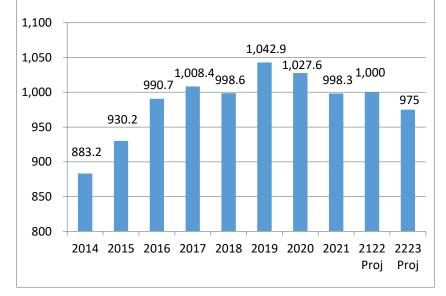
STUDENT ENROLLMENT / ADM HISTORY AND PROJECTION								
Enrollment	2018-19 (Actual)	2019-20 (Actual)	2020-21 (Actual)	2021-22 (Projected)	2022-23 (Projected)			
Elementary (K-5)	440	446	426	438	427			
Middle/High (6-12)	603	582	572	562	548			
Total	1,043	1,028	998	1,000	975			
	(Actual)	(Actual)	(Actual)	(Projected)	(Projected)			
ADMr	1,042.92	1,027.60	998.3	1000	975			
ADMw	1,206.08	1,209.31	1,166.89	1,162.42	1,135.21			

Student enrollment, as resident average daily membership (ADMr), represents average annual enrollment. ADMr serves as the basis for the distribution of state resources to K-12 districts through the State School Fund formula.

State funding is distributed on the basis of ADMw, or weighted average daily membership. Weighting is added to the district's ADMr to recognize the additional cost of serving students in special education programs, poverty, foster care, English as a Second Language programs, and pregnant or parenting programs.

Additional student weighting is also assigned for districts with small high schools. The difference in ADMr and ADMw above reflects weighting added to the district's ADMr for state funding purposes.

ADMr History and Projection



GENERAL FUND STAFFING HISTORY AND BUDGET - Grades K-5

	Actual 2020-21	Budget 2021-22	Adopted 2022-23	Change from Budget 2021-22
Elementary Grades in FTE (1)	(Grades K-5)	(Grades K-5)	(Grades K-5)	
Licensed (Teaching) Staff				
Classroom Teachers	19.00	18.00	18.00	0.00
Music Specialist	1.00	1.00	1.00	0.00
PE Specialist	0.00	1.00	1.00	0.00
Resource Room/Special Ed. Teacher	1.00	2.00	2.00	0.00
Counselor	0.00	0.00	0.00	0.00
Total Licensed Staff	21.00	22.00	22.00	0.00
Classified (Non-Teaching)				
Educational Assistants	7.63	6.38	6.50	0.13 (2)
Administrative Support	1.88	2.00	2.00	0.00
Student Support (Library)	0.94	0.94	0.94	0.00
Custodians	2.00	2.00	2.00	0.00
Total Classified Staff	12.46	11.31	11.44	0.13
Administrators				
Principal	1.00	1.00	1.00	0.00
Total Staff FTE	34.46	34.31	34.44	0.13
October 1 Enrollment (not ADMw)	418	438	427	(11)

(1) FTE = Full-time equivalent staff. One FTE (1.0) is defined as a regular eight-hour position. A half-time position would be .5 STE.
 (2) Slight increase in EA FTE.

GENERAL FUND STAFFING HISTORY AND BUDGET - Grades 6-12

	Actual 2020-21	Budget 2021-22	Adopted 2022-23	Change from Budget 2021-22	
Middle / High School Grades in FTE (1)	(Grades 6-12)	(Grades 6-12)	(Grades 6-12)		
Licensed (Teaching) Staff					
Regular Education Teachers	25.29	24.12	25.29	1.17	(2)
Resource Room/Special Ed. Teachers	2.00	2.00	2.00	0.00	
Counselors	2.00	2.00	2.00	0.00	
Total Licensed Staff	29.29	28.12	29.29	1.17	
Classified (Non-Teaching)					
Educational Assistants	4.31	3.44	3.50	0.06	(3)
Administrative Support	2.88	2.88	3.00	0.13	(4)
Student Support (Library)	0.94	0.94	0.94	0.00	
Custodians	2.00	2.00	2.00	0.00	
Total Classified Staff	10.13	9.25	9.44	0.19	
Administrators					
Principal and Assistant Principal	2.50	2.50	2.50	0.00	
Total Staff FTE	41.92	39.87	41.23	1.36	
October 1 Enrollment (not ADMw)	568	562	548	(14)	

(1) FTE = Full-time equivalent staff. One FTE (1.0) is defined as a regular eight-hour position. A half-time position would be .5 FTE.
 (2) Added Technology Teacher position, slight increase in other teaching position. (3) Slight increase in EA FTE. (4) Slight increase in Secretarial FTE.

GENERAL FUND STAFFING HISTORY AND BUDGET - District-Wide

	Actual	Budget	Adopted	Change from
District Wide	2020-21	2021-22	2022-23	Budget 2021-22
Licensed Staff (Non-Teaching)				
Psychologist	1.00	1.00	1.00	0.00
SLP	1.00	1.00	1.00	0.00
TAG Facilitator	0.00	0.50	0.50	0.00
Total Licensed Staff	2.00	2.50	2.50	0.00
Classified (Non-Teaching)				
Computer Network Tech	0.88	0.00	0.00	0.00
Health Clerk	0.44	0.00	0.00	0.00
ROMP Coordinator	0.00	0.50	0.50	0.00
Maintenance/Grounds	2.60	3.04	2.44	(0.60) (2)
Total Classified Staff	3.91	3.54	2.94	(0.60)
Confidential				
Payroll, Accounts Payable, Administrative Assistants	3.91	2.88	2.88	(0.00)
Total Confidential Staff	3.91	2.88	2.88	(0.00)
Managerial				
Maintenance Lead	1.00	1.00	1.00	0.00
Technology Director	0.00	1.00	0.88	(0.13) (3)
Nurse	0.04	0.00	0.00	0.00
Total Managerial Staff	1.04	2.00	1.88	(0.13)
Administrative				
Special Education Director	0.50	0.50	0.50	0.00
Superintendent	1.00	1.00	1.00	0.00
Business Manager	1.00	1.00	1.00	0.00
Total Administrative	2.50	2.50	2.50	0.00
Total District Wide Staff FTE	13.36	13.42	12.69	(0.73)

(1) FTE = Full-time equivalent staff. One FTE (1.0) is defined as a regular eight-hour position. A half-time position would be .5 FTE.
 (2) Slight decrease in Custodial FTE. (3) Some Technology FTE covered under ESSER funding.

GENERAL FUND STAFFING HISTORY AND BUDGET - All Staff

	Actual	Budget	Adopted	Change from	
All Staff in FTE (1)	2020-21	2021-22	2022-23	Budget 2021-22	
Licensed (Teaching) Staff					
Classroom/Specialists/Regular Ed.	45.29	44.12	45.79	1.67	
Special Ed. Teachers/SLP/Psychologist	5.00	6.50	6.00	(0.50)	
Counselors	2.00	2.00	2.00	0.00	
Total Licensed Staff	52.29	52.62	53.79	1.17	
Classified and Confidential (Non-Teaching)					
Administrative Support	8.67	7.76	7.88	0.12	
Computer Network Tech	0.88	0.88	0.00	(0.88)	
Custodial/Maintenance/Grounds	6.60	7.04	6.44	(0.60)	
Educational Assistants	11.94	9.82	10.00	0.19	
Health Clerk	0.44	0.44	0.00	(0.44)	
ROMP Coordinator	0.00	0.50	0.50	0.00	
Student Support (Library)	1.88	1.88	1.88	0.00	
Total Classified and Confidential	30.38	28.30	26.69	(1.61)	
Managerial					
Maintenance Lead	1.00	1.00	1.00	0.00	
Technology Director	0.00	1.00	0.88	(0.13)	
Nurse	0.04	0.00	0.00	0.00	
Total Managerial	1.04	2.00	1.88	(0.13)	
Administrative					
Superintendent	1.00	1.00	1.00	0.00	
Principals and Assistant Principals	3.50	3.50	3.50	0.00	
Special Education Director	0.50	0.50	0.50	0.00	
Business Manager	1.00	1.00	1.00	0.00	
Total Administrative	6.00	6.00	6.00	0.00	
Total District Staff	89.73	87.61	88.36	0.75	
Total Student Enrollment	986	1000	975	(25)	

See footnotes above for school based staffing changes.

2022-23 TAX LEVY COMPUTATION

	2021-22	Budget	2022-23 Budget		
	General Fund (Inside M. 5 Limits)	Debt Service Fund (Outside M. 5)	General Fund (Inside M. 5 Limits)	Debt Service Fund (Outside M. 5)	
Total Requirements	\$13,065,354	1,552,956	\$12,664,884	1,603,056	
Total Resources	9,860,721	88,903	9,274,734	34,897	
Property Tax Required to Balance	\$3,204,633	1,464,053	\$3,390,150	1,568,159	
Loss Due to Compression (Constitutional Limit)	20,748		20,771		
Uncollected Tax	168,665	93,450	152,326	70,461	
Estimated Tax Imposed	\$3,394,046	\$1,557,503	\$3,563,247	\$1,638,620	
	2021-22	2 Actual	2022-23 E	stimated	
Tax Rate	\$4.6414	\$2.1299	\$4.6414	\$2.1344	
Assessed Value		\$731,254,683		\$767,709,525	

Financial Summaries

2022-23 ALL FUNDS SUMMARY

Resources

							Beginning Fund	
Fund	Local	Intermediate	State	Federal	Bonds	Transfers	Balance	Total
General (100)	\$3,587,750	\$105,000	\$7,702,361	\$0	\$0	\$1,000	\$4,524,564	\$15,920,675
Special Revenue (200-299)	660,640	33,000	2,752,285	1,413,650	0	760,000	2,063,260	7,682,835
Debt Service (300)	1,587,159	0	0	0	0	0	15,897	1,603,056
Total	\$5,835,549	\$138,000	\$10,454,646	\$1,413,650	\$0	\$761,000	\$6,603,721	\$25,206,566

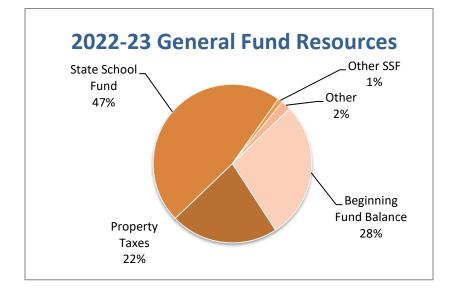
Requirements

			Enterprise and	Facilities				
			Community	Acquisition and	Transfers /		Ending Fund	
Fund	Instruction	Support Services	Services	Construction	Debt Service	Contingency	Balance	Total
General (100)	\$6,993,942	\$4,705,593	\$0	\$0	\$759,000	\$233,991	\$3,228,149	\$15,920,675
Special Revenue (200-299)	3,281,943	2,884,640	597,252	919,000	0	0	0	7,682,835
Debt Service (300)	0	0	0	0	1,483,056	0	120,000	1,603,056
Total	\$10,275,885	\$7,590,233	\$597,252	\$919,000	\$2,242,056	\$233,991	\$3,348,149	\$25,206,566

2022-23 GENERAL FUND RESOURCES

The 2022-23 General Fund budget includes total resources of \$15,920,675. This is \$771,285 (5.1%) higher than the budget adopted for 2021-22.

This proposed General Fund budget is based on the \$9.299 billion State School Fund for the biennium.



State School Fund - \$7,601,755

State aid to K-12 schools is appropriated by the Oregon Legislature and provided through the State School Fund (SSF) which consists of State General Fund and Lottery Fund revenues. Aid is distributed to school districts using a formula designed to provide equal funding for all school districts. Funds are allocated on a per student (average daily membership) basis with additional weight provided for factors such as special education, poverty, foster care and remote small schools. The SSF grant consists of a general purpose grant, transportation grant, small high school grant, high cost disability grant and facility grant, less local revenues. Local revenues are defined as local property taxes designated for school operations (excluding taxes to pay general obligation bonds), and funds provided from the Common School Fund, County School Fund, and other funds received in lieu of taxes.

A district's general purpose grant is determined by multiplying a district's total weighted average daily membership (ADMw) by a statewide target amount. This amount is adjusted by \$25 per year that a district's average teacher experience exceeds state average teacher experience. A funding ratio representing available state resources is applied to determine the grant amount.

The general purpose grant is added to a transportation grant (70% state reimbursement of eligible transportation expenditures) to determine a district's total formula revenue.

State funding is set on a biennial basis in the State budget adopted by the Legislature. Appropriations are based on projected corporate and personal income taxes as well as local property taxes. Every other year, school districts must develop their proposed budgets before the conclusion of the legislative process.

The 2022-23 General Fund budget includes a State School Fund grant of \$7,496,755, a \$60,000 Small High School Grant, and a \$45,000 High Cost Disability Grant. Grant amounts are based on estimates provided by the Oregon Department of Education in February 2022.

Local Property Taxes - \$3,423,650

School districts have permanent authority to levy property taxes for general operations up to a maximum rate. The permanent tax rate

for Pleasant Hill School District is \$4.6414 per \$1,000 of assessed property value. Increases in assessed value are limited to 3% per year, with exceptions such as for the value of new construction.

General Fund revenues budgeted for 2022-23 include \$3,390,150 in current year taxes and \$33,500 in taxes that were levied in prior years and penalties and interest on delinquent taxes. The budget assumes that 95% of current year's taxes will be collected, based on current trends. Local property taxes are included in the State School Fund formula.

Other SSF Revenue - \$125,606

Income from the Common School Fund and the County School Fund is also included in the State School Fund formula.

Common School Fund - \$100,606

The State of Oregon holds income from lands granted by the federal government in trust for the benefit of public schools. Investment earnings from the management of these lands are distributed annually to school districts based on the value of the fund. Amounts are allocated to districts on a per student basis. Budgeted revenues are based on estimates provided by the Oregon Department of Education.

County School Fund - \$25,000

A portion of revenues received by counties from the sale of timber cut on federal forest land and other sources are shared with local school districts. Funds are distributed to schools on a per student basis. Funds included in the 2022-23 General Fund budget are estimated based on prior year receipts.

Other Revenue - \$245,100

Additional revenues include earnings on investments, transportation fees, rental income and other miscellaneous sources. These revenues are not included in the State School Fund Formula.

Beginning Fund Balance - \$4,524,564

Other resources include unexpended amounts and the unappropriated ending fund balance carried over from the prior year. These funds are excluded from the SSF formula.

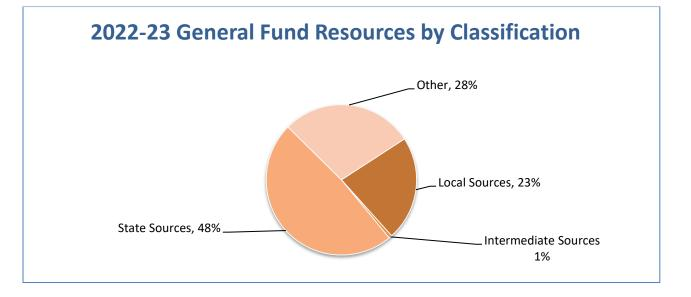
2022-23 GENERAL FUND RESOURCES

By Revenue Source

	2019-20	2020-21	2021-22	2022-23
	Actual	Actual	Budget	Adopted
State School Fund				
Current Year's Taxes	\$3,013,040	\$3,154,188	\$3,204,633	\$3,390,150
Prior Year's Taxes	46,976	61,533	43,800	33,500
Common School Fund	110,780	117,343	115,000	100,606
County School Fund	78,484	71,612	25,000	25,000
State School Fund	7,296,590	7,752,234	6,770,503	7,496,755
Small High School Grant	64,499	63,316	63,300	60,000
High Cost Disability Grant	28,195	64,999	50,000	45,000
Total State School Fund	\$10,638,564	\$11,285,225	\$10,272,236	\$11,151,011
Other Revenue	310,630	264,147	234,600	244,100
Interfund Transfers	0	0	1,000	1,000
Total Revenue	\$10,949,194	\$11,549,372	\$10,507,836	\$11,396,111
Beginning Fund Balance	\$3,159,401	\$3,934,980	\$4,641,554	\$4,524,564
Total Budgeted Resources	\$14,108,595	\$15,484,352	\$15,149,390	\$15,920,675

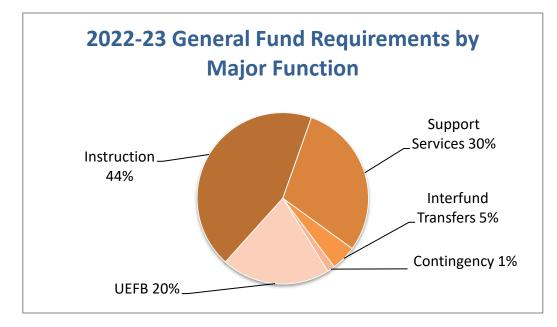
2022-23 GENERAL FUND RESOURCES

By Classification									
		2019-20 Actual	2020-21 Actual	2021-22 Budget	2022-23 Adopted				
1000	Local Sources	\$3,279,929	\$3,314,425	\$3,393,033	\$3,587,750				
2000	Intermediate Sources	165,148	236,955	115,000	105,000				
3000	State Sources	7,500,064	7,997,892	6,998,803	7,702,361				
4000	Federal Sources	0	0	0	0				
5000	Other	3,163,454	3,935,081	4,642,554	4,525,564				
		\$14,108,595	\$15,484,352	\$15,149,390	\$15,920,675				



2022-23 GENERAL FUND REQUIREMENTS BY MAJOR FUNCTION

	2019-20 Actual	2020-21 Actual	2021-22 Budget	2022-23 Adopted
-			0	
Instruction	\$5,898,870	\$5,848,937	\$6,535,418	\$6,993,942
Support Services	3,874,744	3,708,357	4,813,950	4,705,593
Enterprise and Community Services	0	0	0	0
Facilities Acquisition and Construction	0	0	0	0
Interfund Transfers	400,000	499,000	1,489,000	759,000
Contingency	0	0	226,987	233,991
Unappropriated Ending Fund Balance	0	0	2,084,035	3,228,149
Total Requirements	\$10,173,614	\$10,056,294	\$15,149,390	\$15,920,675



2022-23 ALL FUNDS REQUIREMENTS BY FUNCTION

Comparisons between 2021-22 and 2022-23

GENERAL FUND			
Function	2021-22 Budget	2022-23 Adopted	Difference
1111 - Primary, K-5	\$ 2,309,277	\$ 2,639,570	\$ 330,293
1113 - Co-curricular Contracts	1,079	1,101	22
1121 - Middle/Junior High Programs	921,155	1,013,209	92,054
1122 - Middle School Extra-curricular	7,574	7,775	201
1131 - High School Programs	1,735,375	1,759,589	24,214
1132 - HS Extra-curricular	346,400	372,677	26,277
1210 - Prgs for the Talented & Gifted	71,971	74,692	2,721
1220 - Restrict Prog for Students w/Disabilities	25,000	30,000	5,000
1229 - PFMLI	8,082	8,082	-
1250 - Less Restrict Prg for Stu w/ Disabilities	668,505	726,247	57,742
1260 - Early Intervention	5,000	5,000	-
1281 - Public Alternative Programs	10,000	10,000	-
1282 - Private Alternative Programs	425,000	345,000	(80,000)
1289 - Other Alternative Programs	1,000	1,000	-
2122 - Counseling Services	241,772	247,644	5,872
2126 - Placement Services	-	-	-
2129 - Other Guidance Services	29,372	30,189	817
2130 - Health Services	14,315	14,350	35
2140 - Psychological Services	101,577	100,428	(1,149)
2150 - Speech Pathology & Audiology Srvs	84,767	90,501	5,734
2190 - Service Direction, Student Sup Srvs	70,893	93,050	22,157
2210 - Improvement of Instruction Srv	57,893	17,952	(39,941)
2219 - Other Improvement of Instr Srvs	5,101	14,444	9,343
2222 - Library/Media Center	104,455	118,922	14,467
2230 - Assessment and Testing	2,000	2,000	-

2022-23 ALL FUNDS REQUIREMENTS BY FUNCTION ((Cont'd)
--	----------

GENERAL FUND			
Function	2021-22 Budget	2022-23 Adopted	Difference
2240 - Instructional Staff Development	\$ 72,189	\$ 73,855	\$ 1,666
2310 - Board of Education Services	66,700	76,600	9,900
2321 - Office of the Superintendent Services	323,373	330,789	7,416
2410 - Office of the Principal Services	784,074	847,872	63,798
2490 - Other Support Srvs -School Admin	<mark>6,500</mark>	7,000	500
2520 - Fiscal Services	347,900	382,725	34,825
2528 - Risk Management Services	28,000	31,360	3,360
2542 - Care -Upkeep of Buildings Srvs	645,524	635,405	(10,119)
2543 - Care - Upkeep of Grounds Srvs	77,463	85,122	7,659
2544 - Maintenance	416,196	455,971	39,775
2545 - District Vehicles	23,925	25,280	1,355
2546 - Security Services	16,250	21,700	5,450
2552 - Vehicle Operation Services	529,100	404,600	(124,500)
2554 - Non Reimburse Transportation	54,500	54,500	-
2558 - Special Education Trans.	405,575	200,000	(205,575)
2559 - Other Student Transportation	19,000	19,000	-
2579 - Other Internal Services	4,000	4,000	-
2630 - Information Services	1,700	1,700	-
2640 - Staff Services	7,391	8,891	1,500
2660 - Technology Services	219,939	250,732	30,793
2700 - Supplemental Retirement Prgm	52,506	59,011	6,505
5200 - Transfers of Funds	1,489,000	759,000	(730,000)
6110 - Operating Contingency	226,987	233,991	7,004
7000 - Unappropriated Ending Fund Bal	2,084,035	3,228,149	1,144,114
General Fund Totals	\$ 15,149,390	\$ 15,920,675	\$ 771,285

Other Funds						
Fund	2021-22 Budget		2022-23 Adopted		Difference	
200 - Special Revenue Funds	\$	2,699,721	\$	3,207,948		508,227
201 - Student Investment Account		<mark>676,895</mark>		850,000		173,105
244 - Preschool Program Fund		68,820		72,940		4,120
270 - Student Activity Fund		550,400		461,400		(89,000)
271 - Insurance/Benefit Reserve		302,572		425,000		122,428
282 - K-12 Enrichment Reserve (Beyond H.S. Connections)		15,191		18,500		3,309
283 - Equipment Repair and Repl. Reserve		124,624		175,000		50,376
284 - Maintenance Reserve		503,586		510,000		6,414
286 - Technology Reserve		306,875		415,000		108,125
287 - Instructional Materials Reserve		499,516		635,000		135,484
289 - Field Repair and Replacement Reserve		232,276		329,000		96,724
299 - Nutrition Services Fund		474,189		583,047		108,858
300 - Debt Service Fund		1,552,956		1,603,056		50,100
Total Other Funds	\$	8,007,621	\$	9,285,891	\$	1,278,270
Total All Funds	\$	23,157,011	\$	25,206,566	\$	2,049,555

2022-23 GENERAL FUND REQUIREMENTS BY FUNCTION

Instruction

GENERAL FUND					
Function	Actual 2019-20	Actual 2020-21	Budget 2021-22	Adopted 2022-23	
1111 - Primary, K-6	\$ 2,033,391	\$ 2,128,994	\$ 2,309,277	\$ 2,639,570	
1113 - Co-Curricular	1,047	60	1,079	1,101	
1121 - Middle/Junior High Programs	1,107,476	873,594	921,155	1,013,209	
1122 - Middle Schoo Extra-curricular	13,280	7,562	7,574	7,775	
1131 - High School Programs	1,503,012	1,550,053	1,735,375	1,759,589	
1132 - HS Extra-curricular	278,811	281,376	346,400	372,677	
1210 - Prgs for the Talented & Gifted	2,577	1,881	71,971	74,692	
1220 - Restrict Prog for Students w/Disabilities	20,501	9,755	25,000	30,000	
1229 - Paid Family and Medical Leave Insurance Program	-	-	8,082	8,082	
1250 - Less Restrict Prg for Stu w/ Disabilities	621,316	754,955	668,505	726,247	
1260 - Early Intervention	6,160	1,350	5,000	5,000	
1281 - Public Alternative Programs	7,395	8,621	10,000	10,000	
1282 - Private Alternative Programs	303,904	188,786	425,000	345,000	
1289 - Other Alternative Programs	-	-	1,000	1,000	
1400 - Extended School Year, Admin		3,004			
1410 - Extended School Year, Elementary		16,814			
1420 - Extended School Year, Middle School		2,800			
1430 - Extended School Year, High School	-	19,333	1,000		
Total Instruction	\$ 5,898,870	\$ 5,848,937	\$ 6,536,418	\$ 6,993,942	

2022-23 GENERAL FUND REQUIREMENTS BY FUNCTION (Cont'd)

Support Services

Function	Actual 2019-20	Actual 2020-21	Budget 2021-22	Adopted 2022-23
2110 - Truancy Services	\$ -	\$ -	\$ -	\$ -
2112 - Student Services	270	-	-	-
2113 - Translation Services	56	-	-	-
2122 - Counseling Services	273,042	241,244	241,772	247,644
2126 - Placement Services	12,218	-	-	-
2129 - Other Guidance Services	24,030	8,656	29,372	30,189
2130 - Health Services	28,929	23,088	14,315	14,350
2140 - School PsychologistHealth Services	93,668	98,781	101,577	100,428
2150 - Speech Pathology & Audiology Srvs	82,056	64,267	84,767	90,501
2190 - Service Direction, Student Sup Srvs	84,705	122,630	70,893	93,050
2210 - Improvement of Instruction Srv	59,513	54,492	57,893	17,952
2219 - Other Improvement of Instr Srvs	6,932	2,196	5,101	14,444
2222 - Library/Media Center	94,033	96,351	104,455	118,922
2230 - Assessment and Testing	380	-	2,000	2,000
2232 - Dyslexia Assessment	(1,014)	-	-	-
2240 - Instructional Staff Development	52,299	49,723	72,189	73,855
2310 - Board of Education Services	45,016	38,696	66,700	76,600
2321 - Office of the Superintendent Services	278,440	284,776	323,373	330,789
2410 - Office of the Principal Services	738,257	777,132	784,074	847,872
2490 - Other Support Srvs -School Admin	3,176	3,326	6,500	7,000
2520 - Fiscal Services	291,130	319,719	347,900	382,725
2524 - Payroll Services	-	293	-	-
2528 - Risk Management Services	21,357	24,951	28,000	31,360
2542 - Care -Upkeep of Buildings Srvs	520,341	429,579	645,524	635,405
2543 - Care - Upkeep of Grounds Srvs	59,658	66,454	77,463	85,122
2544 - Maintenance	307,801	371,597	416,196	455,971
2545 - District Vehicles	7,484	11,138	23,925	25,280
2546 - Security Services	11,051	55,604	16,250	21,700

2022-23 GENERAL FUND REQUIREMENTS BY FUNCTION (Cont'd)

Support Services (Cont'd)

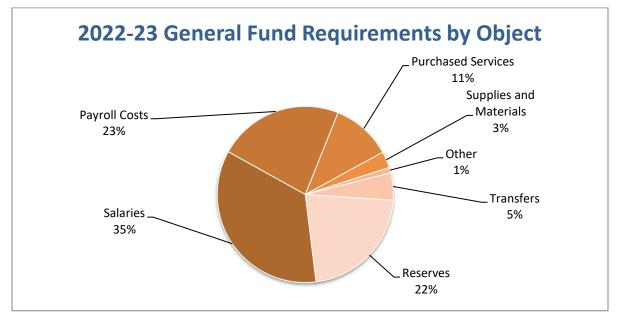
Function	Actual 2019-20	Actual 2020-21	Budget 2021-22	Adopted 2022-23
2552 - Vehicle Operation Services	\$ 342,031	\$ 233,616	\$ 529,100	\$ 404,600
2553 - Reimburse Transportation	273	-	-	-
2554 - Non Reimburse Transportation	21,674	17,756	54,500	54,500
2558 - Special Education Trans.	170,704	47,265	405,575	200,000
2559 - Other Student Transportation	3,250	-	19,000	19,000
2579 - Other Internal Services	-	-	4,000	4,000
2630 - Information Services	302	-	1,700	1,700
2640 - Staff Services	3,561	2,471	7,391	8,891
2660 - Technology Services	179,310	213,153	219,939	250,732
2700 - Supplemental Retirement Prgm	58,814	49,401	52,506	59,011
Total Support Services	\$ 3,874,744	\$ 3,708,357	\$ 4,813,950	\$ 4,705,593

Other Functions

Function	A	Actual 2019-20	A	ctual 2020-21	Bu	ıdget 2021-22	Add	opted 2022-23
5200 - Transfers of Funds	\$	400,000	\$	499,000	\$	1,489,000	\$	759,000
6110 - Operating Contingency		-		-		226,987		233,991
7000 - Unappropriated Ending Fund Bal		-		-		2,084,035		3,228,149
Total Other Functions	\$	400,000	\$	499,000	\$	3,800,022	\$	4,221,140
Total General Fund	\$	10,173,614	\$	10,056,294	\$	15,150,390	\$	15,920,675

2022-23 GENERAL FUND REQUIREMENTS BY OBJECT

	2019-20	2020-21	2021-22	2022-23
_	Actual	Actual	Budget	Adopted
Salaries	\$4,980,202	\$4,879,825	\$5,217,892	\$5,654,858
Payroll Costs	3,141,576	3,092,907	3,504,805	3,712,915
Purchased Services	1,239,781	948,303	2,041,934	1,699,251
Supplies and Materials	306,081	522,820	435,287	458,121
Capital Outlay	3,032	0	3,000	3,000
Other	102,942	113,439	146,450	171,390
Transfers	400,000	499,000	1,489,000	759,000
Reserves	0	0	2,311,022	3,462,140
Total Requirements	\$10,173,614	\$10,056,294	\$15,149,390	\$15,920,675



2022-23 GENERAL FUND TRANSFERS

Impact on Reserves and Nutrition Services Fund

From General Fund to	Projected BFB	Transfer In	Other Revenue	Total Resources
271 - Insurance/Benefit Reserve	\$289,358	\$150,000	\$0	\$439,358
282 - K-12 Enrichment Reserve	13,774	5,000	0	18,774
283 - Equipment Repair/Repl. Reserve	94,948	80,000	0	174,948
284 - Maintenance Reserve	380,990	150,000	0	530,990
286 - Technology Reserve	292,411	125,000	0	417,411
287 - Instructional Materials Reserve	487,867	150,000	0	637,867
289 - Field Repair and Replacement Reserve	229,495	100,000	0	329,495
299 - Nutrition Services Fund Reserve	40,547	0	542,500	583,047
	\$1,829,390	\$760,000	\$542,500	\$3,131,890
From Nutrition Services Fund to General Fund		\$1,000		
100 - General Fund	\$4,641,554	\$1,000	\$10,506,836	\$15,149,390

2021-22

From General Fund to	Projected BFB	Transfer In	Other Revenue	Total Resources
271 - Insurance/Benefit Reserve	\$82,572	\$220,000	\$0	\$302,572
282 - K-12 Enrichment Reserve	10,191	5,000	0	15,191
283 - Equipment Repair/Repl. Reserve	24,624	100,000	0	124,624
284 - Maintenance Reserve	183,586	320,000	0	503,586
286 - Technology Reserve	15,000	285,000	0	300,000
287 - Instructional Materials Reserve	39,516	460,000	0	499,516
289 - Field Repair and Replacement Reserve	132,276	100,000	0	232,276
299 - Nutrition Services Fund Reserve	40,689	0	433,500	474,189
	\$528,454	\$1,490,000	\$433,500	\$2,451,954
From Nutrition Services Fund to General Fund		\$1,000		
100 - General Fund	\$3,286,877	\$1,000	\$11,546,369	\$14,834,246

2022-23 DEBT SERVICE FUND (Fund 300)

Resources	2019-20 Actual	2020-21 Actual	2021-22 Budget	2022-23 Adopted
Current Year's Taxes	\$1,176,869	\$1,348,440	\$1,464,053	\$1,568,159
Prior Year's Taxes	15,551	18,428	12,000	11,000
Penalities and Interest on Taxes	4,379	5,138	3,500	3,500
Interest Earnings on Investments	9,571	2,430	8,000	4,500
Beginning Fund Balance	248,622	95,293	65,403	15,897
	\$1,454,992	\$1,469,728	\$1,552,956	\$1,603,056
	2019-20	2020-21	2021-22	2022-23
Baguiramente	Actual	Actual		
Requirements	Actual	Actual	Budget	Adopted
Redemption of Principal	\$1,105,000	\$1,180,000	\$1,245,000	\$1,310,000
Regular Interest	254,698	221,552	197,956	173,056
Unappropriated Ending Fund Balance	0	0	110,000	120,000
 Total Requirements	\$1,359,698	\$1,401,552	\$1,552,956	\$1,603,056

This page left intentionally blank



LANE COUNTY SD #1 PLEASANT HILL SCHOOL DISTRICT PLEASANT HILL, OR 97455

	Actual 1920	Actual 2021	Budget 2122	FTE 2122	Proposed 2223	Proposed FTE 2223	Approved 2223	Adopted 2223 Ad	opted FTE 2223
Fund 100 General Fund									
1111 Current Year's Taxes	3,013,039.76	3,154,188.12	3,204,633.00	0.00	3,390,150.00	0.00	3,390,150.00	3,390,150.00	0.00
1112 Prior Year's Taxes	35,757.55	48,393.76	33,000.00	0.00	21,000.00	0.00	21,000.00	21,000.00	0.00
1114 Payments in Lieu of Property Taxes	0.00	0.00	1,800.00	0.00	6,000.00	0.00	6,000.00	6,000.00	0.00
1190 Penalties and Interest on Taxes	11,218.66	13,139.46	9,000.00	0.00	6,500.00	0.00	6,500.00	6,500.00	0.00
1411 Transportation Fees From Individuals	4,585.91	2,083.35	9,500.00	0.00	8,000.00	0.00	8,000.00	8,000.00	0.00
1510 Interest on Investments	134,989.10	55,881.86	60,000.00	0.00	40,000.00	0.00	40,000.00	40,000.00	0.00
1511 Tax Investment Interest	0.00	7.46	500.00	0.00	500.00	0.00	500.00	500.00	0.00
1790 Other Curricular Activities	44,658.72	9,700.00	50,000.00	0.00	55,000.00	0.00	55,000.00	55,000.00	0.00
1910 Rentals	3,502.50	945.00	4,000.00	0.00	5,000.00	0.00	5,000.00	5,000.00	0.00
1960 Recovery of Prior Years' Expenditure	0.00	75.00	0.00	0.00	0.00	0.00	0.00	0.00	0.00
1990 Miscellaneous	29,947.62	29,229.52	20,000.00	0.00	55,000.00	0.00	55,000.00	55,000.00	0.00
1994 Fingerprint Revenue	649.00	649.00	600.00	0.00	600.00	0.00	600.00	600.00	0.00
1995 Sub Reimbursement	1,580.57	132.06	0.00	0.00	0.00	0.00	0.00	0.00	0.00
2101 County School Funds	78,484.12	71,611.53	25,000.00	0.00	25,000.00	0.00	25,000.00	25,000.00	0.00
2199 Other Intermediate Sources	0.00	7,548.38	0.00	0.00	0.00	0.00	0.00	0.00	0.00
2200 Restricted Revenue	86,664.06	157,794.98	90,000.00	0.00	80,000.00	0.00	80,000.00	80,000.00	0.00
3101 State School Fund - General Support	7,377,952.60	7,877,182.31	7,274,431.00	0.00	7,496,755.00	0.00	7,496,755.00	7,496,755.00	0.00
3103 Common School Fund	110,779.78	117,342.78	115,000.00	0.00	100,606.00	0.00	100,606.00	100,606.00	0.00
3115 SSF Prior Year Adjustment	(81,362.57)	(124,948.57)	(503,928.00)	0.00	0.00	0.00	0.00	0.00	0.00
3199 Other Unrestricted Grants-In-Aid	64,498.99	63,315.85	63,300.00	0.00	60,000.00	0.00	60,000.00	60,000.00	0.00
3299 Other Restricted Grants-In-Aid	28,195.01	64,999.27	50,000.00	0.00	45,000.00	0.00	45,000.00	45,000.00	0.00
5200 Interfund Transfers	0.00	0.00	1,000.00	0.00	1,000.00	0.00	1,000.00	1,000.00	0.00
5300 Sale of or Compensation for Loss of Fixe	4,053.00	100.00	0.00	0.00	0.00	0.00	0.00	0.00	0.00
5400 Resources - Beginning Fund Balance	3,159,400.64	3,934,980.70	4,641,554.00	0.00	4,524,564.00	0.00	4,524,564.00	4,524,564.00	0.00
Total Fund 100 General Fund	14,108,595.02	15,484,351.82	15,149,390.00	0.00	15,920,675.00	0.00	15,920,675.00	15,920,675.00	0.00

	Actual 1920	Actual 2021	Budget 2122	FTE 2122	Proposed 2223	Proposed FTE 2223	Approved 2223	Adopted 2223 Ado	opted FTE 2223
Grand Totals:	14,108,595.02	15,484,351.82	15,149,390.00	0.00	15,920,675.00	0.00	15,920,675.00	15,920,675.00	0.00

LANE COUNTY SD #1 PLEASANT HILL SCHOOL DISTRICT PLEASANT HILL, OR 97455

	Actual 1920	Actual 2021	Budget 2122	FTE 2122	Proposed 2223	Proposed FTE 2223	Approved 2223	Adopted 2223	Adopted FTE 2223
Fund 100 General Fund									
Function 1111 Primary, K-6									
111 Licensed Salaries	1,103,246.34	1,147,392.84	1,194,301.00	20.00	1,344,241.00	20.00	1,344,241.00	1,344,241.00	20.00
112 Classified Salaries	78,837.26	92,917.52	91,844.00	4.00	170,399.00	4.88	170,399.00	170,399.00	4.88
121 Substitutes - Licensed	10,555.00	12,687.12	40,000.00	0.00	40,000.00	0.00	40,000.00	40,000.00	0.00
122 Substitutes - Classified	5,119.83	1,322.55	5,000.00	0.00	5,000.00	0.00	5,000.00	5,000.00	0.00
140 Classified Opt out Payment	2,966.40	3,000.00	0.00	0.00	0.00	0.00	0.00	0.00	0.00
142 Licensed Opt Out Payment	23,580.00	28,728.00	0.00	0.00	0.00	0.00	0.00	0.00	0.00
211 Employer Contribution Tier I & Tier II	24,283.83	19,887.03	23,950.00	0.00	40,542.00	0.00	40,542.00	40,542.00	0.00
212 Employee Contribution Pick-Up	68,910.61	74,558.87	88,816.00	0.00	110,621.00	0.00	110,621.00	110,621.00	0.00
216 OPSRP Tier III	287,441.69	309,604.73	302,348.00	0.00	313,814.00	0.00	313,814.00	313,814.00	0.00
220 Social Security Administration	92,277.63	97,509.64	101,221.00	0.00	121,221.00	0.00	121,221.00	121,221.00	0.00
231 Workers' Compensation	7,271.99	4,461.73	8,857.00	0.00	13,059.00	0.00	13,059.00	13,059.00	0.00
241 Classified Medical	48,382.56	62,666.28	65,000.00	0.00	74,706.00	0.00	74,706.00	74,706.00	0.00
244 Licensed Medical	240,005.15	236,129.88	324,240.00	0.00	345,492.00	0.00	345,492.00	345,492.00	0.00
322 Repairs and Maintenance Services	2,495.34	3,011.82	5,280.00	0.00	5,280.00	0.00	5,280.00	5,280.00	0.00
324 Rentals	7,674.84	7,152.00	7,152.00	0.00	7,152.00	0.00	7,152.00	7,152.00	0.00
410 Consumable Supplies and Materials	7,608.13	5,969.94	27,350.00	0.00	26,300.00	0.00	26,300.00	26,300.00	0.00
415 Common Supplies	22,333.81	21,994.43	23,918.00	0.00	21,743.00	0.00	21,743.00	21,743.00	0.00
417 Supply Contingency	400.98	0.00	0.00	0.00	0.00	0.00	0.00	0.00	0.00
Function 1113 Elementary Extra-curricular									
134 Co-curricular Contracts	738.00	43.16	785.00	0.00	800.00	0.00	800.00	800.00	0.00
211 Employer Contribution Tier I & Tier II	77.87	0.00	0.00	0.00	0.00	0.00	0.00	0.00	0.00
212 Employee Contribution Pick-Up	44.28	2.58	47.00	0.00	48.00	0.00	48.00	48.00	0.00
216 OPSRP Tier III	128.88	11.22	182.00	0.00	185.00	0.00	185.00	185.00	0.00
220 Social Security Administration	53.79	3.12	60.00	0.00	62.00	0.00	62.00	62.00	0.00
231 Workers' Compensation	4.41	0.14	5.00	0.00	6.00	0.00	6.00	6.00	0.00
Function 1121 Middle/Junier High Drograms									
Function 1121 Middle/Junior High Programs 111 Licensed Salaries	642 028 24	E14 E76 10	E20 2E2 00	0.00	E96 414 00	0.02	E96 414 00	E96 414 00	0.02
	643,028.24	514,576.19	530,252.00	8.38	586,414.00	9.92	586,414.00	586,414.00	9.92
	16,053.74	10,036.08	25,000.00	0.00	25,000.00	0.00	25,000.00	25,000.00	0.00 0.00
142 Licensed Opt Out Payment	4,716.00	4,788.00	0.00	0.00	0.00	0.00	0.00	0.00	0.00

	Actual 1920	Actual 2021	Budget 2122	FTE 2122	Proposed 2223	Proposed FTE 2223	Approved 2223	Adopted 2223	Adopted FTE 2223
Fund 100 General Fund									
Function 1121 Middle/Junior High Progra	ams								
211 Employer Contribution Tier I & Tier II		74,791.14	63,444.00	0.00	34,132.00	0.00	34,132.00	34,132.00	0.00
212 Employee Contribution Pick-Up	38,048.91	29,975.47	33,551.00	0.00	36,832.00	0.00	36,832.00	36,832.00	0.00
216 OPSRP Tier III	83,936.62	74,259.59	73,524.00	0.00	111,467.00	0.00	111,467.00	111,467.00	0.00
220 Social Security Administration	49,325.55	39,494.28	50,090.00	0.00	46,773.00	0.00	46,773.00	46,773.00	0.00
231 Workers' Compensation	3,922.80	1,805.88	3,960.00	0.00	3,878.00	0.00	3,878.00	3,878.00	0.00
244 Licensed Medical	157,813.77	119,485.09	135,734.00	0.00	163,113.00	0.00	163,113.00	163,113.00	0.00
322 Repairs and Maintenance Services	1,190.63	0.00	0.00	0.00	0.00	0.00	0.00	0.00	0.00
324 Rentals	3,002.78	0.00	0.00	0.00	0.00	0.00	0.00	0.00	0.00
410 Consumable Supplies and Materials	2,313.38	3,182.96	4,100.00	0.00	4,100.00	0.00	4,100.00	4,100.00	0.00
415 Common Supplies	1,244.97	1,198.92	1,500.00	0.00	1,500.00	0.00	1,500.00	1,500.00	0.00
470 Computer Software	57.08	0.00	0.00	0.00	0.00	0.00	0.00	0.00	0.00
Function 1122 Middle Schoo Extra-currid	cular								
134 Co-curricular Contracts	5,657.00	1,131.00	1,154.00	0.00	1,212.00	0.00	1,212.00	1,212.00	0.00
138 Athletic Coach Contracts	4,066.00	4,272.00	4,358.00	0.00	4,444.00	0.00	4,444.00	4,444.00	0.00
212 Employee Contribution Pick-Up	516.85	324.20	330.00	0.00	340.00	0.00	340.00	340.00	0.00
216 OPSRP Tier III	2,255.22	1,406.29	1,276.00	0.00	1,310.00	0.00	1,310.00	1,310.00	0.00
220 Social Security Administration	726.41	410.04	421.00	0.00	433.00	0.00	433.00	433.00	0.00
231 Workers' Compensation	58.33	18.35	35.00	0.00	36.00	0.00	36.00	36.00	0.00
Function 1131 High School Programs	070 404 00	000 000 10	~~~ ~~~ ~~~	45.74	o / = 400 00	45.07		o (= 100 00	45.07
111 Licensed Salaries	879,434.82	886,982.48	925,687.00	15.74	917,109.00	15.37	917,109.00	917,109.00	15.37
112 Classified Salaries	0.00	3,425.00	0.00	0.00	0.00	0.00	0.00	0.00	0.00
121 Substitutes - Licensed	18,245.43	2,935.08	40,000.00	0.00	50,000.00	0.00	50,000.00	50,000.00	0.00
122 Substitutes - Classified	0.00	0.00	1,000.00	0.00	1,000.00	0.00	1,000.00	1,000.00	0.00
135 Extended Days	2,168.00	2,236.00	2,379.00	0.00	2,953.00	0.00	2,953.00	2,953.00	0.00
142 Licensed Opt Out Payment	15,726.00	13,860.00	0.00	0.00	0.00	0.00	0.00	0.00	0.00
211 Employer Contribution Tier I & Tier II		84,878.98	92,270.00	0.00	38,281.00	0.00	38,281.00	38,281.00	0.00
212 Employee Contribution Pick-Up	42,940.18	45,290.37	71,351.00	0.00	56,719.00	0.00	56,719.00	56,719.00	0.00
216 OPSRP Tier III	146,831.82	167,880.85	174,444.00	0.00	191,052.00	0.00	191,052.00	191,052.00	0.00
220 Social Security Administration	68,483.85	67,877.12	79,150.00	0.00	74,282.00	0.00	74,282.00	74,282.00	0.00
231 Workers' Compensation	5,367.63	3,092.80	6,857.00	0.00	5,976.00	0.00	5,976.00	5,976.00	0.00
244 Licensed Medical	197,101.37	209,733.13	250,490.00	0.00	328,048.00	0.00	328,048.00	328,048.00	0.00
310 Instructional, Professional and Techr	nical Service 0.00	0.00	6,900.00	0.00	6,900.00	0.00	6,900.00	6,900.00	0.00

			Actual 1920	Actual 2021	Budget 2122	FTE 2122	Proposed 2223	Proposed FTE 2223	Approved 2223	Adopted 2223	Adopted FTE 2223
Fund 100	Ger	neral Fund									
Function	1131	High School Programs									
		epairs and Maintenance Services	6,446.54	5,479.72	9,800.00	0.00	12,722.00	0.00	12,722.00	12,722.00	0.00
	324 Re	entals	4,003.78	7,720.37	7,722.00	0.00	7,722.00	0.00	7,722.00	7,722.00	0.00
	341 Tra	avel, Local in District	0.00	185.00	0.00	0.00	0.00	0.00	0.00	0.00	0.00
	342 Tra	avel, Out of District	4,431.44	279.61	0.00	0.00	0.00	0.00	0.00	0.00	0.00
	410 Co	onsumable Supplies and Materials	29,413.56	33,453.97	60,325.00	0.00	60,325.00	0.00	60,325.00	60,325.00	0.00
	415 Co	ommon Supplies	7,714.91	3,012.99	7,000.00	0.00	6,500.00	0.00	6,500.00	6,500.00	0.00
	460 No	on-consumable Items	3,081.33	5,979.45	0.00	0.00	0.00	0.00	0.00	0.00	0.00
	470 Co	omputer Software	127.88	5,750.00	0.00	0.00	0.00	0.00	0.00	0.00	0.00
	640 Du	les and Fees	85.00	0.00	0.00	0.00	0.00	0.00	0.00	0.00	0.00
Function	1132	HS Extra-curricular									
	113 Ad	Iministrators	42,448.00	43,403.00	44,271.00	0.50	45,000.00	0.50	45,000.00	45,000.00	0.50
	121 Su	bstitutes - Licensed	1,774.16	378.72	3,600.00	0.00	3,600.00	0.00	3,600.00	3,600.00	0.00
	132 Ov	vertime - Classified	409.73	0.00	0.00	0.00	0.00	0.00	0.00	0.00	0.00
	134 Co	o-curricular Contracts	4,442.00	15,511.00	15,842.00	0.00	16,279.00	0.00	16,279.00	16,279.00	0.00
	136 Su	pervision	4,527.54	7,943.25	7,500.00	0.00	11,500.00	0.00	11,500.00	11,500.00	0.00
	138 Atł	hletic Coach Contracts	105,549.00	96,216.33	121,506.00	0.00	138,000.00	0.00	138,000.00	138,000.00	0.00
	141 Ad	lmin Opt Out Payment	3,518.88	3,654.75	0.00	0.00	0.00	0.00	0.00	0.00	0.00
	211 En	nployer Contribution Tier I & Tier II	2,399.91	6,129.10	5,968.00	0.00	6,813.00	0.00	6,813.00	6,813.00	0.00
	212 En	nployee Contribution Pick-Up	5,884.56	7,447.32	7,395.00	0.00	8,250.00	0.00	8,250.00	8,250.00	0.00
	216 OF	PSRP Tier III	25,532.93	28,738.76	23,993.00	0.00	24,902.00	0.00	24,902.00	24,902.00	0.00
	220 So	cial Security Administration	12,255.73	12,634.14	13,947.00	0.00	15,637.00	0.00	15,637.00	15,637.00	0.00
	231 Wo	orkers' Compensation	964.50	591.57	1,049.00	0.00	1,247.00	0.00	1,247.00	1,247.00	0.00
	243 Ad	lmin/Confidential Medical	1,884.81	1,882.68	9,329.00	0.00	9,449.00	0.00	9,449.00	9,449.00	0.00
	244 Lic	ensed Medical	106.15	196.42	0.00	0.00	0.00	0.00	0.00	0.00	0.00
	322 Re	pairs and Maintenance Services	660.00	0.00	0.00	0.00	0.00	0.00	0.00	0.00	0.00
	324 Re	entals	3,233.37	373.66	0.00	0.00	0.00	0.00	0.00	0.00	0.00
	325 Ele	ectricity	2,643.76	0.00	0.00	0.00	0.00	0.00	0.00	0.00	0.00
	342 Tra	avel, Out of District	3,728.08	1,511.97	4,000.00	0.00	4,000.00	0.00	4,000.00	4,000.00	0.00
	389 Ot	her Non-instructional Professional and Technical	16,636.85	14,617.38	24,000.00	0.00	24,000.00	0.00	24,000.00	24,000.00	0.00
	410 Co	onsumable Supplies and Materials	24,392.15	26,152.39	40,000.00	0.00	39,700.00	0.00	39,700.00	39,700.00	0.00
	470 Co	omputer Software	5,645.00	9,020.00	9,000.00	0.00	9,300.00	0.00	9,300.00	9,300.00	0.00
	542 Re	eplacement Equipment Purchase	3,031.55	0.00	3,000.00	0.00	3,000.00	0.00	3,000.00	3,000.00	0.00

		Actual 1920	Actual 2021	Budget 2122	FTE 2122	Proposed 2223	Proposed FTE 2223	Approved 2223	Adopted 2223	Adopted FTE 2223
Fund 100	General Fund									
Function	1132 HS Extra-curricular									
	640 Dues and Fees	7,067.00	4,973.45	12,000.00	0.00	12,000.00	0.00	12,000.00	12,000.00	0.00
Function	1210 Prgs for the Talented & Gifted									
	111 Licensed Salaries	0.00	0.00	27,917.00	0.50	28,475.00	0.50	28,475.00	28,475.00	0.50
	133 Curriculum Contracts	1,275.00	1,132.00	11,561.00	0.00	12,739.00	0.00	12,739.00	12,739.00	0.00
	211 Employer Contribution Tier I & Tier II	403.72	0.00	2,733.00	0.00	3,036.00	0.00	3,036.00	3,036.00	0.00
	212 Employee Contribution Pick-Up	76.50	67.91	2,368.00	0.00	2,473.00	0.00	2,473.00	2,473.00	0.00
	216 OPSRP Tier III	0.00	294.61	6,730.00	0.00	6,864.00	0.00	6,864.00	6,864.00	0.00
	220 Social Security Administration	94.70	82.31	3,020.00	0.00	3,152.00	0.00	3,152.00	3,152.00	0.00
	231 Workers' Compensation	7.54	3.96	180.00	0.00	251.00	0.00	251.00	251.00	0.00
	244 Licensed Medical	0.00	0.00	16,212.00	0.00	16,452.00	0.00	16,452.00	16,452.00	0.00
	410 Consumable Supplies and Materials	655.00	300.00	1,250.00	0.00	1,250.00	0.00	1,250.00	1,250.00	0.00
	640 Dues and Fees	65.00	0.00	0.00	0.00	0.00	0.00	0.00	0.00	0.00
Function	1220 Restrict Prog for Students w/Disabilities									
i unotion	310 Instructional, Professional and Technical Service	20,501.00	9,755.17	25,000.00	0.00	30,000.00	0.00	30,000.00	30,000.00	0.00
F	4000 011									
Function	1229 Other	0.00	0.00	0.000.00	0.00	0.000.00	0.00	0.000.00	0.000.00	0.00
	233 PFMLI Paid Family& ML Insurance	0.00	0.00	8,082.00	0.00	8,082.00	0.00	8,082.00	8,082.00	0.00
Function	1250 Less Restrict Prg for Stu w/ Disabilities									
	111 Licensed Salaries	211,307.77	180,194.97	242,552.00	4.00	244,063.00	4.00	244,063.00	244,063.00	4.00
	112 Classified Salaries	112,890.15	109,977.06	121,794.00	5.00	144,638.00	5.13	144,638.00	144,638.00	5.13
	121 Substitutes - Licensed	16,370.12	378.72	6,200.00	0.00	9,100.00	0.00	9,100.00	9,100.00	0.00
	122 Substitutes - Classified	1,698.79	0.00	2,000.00	0.00	2,400.00	0.00	2,400.00	2,400.00	0.00
	140 Classified Opt out Payment	2,581.68	2,630.88	0.00	0.00	0.00	0.00	0.00	0.00	0.00
	160 Stipend/Workshop	0.00	100.00	0.00	0.00	0.00	0.00	0.00	0.00	0.00
	211 Employer Contribution Tier I & Tier II	29,488.42	22,121.78	18,978.00	0.00	19,804.00	0.00	19,804.00	19,804.00	0.00
	212 Employee Contribution Pick-Up	19,592.75	17,057.67	22,655.00	0.00	60,650.00	0.00	60,650.00	60,650.00	0.00
	216 OPSRP Tier III	62,418.88	55,733.12	68,155.00	0.00	69,822.00	0.00	69,822.00	69,822.00	0.00
	220 Social Security Administration	25,356.43	21,659.55	28,228.00	0.00	28,784.00	0.00	28,784.00	28,784.00	0.00
	231 Workers' Compensation	2,050.40	1,043.66	2,195.00	0.00	2,291.00	0.00	2,291.00	2,291.00	0.00
	241 Classified Medical	69,143.01	61,087.39	78,000.00	0.00	66,087.00	0.00	66,087.00	66,087.00	0.00
	244 Licensed Medical	56,215.80	51,893.52	64,848.00	0.00	65,808.00	0.00	65,808.00	65,808.00	0.00
	319 Other Instructional, Professional and Technical S	0.00	9,948.00	0.00	0.00	0.00	0.00	0.00	0.00	0.00

		Actual 1920	Actual 2021	Budget 2122	FTE 2122	Proposed 2223	Proposed FTE 2223	Approved 2223	Adopted 2223	Adopted FTE 2223
Fund 100) General Fund									
Function	1250 Less Restrict Prg for Stu w/ Disabilities									
	342 Travel, Out of District	348.00	808.00	0.00	0.00	0.00	0.00	0.00	0.00	0.00
	390 Other General Professional and Technological Servi	4,000.00	0.00	0.00	0.00	0.00	0.00	0.00	0.00	0.00
	410 Consumable Supplies and Materials	1,184.99	171,894.50	6,200.00	0.00	7,050.00	0.00	7,050.00	7,050.00	0.00
	420 Textbooks	2,092.00	0.00	0.00	0.00	0.00	0.00	0.00	0.00	0.00
	460 Non-consumable Items	205.79	44,054.83	0.00	0.00	0.00	0.00	0.00	0.00	0.00
	470 Computer Software	4,371.06	4,371.06	6,700.00	0.00	5,750.00	0.00	5,750.00	5,750.00	0.00
Function	1260 Early Intervention									
runotion	310 Instructional, Professional and Technical Service	6,160.00	1,350.00	5,000.00	0.00	5,000.00	0.00	5,000.00	5,000.00	0.00
		-,	,	-,		-,		-,	-,	
Function	0	7 005 00	0.004.00	40.000.00		10 000 00		40.000.00	10.000.00	
	310 Instructional, Professional and Technical Service	7,395.00	8,621.00	10,000.00	0.00	10,000.00	0.00	10,000.00	10,000.00	0.00
Function	1282 Private Alternative Programs									
	310 Instructional, Professional and Technical Service	303,093.93	188,785.54	425,000.00	0.00	345,000.00	0.00	345,000.00	345,000.00	0.00
	374 Other Tuition	810.00	0.00	0.00	0.00	0.00	0.00	0.00	0.00	0.00
Function	1289 Other Alternative Programs									
	374 Other Tuition	0.00	0.00	1,000.00	0.00	1,000.00	0.00	1,000.00	1,000.00	0.00
Function	1400 Summer School Programs									
runction	113 Administrators	0.00	1,800.00	0.00	0.00	0.00	0.00	0.00	0.00	0.00
	114 Managerial - Classified	0.00	300.00	0.00	0.00	0.00	0.00	0.00	0.00	0.00
	211 Employer Contribution Tier I & Tier II	0.00	346.30	0.00	0.00	0.00	0.00	0.00	0.00	0.00
	212 Employee Contribution Pick-Up	0.00	126.00	0.00	0.00	0.00	0.00	0.00	0.00	0.00
	216 OPSRP Tier III	0.00	260.31	0.00	0.00	0.00	0.00	0.00	0.00	0.00
	220 Social Security Administration	0.00	160.67	0.00	0.00	0.00	0.00	0.00	0.00	0.00
	231 Workers' Compensation	0.00	9.99	0.00	0.00	0.00	0.00	0.00	0.00	0.00
	243 Admin/Confidential Medical	0.00	1.06	0.00	0.00	0.00	0.00	0.00	0.00	0.00
E										
Function		0.00	0.000.00	0.00	0.00	0.00	0.00	0.00	0.00	0.00
	111 Licensed Salaries	0.00	8,000.00	0.00	0.00	0.00	0.00	0.00	0.00	0.00
	112 Classified Salaries	0.00	3,935.42	0.00	0.00	0.00	0.00	0.00	0.00	0.00
	211 Employer Contribution Tier I & Tier II	0.00	605.99	0.00	0.00	0.00	0.00	0.00	0.00	0.00
	212 Employee Contribution Pick-Up	0.00	716.13	0.00	0.00	0.00	0.00	0.00	0.00	0.00
	216 OPSRP Tier III	0.00	2,605.72	0.00	0.00	0.00	0.00	0.00	0.00	0.00

	Actual 1920	Actual 2021	Budget 2122	FTE 2122	Proposed 2223	Proposed FTE 2223	Approved 2223	Adopted 2223	Adopted FTE 2223
Fund 100 General Fund									
Function 1410 Intermediate									
220 Social Security Administration	0.00	913.06	0.00	0.00	0.00	0.00	0.00	0.00	0.00
231 Workers' Compensation	0.00	37.47	0.00	0.00	0.00	0.00	0.00	0.00	0.00
Function 1420 Middle/Junior High									
111 Licensed Salaries	0.00	2,000.00	0.00	0.00	0.00	0.00	0.00	0.00	0.00
212 Employee Contribution Pick-Up	0.00	120.00	0.00	0.00	0.00	0.00	0.00	0.00	0.00
216 OPSRP Tier III	0.00	520.60	0.00	0.00	0.00	0.00	0.00	0.00	0.00
220 Social Security Administration	0.00	153.00	0.00	0.00	0.00	0.00	0.00	0.00	0.00
231 Workers' Compensation	0.00	6.28	0.00	0.00	0.00	0.00	0.00	0.00	0.00
Function 1430 High School									
111 Licensed Salaries	0.00	8,000.00	0.00	0.00	0.00	0.00	0.00	0.00	0.00
112 Classified Salaries	0.00	6,000.00	0.00	0.00	0.00	0.00	0.00	0.00	0.00
212 Employee Contribution Pick-Up	0.00	778.50	0.00	0.00	0.00	0.00	0.00	0.00	0.00
212 Employee contribution Proceeds	0.00	3,377.39	0.00	0.00	0.00	0.00	0.00	0.00	0.00
220 Social Security Administration	0.00	1,071.00	0.00	0.00	0.00	0.00	0.00	0.00	0.00
231 Workers' Compensation	0.00	66.76	0.00	0.00	0.00	0.00	0.00	0.00	0.00
410 Consumable Supplies and Materials	0.00	39.43	0.00	0.00	0.00	0.00	0.00	0.00	0.00
	0.00	00.10	0.00	0.00	0.00	0.00	0.00	0.00	0.00
Function 2112 Attendance Services									
313 Student Services	270.00	0.00	0.00	0.00	0.00	0.00	0.00	0.00	0.00
Function 2113 Social Work Services									
119 Classified Additional Pay	40.00	0.00	0.00	0.00	0.00	0.00	0.00	0.00	0.00
212 Employee Contribution Pick-Up	2.40	0.00	0.00	0.00	0.00	0.00	0.00	0.00	0.00
216 OPSRP Tier III	10.63	0.00	0.00	0.00	0.00	0.00	0.00	0.00	0.00
220 Social Security Administration	3.06	0.00	0.00	0.00	0.00	0.00	0.00	0.00	0.00
231 Workers' Compensation	0.23	0.00	0.00	0.00	0.00	0.00	0.00	0.00	0.00
Function 2122 Counseling Services									
111 Licensed Salaries	160,469.15	140,364.00	143,172.00	2.00	146,034.00	2.00	146,034.00	146,034.00	2.00
135 Extended Days	6,480.00	6,606.00	6,750.00	0.00	6,876.00	0.00	6,876.00	6,876.00	0.00
212 Employee Contribution Pick-Up	8,654.52	8,818.14	8,987.00	0.00	9,172.00	0.00	9,172.00	9,172.00	0.00
216 OPSRP Tier III	37,810.28	38,256.29	34,674.00	0.00	35,388.00	0.00	35,388.00	35,388.00	0.00
220 Social Security Administration	12,635.47	11,018.79	11,458.00	0.00	11,693.00	0.00	11,693.00	11,693.00	0.00
231 Workers' Compensation	986.52	494.63	957.00	0.00	977.00	0.00	977.00	977.00	0.00

	Actual 1920	Actual 2021	Budget 2122	FTE 2122	Proposed 2223	Proposed FTE 2223	Approved 2223	Adopted 2223	Adopted FTE 2223
Fund 100 General Fund									
Function 2122 Counseling Services									
244 Licensed Medical	43,675.80	33,593.28	32,424.00	0.00	32,904.00	0.00	32,904.00	32,904.00	0.00
342 Travel, Out of District	166.85	0.00	300.00	0.00	300.00	0.00	300.00	300.00	0.00
410 Consumable Supplies and Materials	371.04	445.25	1,350.00	0.00	1,300.00	0.00	1,300.00	1,300.00	0.00
470 Computer Software	1,792.80	1,647.90	1,700.00	0.00	3,000.00	0.00	3,000.00	3,000.00	0.00
Function 2126 Placement Services									
112 Classified Salaries	5,946.65	0.00	0.00	0.00	0.00	0.00	0.00	0.00	0.00
211 Employer Contribution Tier I & Tier II	1,883.81	0.00	0.00	0.00	0.00	0.00	0.00	0.00	0.00
212 Employee Contribution Pick-Up	356.79	0.00	0.00	0.00	0.00	0.00	0.00	0.00	0.00
220 Social Security Administration	438.54	0.00	0.00	0.00	0.00	0.00	0.00	0.00	0.00
231 Workers' Compensation	35.49	0.00	0.00	0.00	0.00	0.00	0.00	0.00	0.00
241 Classified Medical	2,214.44	0.00	0.00	0.00	0.00	0.00	0.00	0.00	0.00
342 Travel, Out of District	215.12	0.00	0.00	0.00	0.00	0.00	0.00	0.00	0.00
480 Computer Hardware	1,127.00	0.00	0.00	0.00	0.00	0.00	0.00	0.00	0.00
Function 2129 Other Guidance Services									
112 Classified Salaries	14,481.15	4,982.78	13,727.00	0.50	14,190.00	0.50	14,190.00	14,190.00	0.50
140 Classified Opt out Payment	1,825.56	463.89	0.00	0.00	0.00	0.00	0.00	0.00	0.00
212 Employee Contribution Pick-Up	978.41	326.80	824.00	0.00	851.00	0.00	851.00	851.00	0.00
216 OPSRP Tier III	4,277.64	1,417.75	3,178.00	0.00	3,285.00	0.00	3,285.00	3,285.00	0.00
220 Social Security Administration	1,247.44	416.66	1,050.00	0.00	1,086.00	0.00	1,086.00	1,086.00	0.00
231 Workers' Compensation	96.88	19.61	51.00	0.00	115.00	0.00	115.00	115.00	0.00
241 Classified Medical	0.00	0.00	7,542.00	0.00	7,662.00	0.00	7,662.00	7,662.00	0.00
342 Travel, Out of District	98.33	398.00	0.00	0.00	0.00	0.00	0.00	0.00	0.00
410 Consumable Supplies and Materials	1,024.52	630.96	3,000.00	0.00	3,000.00	0.00	3,000.00	3,000.00	0.00
Function 2130 Health Services									
112 Classified Salaries	13,114.19	12,726.41	0.00	0.00	0.00	0.00	0.00	0.00	0.00
114 Managerial - Classified	1,650.00	652.50	0.00	0.00	0.00	0.00	0.00	0.00	0.00
212 Employee Contribution Pick-Up	786.85	763.58	0.00	0.00	0.00	0.00	0.00	0.00	0.00
216 OPSRP Tier III	3,439.57	3,312.66	0.00	0.00	0.00	0.00	0.00	0.00	0.00
220 Social Security Administration	1,129.48	1,023.48	0.00	0.00	0.00	0.00	0.00	0.00	0.00
231 Workers' Compensation	86.82	48.60	0.00	0.00	0.00	0.00	0.00	0.00	0.00
241 Classified Medical	7,392.24	3,580.17	0.00	0.00	0.00	0.00	0.00	0.00	0.00

		Actual 1920	Actual 2021	Budget 2122	FTE 2122	Proposed 2223	Proposed FTE 2223	Approved 2223	Adopted 2223	Adopted FTE 2223
Fund 100	0 General Fund									
Function	2130 Health Services									
	342 Travel, Out of District	0.00	0.00	315.00	0.00	350.00	0.00	350.00	350.00	0.00
	410 Consumable Supplies and Materials	909.73	500.00	10,000.00	0.00	10,000.00	0.00	10,000.00	10,000.00	0.00
	460 Non-consumable Items	0.00	0.00	3,000.00	0.00	3,000.00	0.00	3,000.00	3,000.00	0.00
	640 Dues and Fees	420.00	481.00	1,000.00	0.00	1,000.00	0.00	1,000.00	1,000.00	0.00
Function	2140 Psychological Services									
	111 Licensed Salaries	53,666.00	56,755.28	60,656.00	1.00	59,359.00	1.00	59,359.00	59,359.00	1.00
	212 Employee Contribution Pick-Up	3,219.96	3,405.34	3,639.00	0.00	3,623.00	0.00	3,623.00	3,623.00	0.00
	216 OPSRP Tier III	14,067.60	14,773.38	14,042.00	0.00	13,979.00	0.00	13,979.00	13,979.00	0.00
	220 Social Security Administration	4,042.56	4,173.21	4,640.00	0.00	4,620.00	0.00	4,620.00	4,620.00	0.00
	231 Workers' Compensation	319.48	194.74	388.00	0.00	395.00	0.00	395.00	395.00	0.00
	244 Licensed Medical	17,384.28	17,456.40	16,212.00	0.00	16,452.00	0.00	16,452.00	16,452.00	0.00
	410 Consumable Supplies and Materials	858.20	1,631.40	2,000.00	0.00	2,000.00	0.00	2,000.00	2,000.00	0.00
	460 Non-consumable Items	0.00	180.00	0.00	0.00	0.00	0.00	0.00	0.00	0.00
	470 Computer Software	0.00	211.45	0.00	0.00	0.00	0.00	0.00	0.00	0.00
	670 Taxes and Licenses	110.00	0.00	0.00	0.00	0.00	0.00	0.00	0.00	0.00
Function	2150 Speech Pathology & Audiology Srvs									
	111 Licensed Salaries	51,637.00	26,939.12	55,833.00	1.00	52,423.00	1.00	52,423.00	52,423.00	1.00
	142 Licensed Opt Out Payment	4,716.00	1,596.00	0.00	0.00	0.00	0.00	0.00	0.00	0.00
	212 Employee Contribution Pick-Up	3,381.16	1,712.11	1,718.00	0.00	3,145.00	0.00	3,145.00	3,145.00	0.00
	216 OPSRP Tier III	14,771.72	7,427.67	6,630.00	0.00	12,136.00	0.00	12,136.00	12,136.00	0.00
	220 Social Security Administration	4,310.96	2,182.97	2,191.00	0.00	4,010.00	0.00	4,010.00	4,010.00	0.00
	231 Workers' Compensation	334.59	97.74	183.00	0.00	335.00	0.00	335.00	335.00	0.00
	244 Licensed Medical	0.00	0.00	16,212.00	0.00	16,452.00	0.00	16,452.00	16,452.00	0.00
	310 Instructional, Professional and Technical Service	0.00	24,256.50	0.00	0.00	0.00	0.00	0.00	0.00	0.00
	410 Consumable Supplies and Materials	1,636.13	54.90	2,000.00	0.00	2,000.00	0.00	2,000.00	2,000.00	0.00
	420 Textbooks	1,267.96	0.00	0.00	0.00	0.00	0.00	0.00	0.00	0.00
Function	2190 Service Direction, Student Sup Srvs									
	113 Administrators	52,819.44	75,274.83	42,018.00	0.50	45,000.00	0.50	45,000.00	45,000.00	0.50
	121 Substitutes - Licensed	187.92	0.00	0.00	0.00	0.00	0.00	0.00	0.00	0.00
	130 Additional Salary	300.00	600.00	300.00	0.00	900.00	0.00	900.00	900.00	0.00
	141 Admin Opt Out Payment	4,087.05	9,053.60	0.00	0.00	0.00	0.00	0.00	0.00	0.00

	Actual 1920	Actual 2021	Budget 2122	FTE 2122	Proposed 2223	Proposed FTE 2223	Approved 2223	Adopted 2223	Adopted FTE 2223
Fund 100 General Fund									
Function 2190 Service Direction, Student Sup Srvs									
211 Employer Contribution Tier I & Tier II	60.19	0.00	0.00	0.00	0.00	0.00	0.00	0.00	0.00
212 Employee Contribution Pick-Up	3,432.35	5,487.22	2,521.00	0.00	2,718.00	0.00	2,718.00	2,718.00	0.00
216 OPSRP Tier III	15,061.91	23,805.36	9,727.00	0.00	10,487.00	0.00	10,487.00	10,487.00	0.00
220 Social Security Administration	4,390.76	6,996.14	3,214.00	0.00	3,465.00	0.00	3,465.00	3,465.00	0.00
231 Workers' Compensation	339.04	306.56	269.00	0.00	274.00	0.00	274.00	274.00	0.00
243 Admin/Confidential Medical	3,028.46	260.87	9,329.00	0.00	18,756.00	0.00	18,756.00	18,756.00	0.00
341 Travel, Local in District	0.00	250.00	0.00	0.00	0.00	0.00	0.00	0.00	0.00
342 Travel, Out of District	229.00	0.00	415.00	0.00	450.00	0.00	450.00	450.00	0.00
353 Postage	173.70	0.00	0.00	0.00	0.00	0.00	0.00	0.00	0.00
382 Legal Services	0.00	0.00	2,100.00	0.00	10,000.00	0.00	10,000.00	10,000.00	0.00
640 Dues and Fees	595.00	595.00	1,000.00	0.00	1,000.00	0.00	1,000.00	1,000.00	0.00
Function 2210 Improvement of Instruction Srv									
112 Classified Salaries	24,687.24	20,591.82	21,815.00	0.81	0.00	0.00	0.00	0.00	0.00
121 Substitutes - Licensed	0.00	0.00	2,100.00	0.00	2,100.00	0.00	2,100.00	2,100.00	0.00
122 Substitutes - Classified	527.24	69.02	0.00	0.00	0.00	0.00	0.00	0.00	0.00
134 Co-curricular Contracts	0.00	160.00	0.00	0.00	0.00	0.00	0.00	0.00	0.00
211 Employer Contribution Tier I & Tier II	0.00	0.00	525.00	0.00	551.00	0.00	551.00	551.00	0.00
212 Employee Contribution Pick-Up	1,481.25	1,245.10	1,429.00	0.00	126.00	0.00	126.00	126.00	0.00
216 OPSRP Tier III	6,489.65	5,401.70	5,050.00	0.00	0.00	0.00	0.00	0.00	0.00
220 Social Security Administration	1,846.88	1,528.32	1,822.00	0.00	161.00	0.00	161.00	161.00	0.00
231 Workers' Compensation	127.13	77.68	152.00	0.00	14.00	0.00	14.00	14.00	0.00
241 Classified Medical	13,012.38	15,618.78	13,000.00	0.00	0.00	0.00	0.00	0.00	0.00
245 Tuition Reimbursement	10,903.00	9,800.00	12,000.00	0.00	15,000.00	0.00	15,000.00	15,000.00	0.00
342 Travel, Out of District	100.00	0.00	0.00	0.00	0.00	0.00	0.00	0.00	0.00
410 Consumable Supplies and Materials	338.01	0.00	0.00	0.00	0.00	0.00	0.00	0.00	0.00
I I	1 303 05	50.12	0.00	0.00	0.00	0.00	0.00	0.00	0.00
112 Classified Salaries	1,393.95	50.12	0.00	0.00	0.00	0.00	0.00	0.00	0.00
119 Classified Additional Pay	258.38	0.00	1,400.00	0.00	8,700.00	0.00	8,700.00	8,700.00	0.00
131 Licensed - Rm/Bldg Move	3,300.00	750.00	2,100.00	0.00	3,000.00	0.00	3,000.00	3,000.00	0.00
134 Co-curricular Contracts	0.00	754.00	769.00	0.00	784.00	0.00	784.00	784.00	0.00
211 Employer Contribution Tier I & Tier II	66.72	237.27	158.00	0.00	505.00	0.00	505.00	505.00	0.00
212 Employee Contribution Pick-Up	286.71	90.29	130.00	0.00	311.00	0.00	311.00	311.00	0.00

		Actual 1920	Actual 2021	Budget 2122	FTE 2122	Proposed 2223	Proposed FTE 2223	Approved 2223	Adopted 2223	Adopted FTE 2223
Fund 100) General Fund									
Function	2219 Other Improvement of Instr Srvs									
	216 OPSRP Tier III	1,215.73	195.23	364.00	0.00	713.00	0.00	713.00	713.00	0.00
	220 Social Security Administration	368.20	112.78	166.00	0.00	397.00	0.00	397.00	397.00	0.00
	231 Workers' Compensation	41.99	6.53	14.00	0.00	34.00	0.00	34.00	34.00	0.00
Function	2222 Library/Media Center									
	112 Classified Salaries	43,973.49	46,731.08	48,764.00	1.88	54,436.00	1.88	54,436.00	54,436.00	1.88
	122 Substitutes - Classified	3,926.26	121.72	1,000.00	0.00	1,700.00	0.00	1,700.00	1,700.00	0.00
	211 Employer Contribution Tier I & Tier II	8,171.45	8,000.05	6,826.00	0.00	7,908.00	0.00	7,908.00	7,908.00	0.00
	212 Employee Contribution Pick-Up	1,868.34	2,803.88	2,926.00	0.00	3,368.00	0.00	3,368.00	3,368.00	0.00
	216 OPSRP Tier III	1,448.58	5,549.07	5,272.00	0.00	6,024.00	0.00	6,024.00	6,024.00	0.00
	220 Social Security Administration	3,664.33	3,584.22	3,730.00	0.00	4,295.00	0.00	4,295.00	4,295.00	0.00
	231 Workers' Compensation	291.32	177.87	312.00	0.00	359.00	0.00	359.00	359.00	0.00
	241 Classified Medical	18,979.08	19,354.56	26,000.00	0.00	28,732.00	0.00	28,732.00	28,732.00	0.00
	410 Consumable Supplies and Materials	2,715.76	879.28	2,400.00	0.00	2,400.00	0.00	2,400.00	2,400.00	0.00
	430 Library Books	6,413.64	7,316.20	5,300.00	0.00	5,300.00	0.00	5,300.00	5,300.00	0.00
	470 Computer Software	2,580.45	1,832.89	1,925.00	0.00	4,400.00	0.00	4,400.00	4,400.00	0.00
Function	2230 Assessment and Testing									
	319 Other Instructional, Professional and Technical S	380.00	0.00	2,000.00	0.00	2,000.00	0.00	2,000.00	2,000.00	0.00
Function	2232 Dyslexia									
	121 Substitutes - Licensed	(900.40)	0.00	0.00	0.00	0.00	0.00	0.00	0.00	0.00
	216 OPSRP Tier III	(39.38)	0.00	0.00	0.00	0.00	0.00	0.00	0.00	0.00
	220 Social Security Administration	(68.91)	0.00	0.00	0.00	0.00	0.00	0.00	0.00	0.00
	231 Workers' Compensation	(5.22)	0.00	0.00	0.00	0.00	0.00	0.00	0.00	0.00
Function	2240 Instructional Staff Development									
	112 Classified Salaries	1,335.49	19.23	0.00	0.00	4,500.00	0.00	4,500.00	4,500.00	0.00
	113 Administrators	15,582.00	16,433.00	16,761.00	0.00	10,550.00	0.00	10,550.00	10,550.00	0.00
	121 Substitutes - Licensed	6,295.32	852.12	12,000.00	0.00	12,000.00	0.00	12,000.00	12,000.00	0.00
	133 Curriculum Contracts	9,312.00	10,220.75	15,425.00	0.00	15,671.00	0.00	15,671.00	15,671.00	0.00
	134 Co-curricular Contracts	80.00	0.00	0.00	0.00	0.00	0.00	0.00	0.00	0.00
	160 Stipend/Workshop	2,750.00	4,155.00	3,500.00	0.00	3,500.00	0.00	3,500.00	3,500.00	0.00
	211 Employer Contribution Tier I & Tier II	6,663.40	6,104.96	4,401.00	0.00	7,201.00	0.00	7,201.00	7,201.00	0.00
	212 Employee Contribution Pick-Up	1,740.36	1,824.79	1,631.00	0.00	2,294.00	0.00	2,294.00	2,294.00	0.00

		Actual 1920	Actual 2021	Budget 2122	FTE 2122	Proposed 2223	Proposed FTE 2223	Approved 2223	Adopted 2223	Adopted FTE 2223
Fund 100	General Fund									
Function	2240 Instructional Staff Development									
	216 OPSRP Tier III	3,153.38	3,100.21	2,416.00	0.00	2,494.00	0.00	2,494.00	2,494.00	0.00
	220 Social Security Administration	2,676.57	2,389.37	2,081.00	0.00	1,630.00	0.00	1,630.00	1,630.00	0.00
	231 Workers' Compensation	207.83	106.54	174.00	0.00	215.00	0.00	215.00	215.00	0.00
	310 Instructional, Professional and Technical Service	0.00	900.00	0.00	0.00	0.00	0.00	0.00	0.00	0.00
	341 Travel, Local in District	0.00	2,098.00	0.00	0.00	0.00	0.00	0.00	0.00	0.00
	342 Travel, Out of District	2,502.33	1,519.25	12,600.00	0.00	12,600.00	0.00	12,600.00	12,600.00	0.00
	410 Consumable Supplies and Materials	0.00	0.00	1,200.00	0.00	1,200.00	0.00	1,200.00	1,200.00	0.00
Function	2310 Board of Education Services									
	341 Travel, Local in District	0.00	50.00	0.00	0.00	0.00	0.00	0.00	0.00	0.00
	342 Travel, Out of District	2,098.95	10.93	2,400.00	0.00	2,400.00	0.00	2,400.00	2,400.00	0.00
	354 Advertising	1,111.90	1,069.29	2,500.00	0.00	3,500.00	0.00	3,500.00	3,500.00	0.00
	355 Printing and Binding	750.16	0.00	0.00	0.00	0.00	0.00	0.00	0.00	0.00
	381 Audit Services	20,750.00	24,000.00	30,000.00	0.00	30,000.00	0.00	30,000.00	30,000.00	0.00
	382 Legal Services	3,027.50	800.00	5,100.00	0.00	7,000.00	0.00	7,000.00	7,000.00	0.00
	384 Negotiation Services	7,144.18	1,083.00	7,200.00	0.00	8,000.00	0.00	8,000.00	8,000.00	0.00
	388 Election Services	1,221.81	0.00	1,200.00	0.00	4,500.00	0.00	4,500.00	4,500.00	0.00
	389 Other Non-instructional Professional and Technical	1,705.84	5,400.00	11,000.00	0.00	12,000.00	0.00	12,000.00	12,000.00	0.00
	390 Other General Professional and Technological Servi	1,320.00	1,095.00	1,700.00	0.00	2,500.00	0.00	2,500.00	2,500.00	0.00
	410 Consumable Supplies and Materials	1,479.29	919.89	1,000.00	0.00	2,000.00	0.00	2,000.00	2,000.00	0.00
	470 Computer Software	384.86	246.71	400.00	0.00	500.00	0.00	500.00	500.00	0.00
	640 Dues and Fees	4,021.41	4,021.41	4,200.00	0.00	4,200.00	0.00	4,200.00	4,200.00	0.00
Function	2321 Office of the Superintendent Services									
	112 Classified Salaries	24,468.40	25,629.59	26,867.00	0.75	29,209.00	0.75	29,209.00	29,209.00	0.75
	113 Administrators	136,838.50	140,328.20	158,609.00	1.00	162,749.00	1.00	162,749.00	162,749.00	1.00
	130 Additional Salary	600.00	600.00	600.00	0.00	600.00	0.00	600.00	600.00	0.00
	211 Employer Contribution Tier I & Tier II	43,614.33	44,364.24	41,651.00	0.00	42,895.00	0.00	42,895.00	42,895.00	0.00
	212 Employee Contribution Pick-Up	9,562.33	9,993.48	11,129.00	0.00	11,554.00	0.00	11,554.00	11,554.00	0.00
	216 OPSRP Tier III	5,747.84	6,671.38	6,220.00	0.00	6,762.00	0.00	6,762.00	6,762.00	0.00
	220 Social Security Administration	12,169.32	12,512.43	13,189.00	0.00	14,730.00	0.00	14,730.00	14,730.00	0.00
	231 Workers' Compensation	933.49	558.69	722.00	0.00	1,179.00	0.00	1,179.00	1,179.00	0.00
	241 Classified Medical	0.00	0.00	15,684.00	0.00	11,856.00	0.00	11,856.00	11,856.00	0.00
	243 Admin/Confidential Medical	27,262.62	27,916.68	18,802.00	0.00	19,055.00	0.00	19,055.00	19,055.00	0.00

		Actual 1920	Actual 2021	Budget 2122	FTE 2122	Proposed 2223	Proposed FTE 2223	Approved 2223	Adopted 2223	Adopted FTE 2223
Fund 100	General Fund									
Function	2321 Office of the Superintendent Services									
	322 Repairs and Maintenance Services	340.13	626.39	1,200.00	0.00	1,200.00	0.00	1,200.00	1,200.00	0.00
	324 Rentals	2,459.01	2,152.00	2,900.00	0.00	2,900.00	0.00	2,900.00	2,900.00	0.00
	341 Travel, Local in District	0.00	668.00	0.00	0.00	0.00	0.00	0.00	0.00	0.00
	342 Travel, Out of District	3,138.58	1,729.66	7,650.00	0.00	7,650.00	0.00	7,650.00	7,650.00	0.00
	353 Postage	2,318.35	2,554.42	3,500.00	0.00	3,500.00	0.00	3,500.00	3,500.00	0.00
	355 Printing and Binding	4,194.28	4,395.99	7,200.00	0.00	7,200.00	0.00	7,200.00	7,200.00	0.00
	389 Other Non-instructional Professional and Technical	0.00	0.00	3,000.00	0.00	1,500.00	0.00	1,500.00	1,500.00	0.00
	410 Consumable Supplies and Materials	1,091.61	530.06	1,200.00	0.00	3,000.00	0.00	3,000.00	3,000.00	0.00
	460 Non-consumable Items	199.98	1,909.35	750.00	0.00	750.00	0.00	750.00	750.00	0.00
	480 Computer Hardware	1,865.99	0.00	0.00	0.00	0.00	0.00	0.00	0.00	0.00
	640 Dues and Fees	1,635.00	1,635.00	2,500.00	0.00	2,500.00	0.00	2,500.00	2,500.00	0.00
Function	2410 Office of the Principal Services									
	2410 Office of the Principal Services 112 Classified Salaries	145,823.23	152,569.58	163,107.00	4.88	170,950.00	5.00	170,950.00	170,950.00	5.00
	113 Administrators	264,830.92	287,854.06	286,763.00	4.88 3.00	321,046.00	3.00	321,046.00	321,046.00	3.00
	122 Substitutes - Classified	264,830.92 362.65	207,054.00 0.00	4,000.00	0.00	22,000.00	0.00	22,000.00	22,000.00	0.00
	130 Additional Salary	2,200.00	2,100.00	2,100.00	0.00	22,000.00	0.00	22,000.00	22,000.00	0.00
	132 Overtime - Classified	2,200.00	2,100.00	2,100.00	0.00	2,700.00	0.00	2,700.00	2,700.00	0.00
	141 Admin Opt Out Payment	11,040.85	11,456.11	0.00	0.00	0.00	0.00	0.00	0.00	0.00
	211 Employer Contribution Tier I & Tier II	74,340.61	76,148.37	62,734.00	0.00	60,521.00	0.00	60,521.00	60,521.00	0.00
	212 Employee Contribution Pick-Up	25,465.70	27,122.05	27,443.00	0.00	25,706.00	0.00	25,706.00	25,706.00	0.00
	216 OPSRP Tier III	49,871.87	54,699.72	50,573.00	0.00	52,861.00	0.00	52,861.00	52,861.00	0.00
	220 Social Security Administration	31,847.41	33,388.63	34,991.00	0.00	36,122.00	0.00	36,122.00	36,122.00	0.00
	231 Workers' Compensation	2,497.00	1,562.37	2,896.00	0.00	3,008.00	0.00	3,008.00	3,008.00	0.00
	241 Classified Medical	86,184.96	82,526.41	74,599.00	0.00	76,620.00	0.00	76,620.00	76,620.00	0.00
	243 Admin/Confidential Medical	22,422.45	32,517.47	56,099.00	0.00	56,785.00	0.00	56,785.00	56,785.00	0.00
	244 Licensed Medical	5,019.74	0.00	0.00	0.00	0.00	0.00	0.00	0.00	0.00
	341 Travel, Local in District	0.00	938.00	0.00	0.00	0.00	0.00	0.00	0.00	0.00
	342 Travel, Out of District	1,862.05	14.74	0.00	0.00	0.00	0.00	0.00	0.00	0.00
	353 Postage	2,897.20	4,603.23	4,700.00	0.00	4,700.00	0.00	4,700.00	4,700.00	0.00
	390 Other General Professional and Technological Servi	344.58	0.00	0.00	0.00	0.00	0.00	0.00	0.00	0.00
	410 Consumable Supplies and Materials	6,671.71	6,486.17	8,719.00	0.00	8,953.00	0.00	8,953.00	8,953.00	0.00
	460 Non-consumable Items	447.99	327.00	0.00	0.00	0.00	0.00	0.00	0.00	0.00

	Actual 1920	Actual 2021	Budget 2122	FTE 2122	Proposed 2223	Proposed FTE 2223	Approved 2223	Adopted 2223	Adopted FTE 2223
Fund 100 General Fund									
Function 2410 Office of the Principal Services									
470 Computer Software	1,500.00	0.00	0.00	0.00	0.00	0.00	0.00	0.00	0.00
640 Dues and Fees	1,785.00	2,680.00	3,350.00	0.00	3,900.00	0.00	3,900.00	3,900.00	0.00
Function 2490 Other Support Srvs -School Admin									
310 Instructional, Professional and Technical Service	0.00	0.00	3,000.00	0.00	3,000.00	0.00	3,000.00	3,000.00	0.00
389 Other Non-instructional Professional and Technical	176.00	0.00	0.00	0.00	0.00	0.00	0.00	0.00	0.00
470 Computer Software	3,000.00	3,326.30	3,500.00	0.00	4,000.00	0.00	4,000.00	4,000.00	0.00
Function 2520 Fiscal Services									
112 Classified Salaries	90,970.20	103,734.72	103,033.00	2.13	120,462.00	2.13	120,462.00	120,462.00	2.13
113 Administrators	82,288.00	87,922.00	94,316.00	1.00	96,527.00	1.00	96,527.00	96,527.00	1.00
130 Additional Salary	600.00	600.00	600.00	0.00	600.00	0.00	600.00	600.00	0.00
141 Admin Opt Out Payment	3,427.20	4,030.64	0.00	0.00	0.00	0.00	0.00	0.00	0.00
211 Employer Contribution Tier I & Tier II	0.00	163.06	0.00	0.00	0.00	0.00	0.00	0.00	0.00
212 Employee Contribution Pick-Up	10,356.19	11,550.40	11,841.00	0.00	12,889.00	0.00	12,889.00	12,889.00	0.00
216 OPSRP Tier III	45,389.56	49,974.76	45,685.00	0.00	49,723.00	0.00	49,723.00	49,723.00	0.00
220 Social Security Administration	13,544.05	14,995.96	15,097.00	0.00	17,045.00	0.00	17,045.00	17,045.00	0.00
231 Workers' Compensation	1,035.64	5,468.43	1,058.00	0.00	1,335.00	0.00	1,335.00	1,335.00	0.00
241 Classified Medical	0.00	0.00	35,847.00	0.00	37,623.00	0.00	37,623.00	37,623.00	0.00
243 Admin/Confidential Medical	29,551.05	34,515.32	18,673.00	0.00	18,921.00	0.00	18,921.00	18,921.00	0.00
310 Instructional, Professional and Technical Service	300.00	340.00	0.00	0.00	0.00	0.00	0.00	0.00	0.00
322 Repairs and Maintenance Services	0.00	85.54	0.00	0.00	0.00	0.00	0.00	0.00	0.00
341 Travel, Local in District	0.00	200.00	0.00	0.00	0.00	0.00	0.00	0.00	0.00
342 Travel, Out of District	4,328.79	107.26	4,200.00	0.00	4,200.00	0.00	4,200.00	4,200.00	0.00
353 Postage	12.94	0.00	0.00	0.00	0.00	0.00	0.00	0.00	0.00
389 Other Non-instructional Professional and Technical	1,950.00	0.00	5,500.00	0.00	5,500.00	0.00	5,500.00	5,500.00	0.00
410 Consumable Supplies and Materials	2,796.68	2,653.43	3,600.00	0.00	4,000.00	0.00	4,000.00	4,000.00	0.00
460 Non-consumable Items	1,588.55	444.92	1,050.00	0.00	1,500.00	0.00	1,500.00	1,500.00	0.00
640 Dues and Fees	2,990.69	2,932.52	7,400.00	0.00	7,400.00	0.00	7,400.00	7,400.00	0.00
655 Judgments and Settlements Against the District	0.00	0.00	0.00	0.00	5,000.00	0.00	5,000.00	5,000.00	0.00
Function 2524 Payroll Services									
220 Social Security Administration	0.00	292.60	0.00	0.00	0.00	0.00	0.00	0.00	0.00
Function 2528 Risk Management Services									

Fund 100 General Fund Function 2528 Risk Management Services 21:357:00 24:951:00 22:00:00 0.00 31:360:00 33:361:00 30:361:00 </th <th></th> <th>Actual 1920</th> <th>Actual 2021</th> <th>Budget 2122</th> <th>FTE 2122</th> <th>Proposed 2223</th> <th>Proposed FTE 2223</th> <th>Approved 2223</th> <th>Adopted 2223</th> <th>Adopted FTE 2223</th>		Actual 1920	Actual 2021	Budget 2122	FTE 2122	Proposed 2223	Proposed FTE 2223	Approved 2223	Adopted 2223	Adopted FTE 2223
161Lukility Insurance21,337.0024,951.0028,00000,0031,300.00	Fund 100 General Fund									
161Lukility Insurance21,337.0024,951.0028,00000,0031,300.00	Function 2528 Risk Management Services									
112 Casafied Salaries 155.620.49 154.612.63 167.013.00 4.60 154.082.00 4.00 150.0000 100.000 100.0000	651 Liability Insurance	21,357.00	24,951.00	28,000.00	0.00	31,360.00	0.00	31,360.00	31,360.00	0.00
112 Casafied Sames 158,50.9 152,51.95 164,00 154,002.00 154,002.00 154,002.00 1000.00 00000 1000.00 00000 1000.00	Function 2542 Care -Upkeep of Buildings Srvs									
132 Overtime - Classified 64191 35.12 4,000.00 0.00 4,000.00 4,000.00 4,000.00 4,000.00 0,000		155,620.49	135,419.63	167,013.00	4.60	154,062.00	4.00	154,062.00	154,062.00	4.00
211 Employee Contribution Tur 1 & Tur 11 12,027.78 2,948.95 0.00 0.00 0.00 0.00 10,085.00 0.00 212 Employee Contribution Tur 1 & Tur 11 12,027.78 2,5324.4 11,347.00 0.00 10,085.00 10,085.00 10,085.00 0.00 10,085.00 10,085.00 0.00 10,085.00 10,085.00 0.00 10,085.00 10,085.00 0.00 10,085.00 10,085.00 0.00 10,085.00 10,085.00 0.00 10,085.00 10,085.00 10,085.00 10,085.00 10,085.00 10,085.00 10,085.00 10,085.00 10,085.00 10,085.00 10,085.00 10,085.00 10,085.00 10,085.00 10,085.00 10,085.00 10,085.00 14,084.00 14,084.00 14,084.00 14,084.00 14,084.00 14,084.00 14,084.00 14,084.00 14,084.00 14,084.00 10,000.00 10,000.00 13,000.00 10,000.00 13,000.00 10,000.00 13,000.00 10,000.00 10,000.00 10,000.00 10,000.00 10,000.00 10,000.00 <td< td=""><td>122 Substitutes - Classified</td><td>3,104.63</td><td>0.00</td><td>10,000.00</td><td>0.00</td><td>10,000.00</td><td>0.00</td><td>10,000.00</td><td>10,000.00</td><td>0.00</td></td<>	122 Substitutes - Classified	3,104.63	0.00	10,000.00	0.00	10,000.00	0.00	10,000.00	10,000.00	0.00
212 Employee Contribution Pick-Up 9,068.8 6,230.65 10,715.00 0,001 10,085.00 10,085.00 30,811.00 30,801.00 31,800.00 30,900.00 61,296.00 60,01 30,900.00 30,900.00 30,900.00 30,900.00 31,800.00 30,900.00 31,800.00 30,900.00 31,800.00 30,900.00 31,800.00 30,900.00 31,800.00 30,900.00 31,800.00 30,900.00 31,800.00 31,800.00 31,800.00 31,800.00 31,800.00 31,800.00 31,800.00 31,800.00 31,800.00 31,800.00 31,800.00 31,800.00 31,800.00 31,800.00	132 Overtime - Classified	641.91	35.12	4,000.00	0.00	4,000.00	0.00	4,000.00	4,000.00	0.00
218 OPSRP Tier III 29.635.51 25.224.42 41,47.00 0.00 38.911.00 38.911.00 38.911.00 38.911.00 38.911.00 38.911.00 38.911.00 38.911.00 38.911.00 38.911.00 38.911.00 38.911.00 38.911.00 38.911.00 44.84.00 44.04	211 Employer Contribution Tier I & Tier II	12,027.76	2,948.95	0.00	0.00	0.00	0.00	0.00	0.00	0.00
20 Social Security Administration 11,974.57 10,330.92 13,682.00 0.00 14,084.00 0.00 7,767.00 0.00 7,767.00 0.00 7,767.00 0.00 7,767.00 0.00 7,767.00 0.00 7,767.00 0.00 7,767.00 0.00 7,767.00 0.00 7,767.00 0.00 7,767.00 0.00 7,767.00 0.00 7,767.00 0.00 0,767.00 0.00 0,000 0.00 0,000 0.00 0,000 0.00 0,000 0.00 0,000 0.00 0,000 0.00 0,000 0.00 0,000 0.00 0,000	212 Employee Contribution Pick-Up	9,006.86	6,230.65	10,715.00	0.00	10,085.00	0.00	10,085.00	10,085.00	0.00
211Workers' Compensation $6,325.2$ $3,232.4$ $8,217.0$ 0.00 $7,77.0$ 0.00 $7,77.0$ $7,77.0$ 0.00 $7,77.0$ 0.00 $7,77.0$ 0.00 $7,77.0$ 0.00	216 OPSRP Tier III	29,635.51	25,324.42	41,347.00	0.00	38,911.00	0.00	38,911.00	38,911.00	0.00
1 Classified Medical 57,221.78 51,964.08 75,420.00 60.00 61,296.00 61,296.00 61,296.00 61,296.00 60,00 22 Repairs and Maintenance Services 27,667.05 13,843.14 30,900.00 0.000 30,900.00 00,000 131,800.00 010 010,000.00 00,000 00,000 00,000.00 00,000 00,000.00 00,000 00,000.00 00,000 00,000.00 00,000 00,000 00,000.00 00,00	220 Social Security Administration	11,974.57	10,330.92	13,662.00	0.00	14,084.00	0.00	14,084.00	14,084.00	0.00
322Repairs and Maintenance Services $27,667.05$ $13,843.14$ $30,00.00$ 0.00 $30,00.00$ $30,90.00$ $30,90.00$ $30,90.00$ 0.00 325 Electricity $90,013.66$ $90,873.61$ $131,80.00$ 0.00 $131,80.00$ 0.00 $131,80.00$ 0.00 $131,80.00$ 0.00 $131,80.00$ 0.00 $131,80.00$ 0.00 $131,80.00$ 0.00 $100,00.00$ 0.00	231 Workers' Compensation	6,352.52	3,523.24	8,217.00	0.00	7,767.00	0.00	7,767.00	7,767.00	0.00
325Electricity99,013.6999,073.61131,80.000.00131,80.00131,80.00100,000.00100,000.000.00326Fuel58,732.4761,878.5089,100.000.00100,000.00100,000.00100,000.000.00329Other Properly Services5,457.168.005.466,700.000.007,000.007,000.007,000.007,000.000.00342Tarkel, Out of District2.030.0010,000.000.001,000.000.000.000.000.00351Telephone33,8016,714.4648,250.000.0056,000.0066,000.0066,000.000.00460Non-consumable Items4,834.242,025.725,400.000.006,000.006,000.006,000.000.00640Dues and Fees0.000.001,000.001,000.001,000.001,000.001,000.000.001,000.000.007Tarse and Licenses0.000.001,000.001,000.000.001,000.001,000.000,0000,0000,0007Carse Single Salaries23,649.6024,169.6324,713.000.002,000.000.002,000.000,0002,000.000,0000,0007Carse Single Salaries23,649.6024,169.6324,713.000.002,000.000,002,000.000,0002,000.000,0000,0000,0000,0000,0000,0000,0000,0000,0000,0000	241 Classified Medical	57,221.78	51,964.08	75,420.00	0.00	61,296.00	0.00	61,296.00	61,296.00	0.00
328Fuel58,732.4761,878.5069,100.00100,000.00100,000.00100,000.00100,000.000.00329Other Property Services5,457.168,005.466,700.000,007,000.007,000.007,000.000,00320Tavel, Out of District2.000.000.0000.000.000.000.000,0000.000,0000.00351Telephone433.80461.611,000.000.001,000.000.001,000.000.000.00410Consumable Supplies and Materials36.81.46016.714.46432.50.000.006.600.006.600.006.600.000.00460Non-consumable Items4.834.242.025.725.400.000.001.500.001.500.001.500.000.00670Taxes and Licenses0.000.001.000.000.001.500.001.500.001.500.000.007Care - Upkeep of Grounds Strse770.0002.000.000.002.5272.002.5272.002.5272.002.5072.000.00112Classified Salaries22.64.902.000.001.603.000.0001.636.000.002.000.000.000.00212Employee Contribution Pick-Up14.18.991.450.20.0011.636.000.001.636.000.006.314.000.000.00216OPSRP Tier III6.264.926.291.376.185.000.001.626.000.001.626.000.00	322 Repairs and Maintenance Services	27,667.05	13,843.14	30,900.00	0.00	30,900.00	0.00	30,900.00	30,900.00	0.00
329Other Property Services5.457.168.005.466.700.000.007.000.007.000.007.000.007.000.000.00342Travel, Out of District2.000.000.000.000.000.000.000.000.000.00351Telephone433.80461.101.000.000.001.000.000.001.000.000.000.00410Consumable Supplies and Materials38.614.6016.714.4648.250.000.0056.000.0056.000.0056.000.006.000.00400Non-consumable Items4.834.242.025.725.400.000.006.000.006.000.006.000.000.00400Dues and Fees0.000.001.000.000.001.000.000.001.000.000.001.000.000.0070Taxes and Licenses0.000.001.000.000.001.000.000.001.000.000.001.000.000.0070Taxes and Licenses0.002.4169.6324.713.000.002.052.000.002.000.002.000.000.0012Substitutes - Classified478.790.002.000.001.636.000.001.636.000.001.636.000.001.636.000.001.636.000.001.636.000.001.636.000.001.636.000.001.636.000.001.636.000.001.636.000.001.636.000.001.626.000.001.626.000.001.626.000.00	325 Electricity	99,013.69	90,873.61	131,800.00	0.00	131,800.00	0.00	131,800.00	131,800.00	0.00
342 Travel, Out of District 2.00 0.0	326 Fuel	58,732.47	61,878.50	89,100.00	0.00	100,000.00	0.00	100,000.00	100,000.00	0.00
351Telephone433.80461.101,000.000.001,000.001,000.001,000.001,000.000,000400Consumable Supplies and Materials38,61.4016,714.4648,25.000.0056,000.000.0056,000.006,000.006,000.000,000400Non-consumable Items4,834.242,025.725,400.000.006,000.006,000.006,000.006,000.006,000.000,000400Dues and Fees0.000.001,000.000.001,500.000,001,500.001,500.001,500.001,500.001,000.001,000.000,0007Taxes and Licenses0.000.001,000.000.001,000.000,001,000.000,0001,000.000,0001,000.000,0001,000.000,0001,000.000,0001,000.000,0001,000.000,0001,000.000,0001,000.000,0001,000.000,0001,000.000,0001,000.000,0001,000.000,0001,000.000,0001,000.000,0001,000.000,0001,000.000,0001,000.000,0000,0001,000.000,0000,0001,000.000,0001,000.000,0001,000.000,0001,000.000,000 <td>329 Other Property Services</td> <td>5,457.16</td> <td>8,005.46</td> <td>6,700.00</td> <td>0.00</td> <td>7,000.00</td> <td>0.00</td> <td>7,000.00</td> <td>7,000.00</td> <td>0.00</td>	329 Other Property Services	5,457.16	8,005.46	6,700.00	0.00	7,000.00	0.00	7,000.00	7,000.00	0.00
410 Consumable Supplies and Materials 38,814.60 16,714.46 48,250.00 56,000.00 56,000.00 56,000.00 6000.00	342 Travel, Out of District	2.00	0.00	0.00	0.00	0.00	0.00	0.00	0.00	0.00
40 Non-consumable Items 4,834.24 2,025.72 5,400.00 0.00 6,000.00 6,000.00 6,000.00 6,000.00 0,00 640 Dues and Fees 0.00 0.00 1,000.00 0.00 1,500.00 0.00 1,500.00 0,00 1,000.00 0.00 1,000.00 0.00 0,00 <t< td=""><td>351 Telephone</td><td>433.80</td><td>461.10</td><td>1,000.00</td><td>0.00</td><td>1,000.00</td><td>0.00</td><td>1,000.00</td><td>1,000.00</td><td>0.00</td></t<>	351 Telephone	433.80	461.10	1,000.00	0.00	1,000.00	0.00	1,000.00	1,000.00	0.00
640 Dues and Fees 0.00 0.00 1,000.00 0.00 1,500.00 1,500.00 1,500.00 1,500.00 0.00 670 Taxes and Licenses 0.00 0.00 1,000.00 0.00 1,500.00 1,500.00 1,500.00 1,500.00 0.00 Function 2543 Care - Upkeep of Grounds Srvs U	410 Consumable Supplies and Materials	38,614.60	16,714.46	48,250.00	0.00	56,000.00	0.00	56,000.00	56,000.00	0.00
670Taxes and Licenses0.000.001,000.001,000.001,000.001,000.001,000.000.00Function2543Care - Upkeep of Grounds Srvs112Classified Salaries23,649.0024,169.6324,713.000.5025,272.0025,272.0025,272.0025,272.000.50122Substitute - Classified478.790.002,000.000.002,000.002,000.002,000.000.00121Employee Contribution Pick-Up1,418.991,450.201,603.000.001,636.000.1,636.001,636.000.00126OPSRP Tier III6,264.926,291.376,185.000.006,314.006,314.006,314.000.00120Social Security Administration1,845.881,774.722,044.000.002,086.000.002,086.000.00121Idasified Medical11,382.4211,036.427,542.000.001,252.001,252.000.00122Repairs and Maintenance Services2,046.023,701.004,000.000,007,662.007,662.007,662.000,00123Repairs and Maintenance Services2,046.028,971.7512,400.000.0012,400.0012,400.0012,400.0012,400.0012,400.00124Rentals0.003,700.004,000.000.006,000.006,000.006,000.006,000.006,000.000,000	460 Non-consumable Items	4,834.24	2,025.72	5,400.00	0.00	6,000.00	0.00	6,000.00	6,000.00	0.00
Function2543Care - Upkeep of Grounds Srvs112Classified Salaries23,649.6024,169.6324,713.000.5025,272.000.5025,272.0025,272.000.50122Substitutes - Classified478.790.002,000.000.002,000.000.002,000.000.00121Employee Contribution Pick-Up1,418.991,450.201,603.000.001,636.000.001,636.001,636.000.00126OPSRP Tier III6,264.926,291.376,185.000.006,314.000.006,314.000.00120Social Security Administration1,845.881,774.722,044.000.002,086.000.002,086.000.00121Workers' Compensation959.08625.001,226.000.001,252.000.001,252.000.00123Workers' Compensation11,382.2411,036.427,542.000.007,662.000.007,662.007,662.000.00124Classified Medical11,382.2411,036.427,542.000.0012,400.000.0012,400.000.00125Repairs and Maintenance Services2,046.208,971.7512,400.000.0012,400.000.006,000.006,000.000.00124Rentals0.003,700.004,000.000.006,000.000.006,000.006,000.000,00125Rentals0.003,700.004,000.000.006,000.000.00 <td>640 Dues and Fees</td> <td>0.00</td> <td>0.00</td> <td>1,000.00</td> <td>0.00</td> <td>1,500.00</td> <td>0.00</td> <td>1,500.00</td> <td>1,500.00</td> <td>0.00</td>	640 Dues and Fees	0.00	0.00	1,000.00	0.00	1,500.00	0.00	1,500.00	1,500.00	0.00
112Classified Salaries23,649.6024,169.6324,713.000.5025,272.000.5025,272.0025,272.000.50122Substitutes - Classified478.790.002,000.000.002,000.000.002,000.000.002,000.000.00121Employee Contribution Pick-Up1,418.991,450.201,603.000.001,636.000.001,636.001,636.000.00126OPSRP Tier III6,264.926,291.376,185.000.006,314.000.006,314.006,314.000.00120Social Security Administration1,845.881,774.722,044.000.002,086.000.002,086.000.00121Workers' Compensation959.08625.001,226.000.001,252.000.001,252.000.00121Classified Medical11,382.2411,036.427,542.000.007,662.000.007,662.007,662.000.00122Repairs and Maintenance Services2,046.208,971.7512,400.000.0012,400.000.0012,400.000.0012,400.000.00123Rentals0.003,700.004,000.000.006,000.000.006,000.006,000.006,000.000.00	670 Taxes and Licenses	0.00	0.00	1,000.00	0.00	1,000.00	0.00	1,000.00	1,000.00	0.00
112Classified Salaries23,649.6024,169.6324,713.000.5025,272.000.5025,272.0025,272.000.50122Substitutes - Classified478.790.002,000.000.002,000.000.002,000.000.002,000.000.00121Employee Contribution Pick-Up1,418.991,450.201,603.000.001,636.000.001,636.001,636.000.00126OPSRP Tier III6,264.926,291.376,185.000.006,314.000.006,314.006,314.000.00120Social Security Administration1,845.881,774.722,044.000.002,086.000.002,086.000.00121Workers' Compensation959.08625.001,226.000.001,252.000.001,252.000.00121Classified Medical11,382.2411,036.427,542.000.007,662.000.007,662.007,662.000.00122Repairs and Maintenance Services2,046.208,971.7512,400.000.0012,400.000.0012,400.000.0012,400.000.00123Rentals0.003,700.004,000.000.006,000.000.006,000.006,000.006,000.000.00	Function 2543 Care - Upkeep of Grounds Srvs									
212Employee Contribution Pick-Up1,418.991,450.201,603.000.001,636.001,636.001,636.001,636.000.00216OPSRP Tier III6,264.926,291.376,185.000.006,314.000.006,314.006,314.000.00220Social Security Administration1,845.881,774.722,044.000.002,086.000.002,086.000.00231Workers' Compensation959.08625.001,226.000.001,252.000.001,252.001,252.000.00241Classified Medical11,382.2411,036.427,542.000.007,662.000.007,662.007,662.000.00322Repairs and Maintenance Services2,046.208,971.7512,400.000.0012,400.000.006,000.006,000.000.00324Rentals0.003,700.004,000.000.006,000.000.006,000.006,000.000.00		23,649.60	24,169.63	24,713.00	0.50	25,272.00	0.50	25,272.00	25,272.00	0.50
216OPSRP Tier III6,264.926,291.376,185.000.006,314.000.006,314.006,314.000.00220Social Security Administration1,845.881,774.722,044.000.002,086.000.002,086.002,086.000.00231Workers' Compensation959.08625.001,226.000.001,252.000.001,252.001,252.000.00241Classified Medical11,382.2411,036.427,542.000.007,662.000.007,662.007,662.000.00322Repairs and Maintenance Services2,046.208,971.7512,400.000.0012,400.000.0012,400.000.00324Rentals0.003,700.004,000.000.006,000.000.006,000.006,000.000.00	122 Substitutes - Classified	478.79	0.00	2,000.00	0.00	2,000.00	0.00	2,000.00	2,000.00	0.00
216OPSRP Tier III6,264.926,291.376,185.000.006,314.000.006,314.006,314.000.00220Social Security Administration1,845.881,774.722,044.000.002,086.000.002,086.002,086.000.00231Workers' Compensation959.08625.001,226.000.001,252.000.001,252.001,252.000.00241Classified Medical11,382.2411,036.427,542.000.007,662.000.007,662.007,662.000.00322Repairs and Maintenance Services2,046.208,971.7512,400.000.0012,400.000.0012,400.000.00324Rentals0.003,700.004,000.000.006,000.000.006,000.006,000.000.00	212 Employee Contribution Pick-Up	1,418.99	1,450.20	1,603.00	0.00	1,636.00	0.00	1,636.00	1,636.00	0.00
231Workers' Compensation959.08625.001,226.000.001,252.000.001,252.001,252.000.00241Classified Medical11,382.2411,036.427,542.000.007,662.000.007,662.007,662.000.00322Repairs and Maintenance Services2,046.208,971.7512,400.000.0012,400.0012,400.0012,400.000.00324Rentals0.003,700.004,000.000.006,000.006,000.006,000.000.00	216 OPSRP Tier III	6,264.92	6,291.37	6,185.00	0.00	6,314.00	0.00	6,314.00	6,314.00	0.00
241Classified Medical11,382.2411,036.427,542.000.007,662.000.007,662.000.00322Repairs and Maintenance Services2,046.208,971.7512,400.000.0012,400.000.0012,400.0012,400.000.00324Rentals0.003,700.004,000.000.006,000.006,000.006,000.006,000.000.00	220 Social Security Administration	1,845.88	1,774.72	2,044.00	0.00	2,086.00	0.00	2,086.00	2,086.00	0.00
322 Repairs and Maintenance Services 2,046.20 8,971.75 12,400.00 0.00 12,400.00 12,400.00 12,400.00 0.00 324 Rentals 0.00 3,700.00 4,000.00 0.00 6,000.00 6,000.00 6,000.00 0.00	231 Workers' Compensation	959.08	625.00	1,226.00	0.00	1,252.00	0.00	1,252.00	1,252.00	0.00
324 Rentals 0.00 3,700.00 4,000.00 0.00 6,000.00 6,000.00 6,000.00 0.00	241 Classified Medical	11,382.24	11,036.42	7,542.00	0.00	7,662.00	0.00	7,662.00	7,662.00	0.00
324 Rentals 0.00 3,700.00 4,000.00 0.00 6,000.00 6,000.00 6,000.00 0.00	322 Repairs and Maintenance Services									0.00
342 Travel, Out of District 485.00 185.00 600.00 0.00 600.00 0.00 600.00 600.00 0.00									6,000.00	
	342 Travel, Out of District	485.00	185.00	600.00	0.00	600.00	0.00	600.00	600.00	0.00

	Actual 1920	Actual 2021	Budget 2122	FTE 2122	Proposed 2223	Proposed FTE 2223	Approved 2223	Adopted 2223	Adopted FTE 2223
Fund 100 General Fund									
Function 2543 Care - Upkeep of Grounds Srvs									
351 Telephone	211.14	219.85	400.00	0.00	400.00	0.00	400.00	400.00	0.00
410 Consumable Supplies and Materials	9,606.52	6,724.51	12,350.00	0.00	16,000.00	0.00	16,000.00	16,000.00	0.00
413 Vehicle Repair Parts	0.00	0.00	600.00	0.00	1,000.00	0.00	1,000.00	1,000.00	0.00
460 Non-consumable Items	609.89	835.00	600.00	0.00	1,000.00	0.00	1,000.00	1,000.00	0.00
640 Dues and Fees	700.00	471.00	1,200.00	0.00	1,500.00	0.00	1,500.00	1,500.00	0.00
Function 2544 Maintenance									
112 Classified Salaries	61,880.52	78,688.87	82,990.00	1.94	88,090.00	1.94	88,090.00	88,090.00	1.94
114 Managerial - Classified	66,950.00	69,138.00	69,993.00	1.00	72,793.00	1.00	72,793.00	72,793.00	1.00
122 Substitutes - Classified	537.23	0.00	3,000.00	0.00	3,000.00	0.00	3,000.00	3,000.00	0.00
130 Additional Salary	600.00	600.00	600.00	0.00	600.00	0.00	600.00	600.00	0.00
141 Admin Opt Out Payment	4,434.50	7,321.90	0.00	0.00	0.00	0.00	0.00	0.00	0.00
212 Employee Contribution Pick-Up	7,751.00	9,118.10	9,455.00	0.00	9,870.00	0.00	9,870.00	9,870.00	0.00
216 OPSRP Tier III	33,944.98	39,557.44	36,482.00	0.00	38,079.00	0.00	38,079.00	38,079.00	0.00
220 Social Security Administration	10,281.74	11,840.48	12,055.00	0.00	12,584.00	0.00	12,584.00	12,584.00	0.00
231 Workers' Compensation	5,242.88	3,698.67	5,196.00	0.00	2,089.00	0.00	2,089.00	2,089.00	0.00
241 Classified Medical	19,779.64	20,422.98	30,468.00	0.00	38,901.00	0.00	38,901.00	38,901.00	0.00
243 Admin/Confidential Medical	5,497.27	4,958.48	15,907.00	0.00	6,915.00	0.00	6,915.00	6,915.00	0.00
322 Repairs and Maintenance Services	1,985.85	28,649.49	7,200.00	0.00	15,000.00	0.00	15,000.00	15,000.00	0.00
324 Rentals	200.00	393.61	2,100.00	0.00	2,100.00	0.00	2,100.00	2,100.00	0.00
325 Electricity	5,090.42	5,228.70	8,750.00	0.00	8,750.00	0.00	8,750.00	8,750.00	0.00
327 Water and Sewage	0.00	7,689.00	4,000.00	0.00	8,000.00	0.00	8,000.00	8,000.00	0.00
328 Garbage	5,366.55	3,373.77	13,500.00	0.00	13,500.00	0.00	13,500.00	13,500.00	0.00
329 Other Property Services	3,552.00	0.00	3,400.00	0.00	3,500.00	0.00	3,500.00	3,500.00	0.00
342 Travel, Out of District	80.04	734.72	1,100.00	0.00	1,100.00	0.00	1,100.00	1,100.00	0.00
351 Telephone	211.08	219.87	600.00	0.00	600.00	0.00	600.00	600.00	0.00
383 Architect/Engineer Services	0.00	0.00	10,000.00	0.00	10,000.00	0.00	10,000.00	10,000.00	0.00
389 Other Non-instructional Professional and Technical	0.00	0.00	1,050.00	0.00	3,000.00	0.00	3,000.00	3,000.00	0.00
410 Consumable Supplies and Materials	6,625.81	10,391.45	13,400.00	0.00	15,000.00	0.00	15,000.00	15,000.00	0.00
460 Non-consumable Items	8,263.10	2,551.31	7,200.00	0.00	10,000.00	0.00	10,000.00	10,000.00	0.00
480 Computer Hardware	209.00	0.00	0.00	0.00	0.00	0.00	0.00	0.00	0.00
640 Dues and Fees	598.00	243.00	750.00	0.00	1,500.00	0.00	1,500.00	1,500.00	0.00
653 Property Insurance Premiums	58,719.00	66,377.00	71,000.00	0.00	85,000.00	0.00	85,000.00	85,000.00	0.00

		Actual 1920	Actual 2021	Budget 2122	FTE 2122	Proposed 2223	Proposed FTE 2223	Approved 2223	Adopted 2223	Adopted FTE 2223
Fund 100) General Fund									
Function	2544 Maintenance									
	670 Taxes and Licenses	0.00	400.00	6,000.00	0.00	6,000.00	0.00	6,000.00	6,000.00	0.00
Function	2545 District Vehicles									
	322 Repairs and Maintenance Services	1,680.61	2,300.00	7,750.00	0.00	7,750.00	0.00	7,750.00	7,750.00	0.00
	410 Consumable Supplies and Materials	2,734.82	(13.50)	0.00	0.00	0.00	0.00	0.00	0.00	0.00
	411 Gasoline/Diesel	0.00	0.00	6,200.00	0.00	6,500.00	0.00	6,500.00	6,500.00	0.00
	412 Tires/Batteries	24.00	45.00	775.00	0.00	1,500.00	0.00	1,500.00	1,500.00	0.00
	413 Vehicle Repair Parts	433.68	4,922.36	5,150.00	0.00	5,000.00	0.00	5,000.00	5,000.00	0.00
	460 Non-consumable Items	0.00	205.70	0.00	0.00	0.00	0.00	0.00	0.00	0.00
	651 Liability Insurance	1,920.00	2,178.00	2,750.00	0.00	3,080.00	0.00	3,080.00	3,080.00	0.00
	653 Property Insurance Premiums	691.00	650.00	1,300.00	0.00	1,450.00	0.00	1,450.00	1,450.00	0.00
	670 Taxes and Licenses	0.00	850.50	0.00	0.00	0.00	0.00	0.00	0.00	0.00
Function	2546 Security Services									
	310 Instructional, Professional and Technical Service	0.00	0.00	1,200.00	0.00	1,200.00	0.00	1,200.00	1,200.00	0.00
	322 Repairs and Maintenance Services	496.34	44,240.71	1,150.00	0.00	2,050.00	0.00	2,050.00	2,050.00	0.00
	389 Other Non-instructional Professional and Technical	9,021.94	8,225.24	11,900.00	0.00	14,650.00	0.00	14,650.00	14,650.00	0.00
	410 Consumable Supplies and Materials	0.00	230.00	0.00	0.00	0.00	0.00	0.00	0.00	0.00
	460 Non-consumable Items	0.00	1,329.46	0.00	0.00	0.00	0.00	0.00	0.00	0.00
	470 Computer Software	1,532.63	1,578.61	2,000.00	0.00	3,800.00	0.00	3,800.00	3,800.00	0.00
Function	2552 Vehicle Operation Services									
	325 Electricity	2,968.37	1,328.65	4,600.00	0.00	4,600.00	0.00	4,600.00	4,600.00	0.00
	331 Reimbursable Student Transportation	338,267.57	232,287.61	524,500.00	0.00	400,000.00	0.00	400,000.00	400,000.00	0.00
	410 Consumable Supplies and Materials	794.93	0.00	0.00	0.00	0.00	0.00	0.00	0.00	0.00
Function	2553 Reimbursable Field Trips									
1 directori	331 Reimbursable Student Transportation	273.47	0.00	0.00	0.00	0.00	0.00	0.00	0.00	0.00
F										
Function	I. I	0.044.04	700.00	0.00	0.00	0.00	0.00	0.00	0.00	0.00
	331 Reimbursable Student Transportation	2,641.81	729.98	0.00	0.00	0.00	0.00	0.00	0.00	0.00
	332 Non-Reimbursable Student Transportation	19,031.94	17,026.00	54,500.00	0.00	54,500.00	0.00	54,500.00	54,500.00	0.00
Function	2558 Special Education Trans.									
	331 Reimbursable Student Transportation	170,704.37	47,265.28	405,575.00	0.00	200,000.00	0.00	200,000.00	200,000.00	0.00
Function	2559 Other Student Transportation									

		Actual 1920	Actual 2021	Budget 2122	FTE 2122	Proposed 2223	Proposed FTE 2223	Approved 2223	Adopted 2223	Adopted FTE 2223
Fund 100	0 General Fund									
Function	n 2559 Other Student Transportation									
Tunous.	331 Reimbursable Student Transportation	3,250.00	0.00	19,000.00	0.00	19,000.00	0.00	19,000.00	19,000.00	0.00
Traction		-,		- , -		-,		- ,	- ,	
Function		0.00	0.00	4 000 00	0.00	4 000 00	0.00	4 000 00	4 000 00	0.00
	410 Consumable Supplies and Materials	0.00	0.00	4,000.00	0.00	4,000.00	0.00	4,000.00	4,000.00	0.00
Function										
	353 Postage	302.10	0.00	1,700.00	0.00	1,700.00	0.00	1,700.00	1,700.00	0.00
Function	n 2640 Staff Services									
	233 PFMLI Paid Family& ML Insurance	0.00	0.00	3,891.00	0.00	3,891.00	0.00	3,891.00	3,891.00	0.00
	389 Other Non-instructional Professional and Technical	3,560.50	2,470.50	3,500.00	0.00	5,000.00	0.00	5,000.00	5,000.00	0.00
Function	n 2660 Technology Services									
i unode	112 Classified Salaries	52,049.45	53,044.00	0.00	0.00	4,000.00	0.00	4,000.00	4,000.00	0.00
	114 Managerial - Classified	0.00	0.00	61,337.00	1.00	78,317.00	0.88	78,317.00	78,317.00	0.88
	122 Substitutes - Classified	0.00	0.00	500.00	0.00	500.00	0.00	500.00	500.00	0.00
	130 Additional Salary	0.00	0.00	0.00	0.00	600.00	0.00	600.00	600.00	0.00
	133 Curriculum Contracts	3,253.00	1,508.00	1,538.00	0.00	1,592.00	0.00	1,592.00	1,592.00	0.00
	211 Employer Contribution Tier I & Tier II	17,074.99	16,933.16	16,107.00	0.00	16,574.00	0.00	16,574.00	16,574.00	0.00
	212 Employee Contribution Pick-Up	3,318.12	3,227.87	3,772.00	0.00	3,788.00	0.00	3,788.00	3,788.00	0.00
	216 OPSRP Tier III	387.76	196.31	356.00	0.00	187.00	0.00	187.00	187.00	0.00
	220 Social Security Administration	4,199.09	4,170.88	4,871.00	0.00	4,928.00	0.00	4,928.00	4,928.00	0.00
	231 Workers' Compensation	328.47	191.65	229.00	0.00	412.00	0.00	412.00	412.00	0.00
	241 Classified Medical	10,692.04	10,093.24	0.00	0.00	13,909.00	0.00	13,909.00	13,909.00	0.00
	243 Admin/Confidential Medical	0.00	0.00	15,879.00	0.00	0.00	0.00	0.00	0.00	0.00
	322 Repairs and Maintenance Services	660.00	0.00	5,300.00	0.00	5,300.00	0.00	5,300.00	5,300.00	0.00
	342 Travel, Out of District	0.00	0.00	525.00	0.00	525.00	0.00	525.00	525.00	0.00
	351 Telephone	5,023.62	4,391.88	6,400.00	0.00	6,400.00	0.00	6,400.00	6,400.00	0.00
	352 Telephone Data Processing	4,281.60	4,214.40	6,200.00	0.00	6,200.00	0.00	6,200.00	6,200.00	0.00
	389 Other Non-instructional Professional and Technical	0.00	0.00	0.00	0.00	12,000.00	0.00	12,000.00	12,000.00	0.00
	390 Other General Professional and Technological Servi	1,039.36	8,451.00	7,000.00	0.00	7,000.00	0.00	7,000.00	7,000.00	0.00
	410 Consumable Supplies and Materials	912.71	170.37	3,100.00	0.00	4,000.00	0.00	4,000.00	4,000.00	0.00
	460 Non-consumable Items	989.47	207.10	0.00	0.00	0.00	0.00	0.00	0.00	0.00
	470 Computer Software	66,023.73	66,687.25	78,575.00	0.00	75,500.00	0.00	75,500.00	75,500.00	0.00
	475 Computer NonConsumable	1,217.94	0.00	1,500.00	0.00	2,000.00	0.00	2,000.00	2,000.00	0.00

	Actual 1920	Actual 2021	Budget 2122	FTE 2122	Proposed 2223	Proposed FTE 2223	Approved 2223	Adopted 2223	Adopted FTE 2223
Fund 100 General Fund									
Function 2660 Technology Services									
480 Computer Hardware	7,750.47	39,666.10	4,750.00	0.00	5,000.00	0.00	5,000.00	5,000.00	0.00
640 Dues and Fees	107.76	0.00	2,000.00	0.00	2,000.00	0.00	2,000.00	2,000.00	0.00
Function 2700 Supplemental Retirement Prgm									
116 Supplemental Retirement Stipends	35,839.47	34,125.00	33,620.00	0.00	35,100.00	0.00	35,100.00	35,100.00	0.00
220 Social Security Administration	2,741.72	2,608.79	2,866.00	0.00	2,611.00	0.00	2,611.00	2,611.00	0.00
249 Retiree Medical	20,232.56	12,666.80	16,020.00	0.00	21,300.00	0.00	21,300.00	21,300.00	0.00
Function 5200 Transfers of Funds									
710 Fund Modifications	400,000.00	499,000.00	1,489,000.00	0.00	759,000.00	0.00	759,000.00	759,000.00	0.00
Function 6110 Operating Contingency									
810 Planned Reserve	0.00	0.00	226,987.00	0.00	233,991.00	0.00	233,991.00	233,991.00	0.00
Function 7000 Unappropriated Ending Fund Bal									
820 Reserved for Next Year	0.00	0.00	2,084,035.00	0.00	3,228,149.00	0.00	3,228,149.00	3,228,149.00	0.00
Total Fund 100 General Fund	10,173,539.32	10,056,293.68	15,149,390.00	87.59	15,920,675.00	88.35	15,920,675.00	15,920,675.00	88.35

	Actual 1920	Actual 2021	Budget 2122	FTE 2122	Proposed 2223	Proposed FTE 2223	Approved 2223	Adopted 2223	Adopted FTE 2223
Grand Totals:	10,173,539.32	10,056,293.68	15,149,390.00	87.59	15,920,675.00	88.35	15,920,675.00	15,920,675.00	88.35

This page left intentionally blank



SPECIAL REVENUE FUNDS

Special Revenue Funds – Grants and Reserves (Fund 200)

The district receives grant proceeds from a variety of federal, state, local and private sources, such as federal Title I funding, Lane County, and the Pleasant Hill Education Foundation.

Note: * Grant funds are rolled up to Fund 200 ** All or partial federal funding

Student Investment Account (Fund 201)

Implemented for the 2020-21 academic year, the Student Investment Account (SIA) is estimated to provide close to a \$500 million investment to Oregon school districts and eligible charter schools. The SIA is a non-competitive grant program aimed at meeting students' mental and behavioral health needs and increase academic achievement, including reducing academic disparities for students of color, students with disabilities, emerging bilingual students, students navigating poverty, homelessness and foster care, and other student groups that have historically experienced academic disparities.

*Chintimini Grant (Fund 204)

Funds awarded through the Oregon Community Foundation are used for after-school enrichment classes for elementary students and extended learning opportunities for high school students. Unspent balances are available for expenditure in future years.

*Youth Transition Program (Fund 206) **

The Youth Transition Program (YTP) is funded by the Oregon Department of Human Resources Vocational Rehabilitation Division.

The program is designed to provide work transition opportunities and job readiness training for minimally disabled students both in and out of school.

*Workforce Innovation and Opportunity Act (Fund 210) **

This grant is designed to help job seekers access employment, education training and support services to succeed in the labor market and also match employers with the skilled workers. Grant funding is authorized under the federal Workforce Innovation and Opportunity Act of 2014 and administered by Lane Workforce Partnership. The WIOA grant replaces the former WIA grant.

*Title I (Fund 211) **

Title I, Part A (Title I) of the Elementary and Secondary Education Act (ESEA) provides financial assistance to local educational agencies and schools with high numbers or high percentages of children from lowincome families to help ensure that all children meet challenging state academic standards. Federal funds are allocated through four statutory formulas that are based primarily on census poverty estimates and the cost of education in each state.

*IDEA (Fund 215) **

The Individuals with Disabilities Education Act (IDEA) is the federal education law that regulates special education by guaranteeing all children with disabilities access to a free and appropriate public education. Grant funding is available to supplement state and local funds in the provision of special education services.

*Title IIA: Teacher Quality (Fund 216) **

To increase the academic achievement of all students, the District receives Title IIA funds to improve teacher quality and ensure that all teachers are highly qualified. Funds may also be used to lower class size.

*Family Resource Grant (Fund 225) and United Way Grant (Fund 237)**

These grants are funded through Lane County Department of Children and Families to assist in serving youth and families of Pleasant Hill.

*My Future, My Choice (Fund 238)

Annually, the State of Oregon provides supplemental funds to support the delivery of a comprehensive sexuality education curriculum to middle school students.

*Operation Impact (Fund 241)

Grant awards and expenditures incurred to conduct the PHHS Operation Impact Conference are accounted for in this fund.

*Oregon Community Foundation Grant (Fund 242)

The Music Counts! Grant funds the purchase of sheet music and instruments for the District's elementary and high school music programs.

Preschool Program (Fund 244)

The preschool is operated as a self-sustaining program. Registration fees, preschool tuition and program costs are recorded in this fund.

*Outdoor School Measure 99 Fund (Fund 246)

State funds are provided through OSU Extension to support outdoor education for 5^{th} and 6^{th} grade students.

*High School Success Measure 98 Fund (Fund 247)

This ballot initiative was funded to stablish or expand programs in three specific areas: Dropout Prevention, Career & Technical Education and College and Career Readiness.

*Stanley R Smith Scholarship Fund (Fund 251)

College scholarships in the name of Stanley R Smith are awarded annually to the graduating senior member of the PHHS baseball team with the highest cumulative grade point average.

Student Activity Fund (Funds 270)

This special revenue fund accounts for student body activities at the district's two schools.

Insurance / Benefit Reserve (Fund 271)

This fund was established to account for the district's obligations related to the Public Employees Retirement System (PERS). Funds are reserved to reduce the impact of increases in PERS employer rates on the district. The fund is also used as a source of funding for unemployment obligations.

K-12 Enrichment Reserve (formerly Beyond High School Connections) (Fund 282)

This fund was established to help accomplish Oregon's education mission of 40-40-20: 100% of Oregon students receiving a high school diploma with 40 percent of all adult Oregonians having a bachelor's degree or higher, 40 percent having earned an associate's degree or post-secondary credential, and 20 percent having a high school diploma or the equivalent. Funds are used to provide opportunities for high school students outside of the high school schedule and beyond the high school campus.

Equipment Repair and Replacement Reserve (Fund 283)

Supported with annual transfers from the General Fund, this reserve funds the repair and replacement of district equipment and furniture.

Maintenance Reserve Fund (Fund 284)

This fund was established to build a progressive reserve account to support needed improvements for building and grounds maintenance. It includes an annual transfer from the General Fund.

Technology Reserve (Fund 286)

This fund was established as a reserve to support necessary technology upgrades and improvements and keep pace with advances in educational technology. It is funded with an annual transfer from the General Fund.

Instructional Materials Reserve (Fund 287)

This reserve accounts for the purchase of textbooks and other instructional materials for district schools. It is funded by an annual transfer from the General Fund.

Field Repair and Replacement Reserve (Fund 289)

This fund was established to build a progressive reserve account to fund regular maintenance for the track and artificial turf field and offset future replacement costs. Funding includes annual transfers from the General Fund and field rental income.

Pleasant Hill Education Foundation (Fund 290)

Grants awarded by the PHEF are accounted for in this fund. Founded in 1991, the PHEF provides funds to district schools for to support excellence in academics, arts and enrichment programs.

Nutrition Services Fund (Fund 299) **

The purpose of the district's food service program is to provide nutritious and affordable meals and to promote nutrition education.

The financial goal of the program is a break-even or better level of operation. Income is received from federal and state government reimbursements as well as student participation.

LANE COUNTY SD #1 PLEASANT HILL SCHOOL DISTRICT PLEASANT HILL, OR 97455

	Actual 1920	Actual 2021	Budget 2122	FTE 2122	Proposed 2223	Proposed FTE 2223	Approved 2223	Adopted 2223 Adop	ted FTE 2223
Fund 200 Special Revenue Funds									
1920 Contributions and Donations From Priva	0.00	0.00	137,770.00	0.00	156,800.00	0.00	156,800.00	156,800.00	0.00
2200 Restricted Revenue	0.00	0.00	23,000.00	0.00	33,000.00	0.00	33,000.00	33,000.00	0.00
3299 Other Restricted Grants-In-Aid	0.00	0.00	1,483,479.00	0.00	1,941,098.00	0.00	1,941,098.00	1,941,098.00	0.00
4500 Restricted Revenue From the Federal G	0.00	0.00	437,799.00	0.00	461,000.00	0.00	461,000.00	461,000.00	0.00
4501 Title I	0.00	0.00	247,457.00	0.00	217,500.00	0.00	217,500.00	217,500.00	0.00
4508 IDEA Grant	0.00	0.00	277,178.00	0.00	323,650.00	0.00	323,650.00	323,650.00	0.00
4516 Title IIA Class Size Reduction Grant	0.00	0.00	30,942.00	0.00	33,500.00	0.00	33,500.00	33,500.00	0.00
4517 Vocational Rehabilitation	0.00	0.00	25,665.00	0.00	28,000.00	0.00	28,000.00	28,000.00	0.00
5400 Resources - Beginning Fund Balance	0.00	0.00	36,431.00	0.00	13,400.00	0.00	13,400.00	13,400.00	0.00
Total Fund 200 Special Revenue Funds	0.00	0.00	2,699,721.00	0.00	3,207,948.00	0.00	3,207,948.00	3,207,948.00	0.00

	Actual 1920	Actual 2021	Budget 2122	FTE 2122	Proposed 2223	Proposed FTE 2223	Approved 2223	Adopted 2223 Adop	oted FTE 2223
Fund 201 School Improvement Fund									
3299 Other Restricted Grants-In-Aid 5400 Resources - Beginning Fund Balance	0.00 0.00	265,045.78 0.00	676,895.00 0.00	0.00 0.00	800,187.00 49,813.00	0.00 0.00	800,187.00 49,813.00	800,187.00 49,813.00	0.00 0.00
Total Fund 201 School Improvement Fund	0.00	265,045.78	676,895.00	0.00	850,000.00	0.00	850,000.00	850,000.00	0.00

	Actual 1920	Actual 2021	Budget 2122	FTE 2122	Proposed 2223	Proposed FTE 2223	Approved 2223	Adopted 2223 Adop	oted FTE 2223
Fund 204 Chintimini Grant									
1920 Contributions and Donations From Priva 5400 Resources - Beginning Fund Balance	8,333.00 6,572.06	3,750.00 10,687.22	0.00 0.00	0.00 0.00	0.00 0.00	0.00 0.00	0.00 0.00	0.00 0.00	0.00 0.00
Total Fund 204 Chintimini Grant	14,905.06	14,437.22	0.00	0.00	0.00	0.00	0.00	0.00	0.00

		Actual 1920	Actual 2021	Budget 2122	FTE 2122	Proposed 2223	Proposed FTE 2223	Approved 2223	Adopted 2223 Adop	oted FTE 2223
Fund 206 Yo	outh Transition Program Gra	int								
	Other Restricted Grants-In-Aid Resources - Beginning Fund Balance	22,194.43 0.00	19,543.28 (262.45)	0.00 0.00	0.00 0.00	0.00 0.00	0.00 0.00	0.00 0.00	0.00 0.00	0.00 0.00
Total Fund 206	Youth Transition Program Grant	22,194.43	19,280.83	0.00	0.00	0.00	0.00	0.00	0.00	0.00

		Actual 1920	Actual 2021	Budget 2122	FTE 2122	Proposed 2223	Proposed FTE 2223	Approved 2223	Adopted 2223 Adop	oted FTE 2223
Fund 210 W	orkforce Investment Act Gra	int								
4710	Workforce Investment Act	59,390.48	0.00	0.00	0.00	0.00	0.00	0.00	0.00	0.00
Total Fund 210	Workforce Investment Act Grant	59,390.48	0.00	0.00	0.00	0.00	0.00	0.00	0.00	0.00

	Actual 1920	Actual 2021	Budget 2122	FTE 2122	Proposed 2223	Proposed FTE 2223	Approved 2223	Adopted 2223 Adop	ted FTE 2223
Fund 211 Title I Grant									
4501 Title I	201,341.57	211,720.41	0.00	0.00	0.00	0.00	0.00	0.00	0.00
Total Fund 211 Title I Grant	201,341.57	211,720.41	0.00	0.00	0.00	0.00	0.00	0.00	0.00

	Actual 1920	Actual 2021	Budget 2122	FTE 2122	Proposed 2223	Proposed FTE 2223	Approved 2223	Adopted 2223 Adop	oted FTE 2223
Fund 215 IDEA Grant									
4508 IDEA Grant 5400 Resources - Beginning Fund Balance	256,936.60 (855.71)	216,176.56 (855.26)	0.00 0.00	0.00 0.00	0.00 0.00	0.00 0.00	0.00 0.00	0.00 0.00	0.00 0.00
Total Fund 215 IDEA Grant	256,080.89	215,321.30	0.00	0.00	0.00	0.00	0.00	0.00	0.00

	Actual 1920	Actual 2021	Budget 2122	FTE 2122	Proposed 2223	Proposed FTE 2223	Approved 2223	Adopted 2223 Adop	ted FTE 2223
Fund 216 Title IIA Grant									
4516 Title IIA Class Size Reduction Grant 5400 Resources - Beginning Fund Balance	25,033.17 (243.02)	19,996.33 2,477.61	0.00 0.00	0.00 0.00	0.00 0.00	0.00 0.00	0.00 0.00	0.00 0.00	0.00 0.00
Total Fund 216 Title IIA Grant	24,790.15	22,473.94	0.00	0.00	0.00	0.00	0.00	0.00	0.00

	Actual 1920	Actual 2021	Budget 2122	FTE 2122	Proposed 2223	Proposed FTE 2223	Approved 2223	Adopted 2223 Adop	oted FTE 2223
Fund 217 Perkins Grant									
4506 Vocational Ed Grant	7,232.36	3,465.25	0.00	0.00	0.00	0.00	0.00	0.00	0.00
Total Fund 217 Perkins Grant	7,232.36	3,465.25	0.00	0.00	0.00	0.00	0.00	0.00	0.00

		Actual 1920	Actual 2021	Budget 2122	FTE 2122	Proposed 2223	Proposed FTE 2223	Approved 2223	Adopted 2223 Adopt	ted FTE 2223
Fund 225 Fa	amily Resource Center Grant									
2225 Family Resource Center		9,108.81	2,393.84	0.00	0.00	0.00	0.00	0.00	0.00	0.00
Total Fund 225	Family Resource Center Grant	9,108.81	2,393.84	0.00	0.00	0.00	0.00	0.00	0.00	0.00

	Actual 1920	Actual 2021	Budget 2122	FTE 2122	Proposed 2223	Proposed FTE 2223	Approved 2223	Adopted 2223 Adop	oted FTE 2223
Fund 241 Operation Impact									
5400 Resources - Beginning Fund Balance	297.25	297.25	0.00	0.00	0.00	0.00	0.00	0.00	0.00
Total Fund 241 Operation Impact	297.25	297.25	0.00	0.00	0.00	0.00	0.00	0.00	0.00

		Actual 1920	Actual 2021	Budget 2122	FTE 2122	Proposed 2223	Proposed FTE 2223	Approved 2223	Adopted 2223 Adop	ited FTE 2223
Fund 242 O	Pregon Community Foundation	n Grant								
	Contributions and Donations From Priva Resources - Beginning Fund Balance	500.00 1,249.28	9,171.00 1,141.54	0.00 0.00	0.00 0.00	0.00 0.00	0.00 0.00	0.00 0.00	0.00 0.00	0.00 0.00
Total Fund 242	Oregon Community Foundation Grant	1,749.28	10,312.54	0.00	0.00	0.00	0.00	0.00	0.00	0.00

	Actual 1920	Actual 2021	Budget 2122	FTE 2122	Proposed 2223	Proposed FTE 2223	Approved 2223	Adopted 2223 Adop	ted FTE 2223
Fund 244 Preschool Program Fund									
1993 PreSchool Fees 5400 Resources - Beginning Fund Balance	46,851.83 28,349.39	40,331.30 18,347.31	68,820.00 0.00	0.00 0.00	72,940.00 0.00	0.00 0.00	72,940.00 0.00	72,940.00 0.00	0.00 0.00
Total Fund 244 Preschool Program Fund	75,201.22	58,678.61	68,820.00	0.00	72,940.00	0.00	72,940.00	72,940.00	0.00

		Actual 1920	Actual 2021	Budget 2122	FTE 2122	Proposed 2223	Proposed FTE 2223	Approved 2223	Adopted 2223 Adop	oted FTE 2223
Fund 246 O	outdoor School - 6th Grade									
	Other Restricted Grants-In-Aid Resources - Beginning Fund Balance	27,296.38 0.00	0.00 (134.04)	0.00 0.00	0.00 0.00	0.00 0.00	0.00 0.00	0.00 0.00	0.00 0.00	0.00 0.00
Total Fund 246	Outdoor School - 6th Grade	27,296.38	(134.04)	0.00	0.00	0.00	0.00	0.00	0.00	0.00

		Actual 1920	Actual 2021	Budget 2122	FTE 2122	Proposed 2223	Proposed FTE 2223	Approved 2223	Adopted 2223 Adopte	ed FTE 2223
Fund 247 H	S GRADUATION/COLLEGE	AND CAREER	READINESS	ACT						
	Other Restricted Grants-In-Aid Resources - Beginning Fund Balance	239,887.07 (850.96)	302,015.29 0.00	0.00 0.00	0.00 0.00	0.00 0.00	0.00 0.00	0.00 0.00	0.00 0.00	0.00 0.00
Total Fund 247	HS GRADUATION/COLLEGE AND CAREER READINESS ACT	239,036.11	302,015.29	0.00	0.00	0.00	0.00	0.00	0.00	0.00

		Actual 1920	Actual 2021	Budget 2122	FTE 2122	Proposed 2223	Proposed FTE 2223	Approved 2223	Adopted 2223 Adopted	ed FTE 2223
Fund 248 TI	TLE IV A Student Support &	Academic En	richment							
	Title IV Safe & Drug Free Schools Resources - Beginning Fund Balance	15,337.84 0.00	11,016.07 1,625.00	0.00 0.00	0.00 0.00	0.00 0.00	0.00 0.00	0.00 0.00	0.00 0.00	0.00 0.00
Total Fund 248	TITLE IV A Student Support & Academic Enrichment	15,337.84	12,641.07	0.00	0.00	0.00	0.00	0.00	0.00	0.00

	Actual 1920	Actual 2021	Budget 2122	FTE 2122	Proposed 2223	Proposed FTE 2223	Approved 2223	Adopted 2223 Adop	ted FTE 2223
Fund 249 TAP Gants									
3299 Other Restricted Grants-In-Aid 5400 Resources - Beginning Fund Balance	0.00 0.00	50,000.00 (12,500.00)	0.00 0.00	0.00 0.00	0.00 0.00	0.00 0.00	0.00 0.00	0.00 0.00	0.00 0.00
Total Fund 249 TAP Gants	0.00	37,500.00	0.00	0.00	0.00	0.00	0.00	0.00	0.00

		Actual 1920	Actual 2021	Budget 2122	FTE 2122	Proposed 2223	Proposed FTE 2223	Approved 2223	Adopted 2223 Adop	oted FTE 2223
Fund 251 S	tan Smith Scholarship Fund									
	Interest on Investments Resources - Beginning Fund Balance	23.72 7,187.31	0.00 6,211.03	0.00 0.00	0.00 0.00	0.00 0.00	0.00 0.00	0.00 0.00	0.00 0.00	0.00 0.00
Total Fund 251	Stan Smith Scholarship Fund	7,211.03	6,211.03	0.00	0.00	0.00	0.00	0.00	0.00	0.00

	Actual 1920	Actual 2021	Budget 2122	FTE 2122	Proposed 2223	Proposed FTE 2223	Approved 2223	Adopted 2223 Adopted 223 Adopted 223 Adopted 223 Adopted 223	oted FTE 2223
Fund 253 ESSER/CARES Fund									
4500 Restricted Revenue From the Federal G	0.00	329,935.98	0.00	0.00	0.00	0.00	0.00	0.00	0.00
Total Fund 253 ESSER/CARES Fund	0.00	329,935.98	0.00	0.00	0.00	0.00	0.00	0.00	0.00

	Actual 1920	Actual 2021	Budget 2122	FTE 2122	Proposed 2223	Proposed FTE 2223	Approved 2223	Adopted 2223 Adop	ted FTE 2223
Fund 270 Student Activity Fund									
1510 Interest on Investments 1790 Other Curricular Activities 5400 Resources - Beginning Fund Balance	234.89 167,845.10 193,951.56	78.49 52,441.18 192,171.09	400.00 360,000.00 190,000.00	0.00 0.00 0.00	400.00 250,000.00 211,000.00	0.00 0.00 0.00	400.00 250,000.00 211,000.00	400.00 250,000.00 211,000.00	0.00 0.00 0.00
Total Fund 270 Student Activity Fund	362,031.55	244,690.76	550,400.00	0.00	461,400.00	0.00	461,400.00	461,400.00	0.00

	Actual 1920	Actual 2021	Budget 2122	FTE 2122	Proposed 2223	Proposed FTE 2223	Approved 2223	Adopted 2223 Adopt	ted FTE 2223
Fund 271 Insurance/Benefit Reserve									
1990 Miscellaneous	0.00	862.74	0.00	0.00	0.00	0.00	0.00	0.00	0.00
5200 Interfund Transfers	0.00	30,000.00	220,000.00	0.00	150,000.00	0.00	150,000.00	150,000.00	0.00
5400 Resources - Beginning Fund Balance	367,866.22	64,014.61	82,572.00	0.00	275,000.00	0.00	275,000.00	275,000.00	0.00
Total Fund 271 Insurance/Benefit Reserve	367,866.22	94,877.35	302,572.00	0.00	425,000.00	0.00	425,000.00	425,000.00	0.00

		Actual 1920	Actual 2021	Budget 2122	FTE 2122	Proposed 2223	Proposed FTE 2223	Approved 2223	Adopted 2223 Adop	ted FTE 2223
Fund 282 K	-12 Enrichment Reserve (Be	yond H.S. Con	nections)							
	Interfund Transfers Resources - Beginning Fund Balance	0.00 12,291.03	0.00 12,291.03	5,000.00 10,191.00	0.00 0.00	5,000.00 13,500.00	0.00 0.00	5,000.00 13,500.00	5,000.00 13,500.00	0.00 0.00
Total Fund 282	K-12 Enrichment Reserve (Beyond H.S. Connections)	12,291.03	12,291.03	15,191.00	0.00	18,500.00	0.00	18,500.00	18,500.00	0.00

		Actual 1920	Actual 2021	Budget 2122	FTE 2122	Proposed 2223	Proposed FTE 2223	Approved 2223	Adopted 2223 Adop	red FTE 2223
Fund 283 Eq	uipment Repair and Repl. F	Reserve								
	nterfund Transfers Resources - Beginning Fund Balance	10,000.00 48,591.64	39,000.00 21,613.53	100,000.00 24,624.00	0.00 0.00	80,000.00 95,000.00	0.00 0.00	80,000.00 95,000.00	80,000.00 95,000.00	0.00 0.00
Total Fund 283	Equipment Repair and Repl. Reserve	58,591.64	60,613.53	124,624.00	0.00	175,000.00	0.00	175,000.00	175,000.00	0.00

		Actual 1920	Actual 2021	Budget 2122	FTE 2122	Proposed 2223	Proposed FTE 2223	Approved 2223	Adopted 2223 Adop	ed FTE 2223
Fund 284	Maintenance Reserve									
	5200 Interfund Transfers 5300 Sale of or Compensation for Loss of Fixe 5400 Resources - Beginning Fund Balance	160,000.00 0.00 157,418.71	275,000.00 325.60 68,388.34	320,000.00 0.00 183,586.00	0.00 0.00 0.00	150,000.00 0.00 360,000.00	0.00 0.00 0.00	150,000.00 0.00 360,000.00	150,000.00 0.00 360,000.00	0.00 0.00 0.00
Total Fund	284 Maintenance Reserve	317,418.71	343,713.94	503,586.00	0.00	510,000.00	0.00	510,000.00	510,000.00	0.00

	Actual 1920	Actual 2021	Budget 2122	FTE 2122	Proposed 2223	Proposed FTE 2223	Approved 2223	Adopted 2223 Ado	oted FTE 2223
Fund 286 Technology Reserve									
5200 Interfund Transfers 5400 Resources - Beginning Fund Balance	120,000.00 17,160.47	110,000.00 17,825.16	285,000.00 21,875.00	0.00 0.00	125,000.00 290,000.00	0.00 0.00	125,000.00 290,000.00	125,000.00 290,000.00	0.00 0.00
Total Fund 286 Technology Reserve	137,160.47	127,825.16	306,875.00	0.00	415,000.00	0.00	415,000.00	415,000.00	0.00

		Actual 1920	Actual 2021	Budget 2122	FTE 2122	Proposed 2223	Proposed FTE 2223	Approved 2223	Adopted 2223 Adop	ted FTE 2223
Fund 287 In	structional Materials Reserv	/e								
	Interfund Transfers Resources - Beginning Fund Balance	90,000.00 57,626.21	25,000.00 56,405.75	460,000.00 39,516.00	0.00 0.00	150,000.00 485,000.00	0.00 0.00	150,000.00 485,000.00	150,000.00 485,000.00	0.00 0.00
Total Fund 287	Instructional Materials Reserve	147,626.21	81,405.75	499,516.00	0.00	635,000.00	0.00	635,000.00	635,000.00	0.00

		Actual 1920	Actual 2021	Budget 2122	FTE 2122	Proposed 2223	Proposed FTE 2223	Approved 2223	Adopted 2223 Adop	ted FTE 2223
Fund 288 Ch	nambers Family Foundation	Fund								
5400	Resources - Beginning Fund Balance	27,582.42	0.00	0.00	0.00	0.00	0.00	0.00	0.00	0.00
Total Fund 288	Chambers Family Foundation Fund	27,582.42	0.00	0.00	0.00	0.00	0.00	0.00	0.00	0.00

		Actual 1920	Actual 2021	Budget 2122	FTE 2122	Proposed 2223	Proposed FTE 2223	Approved 2223	Adopted 2223 Adop	ted FTE 2223
Fund 289 Fi	eld Repair and Replacemen	t Reserve								
	Interfund Transfers Resources - Beginning Fund Balance	20,000.00 93,675.97	20,000.00 112,475.97	100,000.00 132,276.00	0.00 0.00	100,000.00 229,000.00	0.00 0.00	100,000.00 229,000.00	100,000.00 229,000.00	0.00 0.00
Total Fund 289	Field Repair and Replacement Reserve	113,675.97	132,475.97	232,276.00	0.00	329,000.00	0.00	329,000.00	329,000.00	0.00

		Actual 1920	Actual 2021	Budget 2122	FTE 2122	Proposed 2223	Proposed FTE 2223	Approved 2223	Adopted 2223 Adop	ited FTE 2223
Fund 290 P	PH Education Foundation Fun	d								
	Contributions and Donations From Priva Resources - Beginning Fund Balance	110,955.73 14,623.72	39,032.00 15,071.41	0.00 0.00	0.00 0.00	0.00 0.00	0.00 0.00	0.00 0.00	0.00 0.00	0.00 0.00
Total Fund 290	PH Education Foundation Fund	125,579.45	54,103.41	0.00	0.00	0.00	0.00	0.00	0.00	0.00

	Actual 1920	Actual 2021	Budget 2122	FTE 2122	Proposed 2223	Proposed FTE 2223	Approved 2223	Adopted 2223 Adop	ted FTE 2223
Fund 299 Nutrition Services Fund									
1611 Breakfast	24,008.60	0.00	44,000.00	0.00	44,000.00	0.00	44,000.00	44,000.00	0.00
1612 Lunch	47,622.50	0.00	85,000.00	0.00	85,000.00	0.00	85,000.00	85,000.00	0.00
1620 Daily Food Sales	5,554.82	423.79	10,000.00	0.00	10,000.00	0.00	10,000.00	10,000.00	0.00
1621 Daily Non-Reimbursable Sales - Tre	nt 27.00	0.00	0.00	0.00	0.00	0.00	0.00	0.00	0.00
1622 Daily Food Sales - PHES	1,318.15	0.00	1,000.00	0.00	1,000.00	0.00	1,000.00	1,000.00	0.00
1623 Daily Food Sales - PHHS	12,660.10	0.00	17,000.00	0.00	17,000.00	0.00	17,000.00	17,000.00	0.00
1624 Non Reimb Food Sales - Snacks	9,993.75	0.00	15,000.00	0.00	15,000.00	0.00	15,000.00	15,000.00	0.00
1625 Milk Sales - Non-reimbursable	3,469.50	0.00	6,500.00	0.00	6,500.00	0.00	6,500.00	6,500.00	0.00
1990 Miscellaneous	323.34	183.02	2,000.00	0.00	2,000.00	0.00	2,000.00	2,000.00	0.00
3102 State School Fund - School Lunch M	latcl 3,295.03	3,295.03	4,000.00	0.00	4,000.00	0.00	4,000.00	4,000.00	0.00
3299 Other Restricted Grants-In-Aid	10,638.74	2,269.72	7,000.00	0.00	7,000.00	0.00	7,000.00	7,000.00	0.00
4501 Title I	22,490.33	0.00	26,000.00	0.00	30,000.00	0.00	30,000.00	30,000.00	0.00
4503 SNP BREAKFAST	72,933.96	115,660.02	70,000.00	0.00	110,000.00	0.00	110,000.00	110,000.00	0.00
4504 SNP LUNCH	138,160.02	201,560.40	145,000.00	0.00	210,000.00	0.00	210,000.00	210,000.00	0.00
4900 Revenue for/on Behalf of the District	0.00	26,432.26	0.00	0.00	0.00	0.00	0.00	0.00	0.00
5200 Interfund Transfers	0.00	0.00	1,000.00	0.00	0.00	0.00	0.00	0.00	0.00
5400 Resources - Beginning Fund Balance	e 70,245.74	10,079.17	40,689.00	0.00	41,547.00	0.00	41,547.00	41,547.00	0.00
Total Fund 299 Nutrition Services Fund	422,741.58	359,903.41	474,189.00	0.00	583,047.00	0.00	583,047.00	583,047.00	0.00

	Actual 1920	Actual 2021	Budget 2122	FTE 2122	Proposed 2223	Proposed FTE 2223	Approved 2223	Adopted 2223 Ado	pted FTE 2223
Grand Totals:	3,053,738.11	3,023,496.61	6,454,665.00	0.00	7,682,835.00	0.00	7,682,835.00	7,682,835.00	0.00

LANE COUNTY SD #1 PLEASANT HILL SCHOOL DISTRICT PLEASANT HILL, OR 97455

	Actual 1920	Actual 2021	Budget 2122	FTE 2122	Proposed 2223	Proposed FTE 2223	Approved 2223	Adopted 2223	Adopted FTE 2223
Fund 200 Special Revenue Funds									
Function 1111 Primary, K-6									
111 Licensed Salaries	0.00	0.00	61,346.00	0.00	91,562.00	0.00	91,562.00	91,562.00	0.00
216 OPSRP Tier III	0.00	0.00	16,000.00	0.00	40,000.00	0.00	40,000.00	40,000.00	0.00
389 Other Non-instructional Professional and Technical	0.00	0.00	5,000.00	0.00	5,000.00	0.00	5,000.00	5,000.00	0.00
410 Consumable Supplies and Materials	0.00	0.00	40,000.00	0.00	36,400.00	0.00	36,400.00	36,400.00	0.00
460 Non-consumable Items	0.00	0.00	14,000.00	0.00	10,000.00	0.00	10,000.00	10,000.00	0.00
640 Dues and Fees	0.00	0.00	15,000.00	0.00	15,000.00	0.00	15,000.00	15,000.00	0.00
Function 1121 Middle/Junior High Programs									
111 Licensed Salaries	0.00	0.00	1,500.00	0.00	35,000.00	0.00	35,000.00	35,000.00	0.00
212 Employee Contribution Pick-Up	0.00	0.00	5,000.00	0.00	15,000.00	0.00	15,000.00	15,000.00	0.00
410 Consumable Supplies and Materials	0.00	0.00	1,500.00	0.00	1,500.00	0.00	1,500.00	1,500.00	0.00
Function 1122 Middle Schoo Extra-curricular									
130 Additional Salary	0.00	0.00	2,141.00	0.00	10,000.00	0.00	10,000.00	10,000.00	0.00
324 Rentals	0.00	0.00	14,000.00	0.00	15,000.00	0.00	15,000.00	15,000.00	0.00
330 Student Transportation Services	0.00	0.00	19,000.00	0.00	30,000.00	0.00	30,000.00	30,000.00	0.00
342 Travel, Out of District	0.00	0.00	10,000.00	0.00	10,000.00	0.00	10,000.00	10,000.00	0.00
389 Other Non-instructional Professional and Technical	0.00	0.00	4,000.00	0.00	4,000.00	0.00	4,000.00	4,000.00	0.00
410 Consumable Supplies and Materials	0.00	0.00	4,000.00	0.00	4,000.00	0.00	4,000.00	4,000.00	0.00
			.,		.,		.,	.,	
Function 1131 High School Programs	0.00	0.00	04040400	4.47	000 404 00	1.00	000 404 00	000 404 00	4.00
111 Licensed Salaries	0.00	0.00	242,194.00	4.17	260,464.00	4.00	260,464.00	260,464.00	4.00
211 Employer Contribution Tier I & Tier II	0.00	0.00	12,720.00	0.00	15,000.00	0.00	15,000.00	15,000.00	0.00
212 Employee Contribution Pick-Up	0.00	0.00	12,252.00	0.00	16,835.00	0.00	16,835.00	16,835.00	0.00
216 OPSRP Tier III	0.00	0.00	36,057.00	0.00	37,079.00	0.00	37,079.00	37,079.00	0.00
220 Social Security Administration	0.00	0.00	21,621.00	0.00	27,339.00	0.00	27,339.00	27,339.00	0.00
231 Workers' Compensation	0.00	0.00	733.00	0.00	1,114.00	0.00	1,114.00	1,114.00	0.00
244 Licensed Medical	0.00	0.00	64,848.00	0.00	59,596.00	0.00	59,596.00	59,596.00	0.00
410 Consumable Supplies and Materials	0.00	0.00	38,862.00	0.00	39,100.00	0.00	39,100.00	39,100.00	0.00
Function 1210 Prgs for the Talented & Gifted									
374 Other Tuition	0.00	0.00	10,000.00	0.00	10,000.00	0.00	10,000.00	10,000.00	0.00

		Actual 1920	Actual 2021	Budget 2122	FTE 2122	Proposed 2223	Proposed FTE 2223	Approved 2223	Adopted 2223	Adopted FTE 222
und 200	Special Revenue Funds									
	•									
	1210 Prgs for the Talented & Gifted									
	410 Consumable Supplies and Materials	0.00	0.00	3,837.00	0.00	3,800.00	0.00	3,800.00	3,800.00	0.0
Function	1220 Restrict Prog for Students w/Disabilities									
	410 Consumable Supplies and Materials	0.00	0.00	9,000.00	0.00	8,000.00	0.00	8,000.00	8,000.00	0.0
Function	1229 Other									
	233 PFMLI Paid Family& ML Insurance	0.00	0.00	1,907.00	0.00	0.00	0.00	0.00	0.00	0.0
Function	1250 Less Restrict Prg for Stu w/ Disabilities									
	112 Classified Salaries	0.00	0.00	109,743.00	4.44	127,399.00	4.44	127,399.00	127,399.00	4.4
	121 Substitutes - Licensed	0.00	0.00	500.00	0.00	1,000.00	0.00	1,000.00	1,000.00	0.0
	122 Substitutes - Classified	0.00	0.00	4,000.00	0.00	4,000.00	0.00	4,000.00	4,000.00	0.0
:	211 Employer Contribution Tier I & Tier II	0.00	0.00	12,000.00	0.00	7,179.00	0.00	7,179.00	7,179.00	0.0
:	212 Employee Contribution Pick-Up	0.00	0.00	7,500.00	0.00	6,642.00	0.00	6,642.00	6,642.00	0.0
:	216 OPSRP Tier III	0.00	0.00	20,000.00	0.00	19,303.00	0.00	19,303.00	19,303.00	0.
:	220 Social Security Administration	0.00	0.00	9,000.00	0.00	8,353.00	0.00	8,353.00	8,353.00	0.
:	231 Workers' Compensation	0.00	0.00	500.00	0.00	517.00	0.00	517.00	517.00	0.0
:	241 Classified Medical	0.00	0.00	81,935.00	0.00	123,548.00	0.00	123,548.00	123,548.00	0.0
Function	1272 Title I									
	111 Licensed Salaries	0.00	0.00	65,894.00	1.00	70,055.00	1.00	70,055.00	70,055.00	1.0
	112 Classified Salaries	0.00	0.00	38,364.00	1.63	45,209.00	1.63	45,209.00	45,209.00	1.6
	121 Substitutes - Licensed	0.00	0.00	2,500.00	0.00	2,300.00	0.00	2,300.00	2,300.00	0.0
	122 Substitutes - Classified	0.00	0.00	1,500.00	0.00	1,200.00	0.00	1,200.00	1,200.00	0.0
:	212 Employee Contribution Pick-Up	0.00	0.00	6,500.00	0.00	7,126.00	0.00	7,126.00	7,126.00	0.
:	216 OPSRP Tier III	0.00	0.00	25,545.00	0.00	27,495.00	0.00	27,495.00	27,495.00	0.0
:	220 Social Security Administration	0.00	0.00	8,281.00	0.00	9,086.00	0.00	9,086.00	9,086.00	0.
:	231 Workers' Compensation	0.00	0.00	692.00	0.00	751.00	0.00	751.00	751.00	0.0
:	241 Classified Medical	0.00	0.00	24,512.00	0.00	24,902.00	0.00	24,902.00	24,902.00	0.
:	244 Licensed Medical	0.00	0.00	16,212.00	0.00	16,452.00	0.00	16,452.00	16,452.00	0.
:	342 Travel, Out of District	0.00	0.00	5,000.00	0.00	22,496.00	0.00	22,496.00	22,496.00	0.
:	389 Other Non-instructional Professional and Technical	0.00	0.00	8,000.00	0.00	8,000.00	0.00	8,000.00	8,000.00	0.
	410 Consumable Supplies and Materials	0.00	0.00	15,769.00	0.00	12,000.00	0.00	12,000.00	12,000.00	0.
	640 Dues and Fees	0.00	0.00	3,000.00	0.00	5,000.00	0.00	5,000.00	5,000.00	0.0
Function	1430 High School									

Fund 200 Special Revenue Funds Function 1430 High School 111 Licensed Salaries 0.00 0.00 112 Classified Salaries 0.00 0.00 211 Employer Contribution Tier I & Tier II 0.00 0.00 212 Employee Contribution Pick-Up 0.00 0.00 216 OPSRP Tier III 0.00 0.00 220 Social Security Administration 0.00 0.00 231 Workers' Compensation 0.00 0.00 331 Reimbursable Student Transportation 0.00 0.00 212 Employee Contribution Pick-Up 0.00 0.00 2110 Attendance & Social Work Services 112 Classified Salaries 0.00 0.00 212 Employee Contribution Pick-Up 0.00 0.00 0.00 0.00 212 Employee Contribution Pick-Up 0.00 0.00 0.00 0.00 0.00 0.00 0.00 0.00 0.00 0.00 0.00 0.00							
111 Licensed Salaries 0.00 0.0 112 Classified Salaries 0.00 0.0 211 Employer Contribution Tier I & Tier II 0.00 0.0 212 Employee Contribution Pick-Up 0.00 0.0 216 OPSRP Tier III 0.00 0.0 220 Social Security Administration 0.00 0.0 231 Workers' Compensation 0.00 0.0 331 Reimbursable Student Transportation 0.00 0.0 Function 2110 Attendance & Social Work Services 112 Classified Salaries 0.00 0.0 212 Employee Contribution Pick-Up 0.00 0.0 212 Employee Contribution Pick-Up 0.00 0.0 212 Employee Contribution Pick-Up 0.00 0.0 216 OPSRP Tier III 0.00 0.0							
112Classified Salaries0.000.00211Employer Contribution Tier I & Tier II0.000.00212Employee Contribution Pick-Up0.000.00216OPSRP Tier III0.000.00220Social Security Administration0.000.00231Workers' Compensation0.000.00331Reimbursable Student Transportation0.000.00Function21102110Attendance & Social Work Services112Classified Salaries0.000.00216OPSRP Tier III0.000.00							
211Employer Contribution Tier I & Tier II0.000.0212Employee Contribution Pick-Up0.000.0216OPSRP Tier III0.000.0220Social Security Administration0.000.0231Workers' Compensation0.000.0331Reimbursable Student Transportation0.000.0Function2110Attendance & Social Work Services112Classified Salaries0.000.0216OPSRP Tier III0.000.0	2 0.00	0.00	46,474.00	0.00	46,474.00	46,474.00	0.00
212 Employee Contribution Pick-Up 0.00 0.00 216 OPSRP Tier III 0.00 0.00 220 Social Security Administration 0.00 0.00 231 Workers' Compensation 0.00 0.00 331 Reimbursable Student Transportation 0.00 0.00 Function 2110 Attendance & Social Work Services 112 Classified Salaries 0.00 0.00 212 Employee Contribution Pick-Up 0.00 0.00 216 OPSRP Tier III 0.00 0.00	0.00	0.00	20,000.00	0.00	20,000.00	20,000.00	0.00
216 OPSRP Tier III 0.00 0.00 220 Social Security Administration 0.00 0.00 231 Workers' Compensation 0.00 0.00 331 Reimbursable Student Transportation 0.00 0.00 Function 2110 Attendance & Social Work Services 112 Classified Salaries 0.00 0.00 212 Employee Contribution Pick-Up 0.00 0.00 216 OPSRP Tier III 0.00 0.00	0 0.00	0.00	1,224.00	0.00	1,224.00	1,224.00	0.00
220Social Security Administration0.000.0231Workers' Compensation0.000.0331Reimbursable Student Transportation0.000.0Function2110Attendance & Social Work Services112Classified Salaries0.000.0212Employee Contribution Pick-Up0.000.0216OPSRP Tier III0.000.0	0.00	0.00	2,400.00	0.00	2,400.00	2,400.00	0.00
231 Workers' Compensation 0.00 0.0 331 Reimbursable Student Transportation 0.00 0.0 Function 2110 Attendance & Social Work Services 0.00 0.0 112 Classified Salaries 0.00 0.00 0.0 212 Employee Contribution Pick-Up 0.00 0.0 216 OPSRP Tier III 0.00 0.0	0.00	0.00	9,250.00	0.00	9,250.00	9,250.00	0.00
331 Reimbursable Student Transportation 0.00 0.0 Function 2110 Attendance & Social Work Services 0.00 0.0 112 Classified Salaries 0.00 0.0 0.0 212 Employee Contribution Pick-Up 0.00 0.0 216 OPSRP Tier III 0.00 0.0	0.00	0.00	3,200.00	0.00	3,200.00	3,200.00	0.00
Function2110Attendance & Social Work Services112Classified Salaries0.000.0212Employee Contribution Pick-Up0.000.0216OPSRP Tier III0.000.0	0.00	0.00	400.00	0.00	400.00	400.00	0.00
112 Classified Salaries 0.00 0.0 212 Employee Contribution Pick-Up 0.00 0.0 216 OPSRP Tier III 0.00 0.0	0.00	0.00	10,000.00	0.00	10,000.00	10,000.00	0.00
112 Classified Salaries 0.00 0.0 212 Employee Contribution Pick-Up 0.00 0.0 216 OPSRP Tier III 0.00 0.0							
216 OPSRP Tier III 0.00 0.0	0 0.00	0.00	43,669.00	1.00	43,669.00	43,669.00	1.00
	0 0.00	0.00	2,620.00	0.00	2,620.00	2,620.00	0.00
220Social Security Administration0.000.0	0 0.00	0.00	10,109.00	0.00	10,109.00	10,109.00	0.00
	0 0.00	0.00	3,341.00	0.00	3,341.00	3,341.00	0.00
231 Workers' Compensation 0.00 0.0	0.00	0.00	147.00	0.00	147.00	147.00	0.00
243 Admin/Confidential Medical 0.00 0.0	0 0.00	0.00	15,823.00	0.00	15,823.00	15,823.00	0.00
389 Other Non-instructional Professional and Technical 0.00 0.0	0 75,000.00	0.00	0.00	0.00	0.00	0.00	0.00
Function 2126 Placement Services							
112 Classified Salaries 0.00 0.0	0 17,722.00	0.25	11,825.00	0.25	11,825.00	11,825.00	0.25
211 Employer Contribution Tier I & Tier II 0.00 0.0	0 3,206.00	0.00	3,105.00	0.00	3,105.00	3,105.00	0.00
212 Employee Contribution Pick-Up 0.00 0.0	0 687.00	0.00	709.00	0.00	709.00	709.00	0.00
220 Social Security Administration 0.00 0.0	0 876.00	0.00	905.00	0.00	905.00	905.00	0.00
231 Workers' Compensation 0.00 0.0	0 42.00	0.00	68.00	0.00	68.00	68.00	0.00
241 Classified Medical 0.00 0.0	0 3,771.00	0.00	3,771.00	0.00	3,771.00	3,771.00	0.00
342 Travel, Out of District 0.00 0.0	0 2,181.00	0.00	2,504.00	0.00	2,504.00	2,504.00	0.00
410 Consumable Supplies and Materials 0.00 0.0	0 700.00	0.00	700.00	0.00	700.00	700.00	0.00
Function 2134 Nurse Services							
113 Administrators 0.00 0.0	0 65,000.00	1.00	0.00	0.00	0.00	0.00	0.00
114 Managerial - Classified 0.00 0.0	0 0.00	0.00	59,358.00	1.00	59,358.00	59,358.00	1.00
212 Employee Contribution Pick-Up 0.00 0.0	0 3,900.00	0.00	3,561.00	0.00	3,561.00	3,561.00	0.00
216 OPSRP Tier III 0.00 0.0	0 15,048.00	0.00	13,741.00	0.00	13,741.00	13,741.00	0.00
220 Social Security Administration 0.00 0.0		2.50	. 5,7 11.00				

	Actual 1920	Actual 2021	Budget 2122	FTE 2122	Proposed 2223	Proposed FTE 2223	Approved 2223	Adopted 2223	Adopted FTE 2223
Fund 200 Special Revenue Funds									
Function 2134 Nurse Services									
231 Workers' Compensation	0.00	0.00	142.00	0.00	142.00	0.00	142.00	142.00	0.00
243 Admin/Confidential Medical	0.00	0.00	15,830.00	0.00	15,873.00	0.00	15,873.00	15,873.00	0.00
Function 2140 Psychological Services									
389 Other Non-instructional Professional and Technical	0.00	0.00	100,000.00	0.00	100,000.00	0.00	100,000.00	100,000.00	0.00
Eurotion 2100 Convice Direction Student Sun Stud									
Function 2190 Service Direction, Student Sup Srvs 113 Administrators	0.00	0.00	42,018.00	0.50	45,000.00	0.50	45,000.00	45,000.00	0.50
130 Additional Salary	0.00	0.00	42,010.00	0.00	40,000.00	0.00	300.00	300.00	0.00
212 Employee Contribution Pick-Up	0.00	0.00	2,521.00	0.00	2,718.00	0.00	2,718.00	2,718.00	0.00
216 OPSRP Tier III	0.00	0.00	9,727.00	0.00	10,487.00	0.00	10,487.00	10,487.00	0.00
220 Social Security Administration	0.00	0.00	3,214.00	0.00	3,465.00	0.00	3,465.00	3,465.00	0.00
231 Workers' Compensation	0.00	0.00	142.00	0.00	274.00	0.00	274.00	274.00	0.00
243 Admin/Confidential Medical	0.00	0.00	9,253.00	0.00	9,378.00	0.00	9,378.00	9,378.00	0.00
Function 2240 Instructional Staff Development									
112 Classified Salaries	0.00	0.00	0.00	0.00	54,186.00	1.00	54,186.00	54,186.00	1.00
133 Curriculum Contracts	0.00	0.00	9,000.00	0.00	0.00	0.00	0.00	0.00	0.00
212 Employee Contribution Pick-Up	0.00	0.00	0.00	0.00	3,251.00	0.00	3,251.00	3,251.00	0.00
212 OPSRP Tier III	0.00	0.00	3,000.00	0.00	12,544.00	0.00	12,544.00	12,544.00	0.00
220 Social Security Administration	0.00	0.00	0.00	0.00	4,145.00	0.00	4,145.00	4,145.00	0.00
231 Workers' Compensation	0.00	0.00	0.00	0.00	147.00	0.00	147.00	147.00	0.00
243 Admin/Confidential Medical	0.00	0.00	0.00	0.00	15,856.00	0.00	15,856.00	15,856.00	0.00
342 Travel, Out of District	0.00	0.00	19,639.00	0.00	10,000.00	0.00	10,000.00	10,000.00	0.00
389 Other Non-instructional Professional and Technical	0.00	0.00	55,000.00	0.00	75,000.00	0.00	75,000.00	75,000.00	0.00
410 Consumable Supplies and Materials	0.00	0.00	20,000.00	0.00	17,000.00	0.00	17,000.00	17,000.00	0.00
Function 2542 Care -Upkeep of Buildings Srvs									
389 Other Non-instructional Professional and Technical	0.00	0.00	19,000.00	0.00	19,000.00	0.00	19,000.00	19,000.00	0.00
	0.00	0.00	13,000.00	0.00	19,000.00	0.00	13,000.00	19,000.00	0.00
Function 2544 Maintenance									
530 Improvements Other Than Buildings	0.00	0.00	600,000.00	0.00	0.00	0.00	0.00	0.00	0.00
Function 2546 Security Services									
460 Non-consumable Items	0.00	0.00	5,832.00	0.00	20,000.00	0.00	20,000.00	20,000.00	0.00
Function 2640 Staff Services									

	Actual 1920	Actual 2021	Budget 2122	FTE 2122	Proposed 2223	Proposed FTE 2223	Approved 2223	Adopted 2223	Adopted FTE 2223
Fund 200 Special Revenue Funds									
Function 2640 Staff Services									
233 PFMLI Paid Family& ML Insurance	0.00	0.00	841.00	0.00	0.00	0.00	0.00	0.00	0.00
Function 2660 Technology Services									
112 Classified Salaries	0.00	0.00	54,642.00	1.00	47,775.00	0.88	47,775.00	47,775.00	0.88
114 Managerial - Classified	0.00	0.00	0.00	0.00	8,331.00	0.13	8,331.00	8,331.00	0.13
211 Employer Contribution Tier I & Tier II	0.00	0.00	0.00	0.00	2,188.00	0.00	2,188.00	2,188.00	0.00
212 Employee Contribution Pick-Up	0.00	0.00	2,918.00	0.00	3,367.00	0.00	3,367.00	3,367.00	0.00
216 OPSRP Tier III	0.00	0.00	11,261.00	0.00	11,060.00	0.00	11,060.00	11,060.00	0.00
220 Social Security Administration	0.00	0.00	3,721.00	0.00	4,292.00	0.00	4,292.00	4,292.00	0.00
231 Workers' Compensation	0.00	0.00	174.00	0.00	147.00	0.00	147.00	147.00	0.00
241 Classified Medical	0.00	0.00	15,085.00	0.00	13,408.00	0.00	13,408.00	13,408.00	0.00
243 Admin/Confidential Medical	0.00	0.00	0.00	0.00	1,987.00	0.00	1,987.00	1,987.00	0.00
389 Other Non-instructional Professional and Technica	0.00	0.00	12,000.00	0.00	12,000.00	0.00	12,000.00	12,000.00	0.00
470 Computer Software	0.00	0.00	113,000.00	0.00	200,000.00	0.00	200,000.00	200,000.00	0.00
480 Computer Hardware	0.00	0.00	15,000.00	0.00	112,000.00	0.00	112,000.00	112,000.00	0.00
Function 3190 Other Food Services									
233 PFMLI Paid Family& ML Insurance	0.00	0.00	380.00	0.00	0.00	0.00	0.00	0.00	0.00
Function 3300 Community Services									
374 Other Tuition	0.00	0.00	6,280.00	0.00	6,380.00	0.00	6,380.00	6,380.00	0.00
410 Consumable Supplies and Materials	0.00	0.00	10,830.00	0.00	10,000.00	0.00	10,000.00	10,000.00	0.00
Function 3310 Direction of Community Srvs Act.									
112 Classified Salaries	0.00	0.00	9,200.00	0.00	9,500.00	0.00	9,500.00	9,500.00	0.00
220 Social Security Administration	0.00	0.00	1,000.00	0.00	1,000.00	0.00	1,000.00	1,000.00	0.00
410 Consumable Supplies and Materials	0.00	0.00	2,500.00	0.00	2,500.00	0.00	2,500.00	2,500.00	0.00
Function 4150 Building Acquisition, Construction	Improvem								
520 Buildings Acquisition	0.00	0.00	200,000.00	0.00	200,000.00	0.00	200,000.00	200,000.00	0.00
530 Improvements Other Than Buildings	0.00	0.00	0.00	0.00	519,000.00	0.00	519,000.00	519,000.00	0.00
Total Fund 200 Special Revenue Funds	0.00	0.00	2,699,721.00	13.98	3,207,948.00	15.81	3,207,948.00	3,207,948.00	15.81

Fund 201 School Improvement Fund Function 1111 Likanest Salaries 0.00 0.00 55.833.00 1.00 64.854.00		Actual 1920	Actual 2021	Budget 2122	FTE 2122	Proposed 2223	Proposed FTE 2223	Approved 2223	Adopted 2223	Adopted FTE 2223
111 Losened Stating 0.00 0.00 56.83.00 1.00 64.48.00 64.48.00 64.48.00 64.48.00 112 Classind Stating 0.00 0.00 36.896.00 1.03 43.306.00 43.306.00 43.306.00 43.306.00 43.306.00 43.306.00 43.306.00 43.306.00 44.87.00 45.87.00 <th>Fund 201 School Improvement Fund</th> <th></th> <th></th> <th></th> <th></th> <th></th> <th></th> <th></th> <th></th> <th></th>	Fund 201 School Improvement Fund									
III Lensaed Statistics 0.00 0.00 55,83.00 1.00 64,484.00 64,484.00 64,484.00 64,484.00 64,484.00 64,484.00 64,484.00 64,484.00 64,484.00 64,884.00 </td <td>Function 1111 Primary, K-6</td> <td></td> <td></td> <td></td> <td></td> <td></td> <td></td> <td></td> <td></td> <td></td>	Function 1111 Primary, K-6									
211 Employee Contribution Fle1 & Tier II 0.00 0.00 5.946.00 0.00 5.936.00 6.947.00 6.047.00 6.947.00 </td <td></td> <td>0.00</td> <td>0.00</td> <td>55,833.00</td> <td>1.00</td> <td>64,484.00</td> <td>1.00</td> <td>64,484.00</td> <td>64,484.00</td> <td>1.00</td>		0.00	0.00	55,833.00	1.00	64,484.00	1.00	64,484.00	64,484.00	1.00
12Employee Contribution Pick-Up0000.0005.594.000.0006.467.000.6467.006.467.006.467.000.000210Ober Pire III0.000.00021.23.000.0019.718.000.008.24.50.008.24.50.008.24.50.008.24.50.008.24.50.008.24.50.008.24.50.008.24.50.008.24.50.008.24.50.0016.45.20.0	112 Classified Salaries	0.00	0.00	35,895.00	1.63	43,305.00	1.63	43,305.00	43,305.00	1.63
212 Employee Contribution Pick-Up 00 0.00 5.94.00 0.00 6.467.00	211 Employer Contribution Tier I & Tier II	0.00	0.00	0.00	0.00	5,936.00	0.00	5,936.00	5,936.00	0.00
20Social Security Administration0.000.007.017.000.008.245.000.008.245.000.008.245.000.008.245.000.006.225.900.225.90.000.225.90.000.225.90.000.225.90.000.225.90.000.225.90.000.225.90.000.006.215.000.225.90.000.006.215.000.225.90.000.006.215.000.225.90.000.006.215.000.225.90.000.006.215.000.006.215.000.006.215.000.006.215.000.006.215.000.006.215.000.006.215.000.006.215.000.006.215.000.006.215.000.006.215.000.006.215.000.006.215.000.006.215.000.006.215.000.000.000.000.000.000		0.00	0.00	5,504.00	0.00	6,467.00	0.00	6,467.00	6,467.00	0.00
21 Worken' Compensation 0.00 0.00 94400 0.00 24,9200 2	216 OPSRP Tier III	0.00	0.00	21,235.00	0.00	19,719.00	0.00	19,719.00	19,719.00	0.00
241 Classified Medical 0.00 0.00 24.512.00 0.00 24.902.00<	220 Social Security Administration	0.00	0.00	7,017.00	0.00	8,245.00	0.00	8,245.00	8,245.00	0.00
244Learned Medical0.000.0016,212000.0016,452000.0016,4520016,4510016,4520016,4510016,45100 <td>231 Workers' Compensation</td> <td>0.00</td> <td>0.00</td> <td>344.00</td> <td>0.00</td> <td>688.00</td> <td>0.00</td> <td>688.00</td> <td>688.00</td> <td>0.00</td>	231 Workers' Compensation	0.00	0.00	344.00	0.00	688.00	0.00	688.00	688.00	0.00
Function 1131 High School Programs 112 Classified Selaries 0.00 0.00 19,328.00 0.88 22.289.00 22.289.00 22.289.00 22.289.00 22.289.00 22.289.00 1.337.00 0.00 1.337.00 0.00 1.337.00 0.00 1.337.00 0.00 1.337.00 0.00 1.337.00 0.00 1.337.00 0.00 1.337.00 0.00 1.337.00 0.00 1.337.00 0.00 1.337.00 0.00 1.337.00 0.00 1.337.00 0.00 1.337.00 0.00 1.337.00 0.00 1.337.00 0.00 1.337.00 0.00 1.349.00 0.00 1.46.00 0.00 1.46.00 0.00 1.46.00 0.00 1.46.00 0.00 1.46.00 0.00 1.46.00 0.00 1.3499.00 0.00 1.3499.00 0.00 1.3499.00 0.00 1.3499.00 0.00 1.3499.00 0.00 1.46.00 0.00 1.3499.00 1.00 0.00 1.3499.00 0.00 1.3499.00 1.00 <t< td=""><td>241 Classified Medical</td><td>0.00</td><td>0.00</td><td>24,512.00</td><td>0.00</td><td>24,902.00</td><td>0.00</td><td>24,902.00</td><td>24,902.00</td><td>0.00</td></t<>	241 Classified Medical	0.00	0.00	24,512.00	0.00	24,902.00	0.00	24,902.00	24,902.00	0.00
Integration 0.00 0.00 19,328.00 0.88 22,289.00 0.88 22,289.00 22,289.00 22,289.00 22,289.00 22,289.00 22,289.00 22,289.00 22,289.00 1,337.00 1,030.00 1,000 1,000 1,000 1,000 1,000 1,000 1,000 1,000 1,000 1,000 1,000 1,000 1,000 3,000 1,000 1,339.00 1,000 1,339.00 1,339.00 1,339.00 1,339.00 1,339.00 1,000 <	244 Licensed Medical	0.00	0.00	16,212.00	0.00	16,452.00	0.00	16,452.00	16,452.00	0.00
112 Classified Salaries 0.00 0.00 19,328.00 0.88 22,289.00 0.88 22,289.00 22,289.00 22,289.00 22,289.00 22,289.00 22,289.00 22,289.00 22,289.00 1,337.00 1,337.00 1,037.00 1,037.00 1,037.00 1,037.00 1,037.00 1,037.00 1,000 1,000 1,000 1,000 1,000 1,000 1,000 1,000 1,000 1,000 1,000 1,000 1,000 1,000 1,000 1,000 1,000 0,000 1,000 0,000 1,000 0,000 1,000 0,000 1,000 0,000 1,000 0,000 1,000 0,000 1,000 0,000 1,000 0,000 1,000 0,000 1,000 0,000 1,000 0,000 1,000 0,000 1,000 0,000 1,000 0,000 0,000 1,000 0,000 1,000 0,000 1,000 0,000 0,000 0,000 0,000 0,000 0,000 0,000 1,000 0,000	Function 1131 High School Programs									
216 OPSRP Tier III 0.00 0.00 4.475.00 0.00 5,160.00 5,160.00 5,160.00 5,160.00 0.00 220 Social Security Administration 0.00 0.00 1,479.00 0.00 1,705.00 0.00 1,705.00 1,715.00 1,715.00 1,715.00 1,715.00 1,715.00 1,715.00 1,715.00 1,715.00 1,715.00 1,715.00 1,715.00 1,715.00	5 5	0.00	0.00	19,328.00	0.88	22,289.00	0.88	22,289.00	22,289.00	0.88
200 Social Security Administration 0.00 0.00 1.479.00 0.00 1.705.00	212 Employee Contribution Pick-Up	0.00	0.00	1,160.00	0.00	1,337.00	0.00	1,337.00	1,337.00	0.00
21 Workers' Compensation 0.00 0.00 79.00 0.00 146.00 0.00 146.00 0.00 241 Classified Medical 0.00 0.00 13,199.00 0.00 13,499.00 0.00 13,499.00 0.00 13,499.00 0.00 13,499.00 0.00 13,499.00 0.00 13,499.00 0.00 13,499.00 103,053.00 109,400.00 2.00 174,204.00 174,204.00 174,204.00 174,204.00 174,204.00 174,204.00 174,204.00 174,204.00 174,204.00 103,053.00 0.00 38,880.00 1.69 45,052.00 169 45,052.00 45,052.00 45,052.00 16,09 0.00 100 16,01 100 13,399.00 0.00 13,399.00 0.00 13,399.00 100,00 13,399.00 100,00 13,399.00 100,00 13,399.00 100,00 13,399.00 100,00 13,399.00 100,00 13,399.00 100,00 13,399.00 100,00 13,399.00 100,00 13,399.00 100,00 13,399.00	216 OPSRP Tier III	0.00	0.00	4,475.00	0.00	5,160.00	0.00	5,160.00	5,160.00	0.00
21 Classified Medical 0.00 0.00 13,199.00 0.00 13,499.00 14,505.00 14,505.00 16,701.00 14,505.00 16,701.00 13,399.00 13,399.00 13,399.00 13,399.00 13,399.00 13,399.00 13,399.00 13,399.00 13,399.00 13,399.00 13,399.00 13,399.00 13,399.00 13,399.00 13,399.00 13,399.00 13,399.00 13,399.00 10,00 13,399.00 10,00 13,399.00	220 Social Security Administration	0.00	0.00	1,479.00	0.00	1,705.00	0.00	1,705.00	1,705.00	0.00
Function 1250 Less Restrict Prg for Stu w/ Disabilities 111 Licensed Salaries 0.00 103,053.00 109,400.00 2.00 174,204.00 3.00 174,204.00 3.00 174,204.00 3.00 174,204.00 3.00 174,204.00 3.00 174,204.00 3.00 174,204.00 3.00 174,204.00 3.00 174,204.00 3.00 174,204.00 3.00 174,204.00 3.00 174,204.00 3.00 174,204.00 3.00 174,204.00 3.00 174,204.00 3.00 174,204.00 3.00 174,204.00 3.00 174,204.00 3.00 169 45,052.00 45,052.00 45,052.00 45,052.00 45,052.00 45,052.00 45,052.00 45,052.00 45,052.00 45,052.00 45,052.00 45,052.00 45,052.00 45,052.00 45,052.00 45,052.00 45,052.00 45,052.00 45,052.00 45,131.00 40,00 45,131.00 45,131.00 45,131.00 45,131.00 45,131.00 45,131.00 45,131.00 40,00 45,131.00 40,00	231 Workers' Compensation	0.00	0.00	79.00	0.00	146.00	0.00	146.00	146.00	0.00
111 Licensed Salaries 0.00 103,053.00 109,400.00 2.00 174,204.00 3.00 174,204.00 3.00 112 Classified Salaries 0.00 0.00 38,880.00 1.69 45,052.00 1.69 45,052.00 45,052.00 1.69 211 Employer Contribution Tier I & Tier II 0.00 0.00 0.00 5,408.00 0.00 5,408.00 0.00 13,399.00 0.00 16,701.00 16,701.00 16,701.00 16,701.00 16,701.00 16,701.00 16,701.00 16,701.00 16,701.00 16,701.00 16,701.00 16,701.00 16,901.00	241 Classified Medical	0.00	0.00	13,199.00	0.00	13,409.00	0.00	13,409.00	13,409.00	0.00
111 Licensed Salaries 0.00 103,053.00 109,400.00 2.00 174,204.00 3.00 174,204.00 3.00 112 Classified Salaries 0.00 0.00 38,880.00 1.69 45,052.00 1.69 45,052.00 45,052.00 1.69 211 Employer Contribution Tier I & Tier II 0.00 0.00 0.00 5,408.00 0.00 5,408.00 0.00 13,399.00 0.00 16,701.00 16,701.00 16,701.00 16,701.00 16,701.00 16,701.00 16,701.00 16,701.00 16,701.00 16,701.00 16,701.00 16,701.00 16,901.00	Eurotion 1250 Less Restrict Pra for Stuw/Disabi	litice								
112 Classified Salaries 0.00 0.00 38,880.00 1.69 45,052.00 1.69 45,052.00 1.69 211 Employer Contribution Tier I & Tier II 0.00 0.00 0.00 5,408.00 0.00 5,408.00 0.00 212 Employee Contribution Pick-Up 0.00 6,183.15 8,898.00 0.00 13,399.00 0.00 13,399.00 0.00 216 OPSRP Tier III 0.00 26,824.64 34,327.00 0.00 45,131.00 0.00 45,131.00 0.00 213 Workers' Compensation 0.00 7,536.78 11,343.00 0.00 16,701.00 0.00 986.00 998.00 998.00 0.00 16,701.00 0.00 16,701.00 0.00 0.00 16,701.00 0.00 0.00 16,701.00 0.00 0.00 0.00 16,701.00 0.00 0.00 0.00 16,701.00 0.00 0.00 0.00 0.00 16,701.00 0.00 0.00 0.00 0.00 0.00 0.00 0.00 0.00 0.00 0.00 0.00 0.00 0.00 0.00 <td>-</td> <td></td> <td>103 053 00</td> <td>109 400 00</td> <td>2 00</td> <td>174 204 00</td> <td>3.00</td> <td>174 204 00</td> <td>174 204 00</td> <td>3.00</td>	-		103 053 00	109 400 00	2 00	174 204 00	3.00	174 204 00	174 204 00	3.00
211 Employer Contribution Tier I & Tier II 0.00 0.00 0.00 5,408.00 0.00 5,408.00 0.00 212 Employee Contribution Pick-Up 0.00 6,183.15 8,988.00 0.00 13,399.00 13,399.00 13,399.00 0.00 216 OPSRP Tier III 0.00 26,824.64 34,327.00 0.00 45,131.00 0.00 45,131.00 45,131.00 0.00 217 Social Security Administration 0.00 7,536.78 11,343.00 0.00 16,701.00 0.00 16,701.00 16,701.00 0.00 0.00 12,860.00 0.00 988.00 0.00 0.00 0.00 16,701.00 0.00 0.00 0.00 0.00 0.00 0.00 16,701.00 0.00 0.00 0.00 0.00 0.00 0.00 0.00 0.00 0.00 0.00 25,860.00 0.00 25,860.00 0.00 25,860.00 0.00 25,860.00 0.00 49,356.00 0.00 0.00 0.00 0.00 10,93.00 0.00 10,93.00 0.00 10,93.00 0.00 10,93.00 0.00										
212 Employee Contribution Pick-Up 0.00 6,183.15 8,898.00 0.00 13,399.00 13,399.00 13,399.00 0.00 216 OPSRP Tier III 0.00 26,824.64 34,327.00 0.00 45,131.00 0.00 45,131.00 45,131.00 0.00 220 Social Security Administration 0.00 7,536.78 11,343.00 0.00 16,701.00 0.00 16,701.00 0.00 231 Workers' Compensation 0.00 357.17 539.00 0.00 25,860.00 0.00 998.00 998.00 0.00 241 Classified Medical 0.00 34,912.80 32,424.00 0.00 49,356.00 49,356.00 0.00 244 Licensed Medical 0.00 34,912.80 32,424.00 0.00 49,356.00 49,356.00 0.00 7 111 Licensed Salaries 0.00 0.00 55,833.00 1.00 73,017.00 1.00 73,017.00 1.00 212 Employee Contribution Pick-Up 0.00 0.00 3,350.00 0.00 4,381.00 0.00 0.00				,					*	
216 OPSRP Tier III 0.00 26,824.64 34,327.00 0.00 45,131.00 0.00 45,131.00 0.00 25,131.00 0.00 16,701.00 16,701.00 0.00 0.00 0.00 16,701.00 16,701.00 0.00 0.00 0.00 16,701.00 16,701.00 0.00 0.00 0.00 16,701.00 10,701.00 0.00 0.00 0.00 16,701.00 10,701.00 0.00 0.00 0.00 16,701.00 10,701.00 0.00 0.00 0.00 16,701.00 0.00 0.00 0.00 16,701.00 10,701.00 0.00 0.00 0.00 16,701.00 0.00 0.00 0.00 16,701.00 10,701.00 0.00 0.00 0.00 10,701.00 10,70										
220 Social Security Administration 0.00 7,536.78 11,343.00 0.00 16,701.00 0.00 16,701.00 16,701.00 0.00 231 Workers' Compensation 0.00 357.17 539.00 0.00 998.00 0.00 998.00 998.00 0.00 241 Classified Medical 0.00 0.00 25,455.00 0.00 25,860.00 0.00 25,860.00 0.00 49,356.00 0.00 244 Licensed Medical 0.00 34,912.80 32,424.00 0.00 49,356.00 0.00 49,356.00 0.00 Function 212 Counseling Services 111 Licensed Salaries 0.00 0.00 3,350.00 0.00 4,381.00 4,381.00 0.00 212 Employee Contribution Pick-Up 0.00 0.00 3,350.00 0.00 4,381.00 0.00 4,381.00 0.00 216 OPSRP Tier III 0.00 0.00 12,925.00 0.00 16,903.00 16,903.00 16,903.00 16,903.00 0.00										
231 Workers' Compensation 0.00 357.17 539.00 0.00 998.00 0.00 998.00 998.00 0.00 241 Classified Medical 0.00 0.00 25,455.00 0.00 25,860.00 25,860.00 25,860.00 0.00 244 Licensed Medical 0.00 34,912.80 32,424.00 0.00 49,356.00 49,356.00 49,356.00 0.00 Function 2122 Counseling Services 55,833.00 1.00 73,017.00 1.00 73,017.00 73,017.00 1.00 212 Employee Contribution Pick-Up 0.00 0.00 3,350.00 0.00 4,381.00 0.00 4,381.00 0.00 216 OPSRP Tier III 0.00 0.00 0.00 12,925.00 0.00 16,903.00 16,903.00 16,903.00 0.00									*	
241 Classified Medical 0.00 0.00 25,455.00 0.00 25,860.00 25,860.00 25,860.00 0.00 244 Licensed Medical 0.00 34,912.80 32,424.00 0.00 49,356.00 49,356.00 49,356.00 0.00 Function 2122 Counseling Services										
244 Licensed Medical 0.00 34,912.80 32,424.00 0.00 49,356.00 49,356.00 49,356.00 0.00 Function 2122 Counseling Services										
Function 2122 Counseling Services 111 Licensed Salaries 0.00 0.00 55,833.00 1.00 73,017.00 73,017.00 73,017.00 1.00 212 Employee Contribution Pick-Up 0.00 0.00 3,350.00 0.00 4,381.00 0.00 4,381.00 0.00 216 OPSRP Tier III 0.00 0.00 12,925.00 0.00 16,903.00 16,903.00 0.00									*	
111Licensed Salaries0.000.0055,833.001.0073,017.0073,017.0073,017.001.00212Employee Contribution Pick-Up0.000.003,350.000.004,381.000.004,381.000.00216OPSRP Tier III0.000.0012,925.000.0016,903.0016,903.0016,903.000.00		0.00	07,012.00	02, 1 27.00	0.00	-3,000.00	0.00	+9,000.00	-3,000.00	0.00
212 Employee Contribution Pick-Up 0.00 0.00 3,350.00 0.00 4,381.00 0.00 4,381.00 0.00 216 OPSRP Tier III 0.00 0.00 12,925.00 0.00 16,903.00 16,903.00 16,903.00 0.00	5									
216 OPSRP Tier III 0.00 0.00 12,925.00 0.00 16,903.00 16,903.00 16,903.00 0.00				,		,			*	
		0.00		,	0.00			,	*	0.00
220 Social Security Administration 0.00 0.00 4,271.00 0.00 5,587.00 5,587.00 5,587.00 0.00	216 OPSRP Tier III	0.00	0.00	12,925.00	0.00	16,903.00	0.00	16,903.00	16,903.00	0.00
	220 Social Security Administration	0.00	0.00	4,271.00	0.00	5,587.00	0.00	5,587.00	5,587.00	0.00

	Actual 1920	Actual 2021	Budget 2122	FTE 2122	Proposed 2223	Proposed FTE 2223	Approved 2223	Adopted 2223	Adopted FTE 2223
Fund 201 School Improvement Fund									
Function 2122 Counseling Services									
231 Workers' Compensation	0.00	0.00	194.00	0.00	412.00	0.00	412.00	412.00	0.00
244 Licensed Medical	0.00	0.00	16,212.00	0.00	16,452.00	0.00	16,452.00	16,452.00	0.00
Function 2126 Placement Services									
112 Classified Salaries	0.00	15,296.52	29,714.00	0.75	30,699.00	0.75	30,699.00	30,699.00	0.75
211 Employer Contribution Tier I & Tier II	0.00	3,930.90	7,803.00	0.00	8,062.00	0.00	8,062.00	8,062.00	0.00
212 Employee Contribution Pick-Up	0.00	749.21	1,782.00	0.00	1,842.00	0.00	1,842.00	1,842.00	0.00
220 Social Security Administration	0.00	907.13	2,273.00	0.00	2,348.00	0.00	2,348.00	2,348.00	0.00
231 Workers' Compensation	0.00	45.07	108.00	0.00	196.00	0.00	196.00	196.00	0.00
241 Classified Medical	0.00	3,608.06	11,313.00	0.00	11,493.00	0.00	11,493.00	11,493.00	0.00
Function 2410 Office of the Principal Services									
113 Administrators	0.00	36,417.94	39,270.00	0.50	42,500.00	0.50	42,500.00	42,500.00	0.50
130 Additional Salary	0.00	300.00	300.00	0.00	300.00	0.00	300.00	300.00	0.00
212 Employee Contribution Pick-Up	0.00	2,328.00	2,374.00	0.00	2,568.00	0.00	2,568.00	2,568.00	0.00
216 OPSRP Tier III	0.00	10,099.56	9,160.00	0.00	9,908.00	0.00	9,908.00	9,908.00	0.00
220 Social Security Administration	0.00	2,586.95	3,027.00	0.00	3,274.00	0.00	3,274.00	3,274.00	0.00
231 Workers' Compensation	0.00	131.64	136.00	0.00	263.00	0.00	263.00	263.00	0.00
243 Admin/Confidential Medical	0.00	9,777.26	9,312.00	0.00	9,442.00	0.00	9,442.00	9,442.00	0.00
Total Fund 201 School Improvement Fund	0.00	265,045.78	676,895.00	9.44	850,000.00	10.44	850,000.00	850,000.00	10.44

	Actual 1920	Actual 2021	Budget 2122	FTE 2122	Proposed 2223	Proposed FTE 2223	Approved 2223	Adopted 2223	Adopted FTE 2223
Fund 204 Chintimini Grant									
Function 1210 Prgs for the Talented & Gifted									
130 Additional Salary	1,250.16	0.00	0.00	0.00	0.00	0.00	0.00	0.00	0.00
212 Employee Contribution Pick-Up	75.01	0.00	0.00	0.00	0.00	0.00	0.00	0.00	0.00
216 OPSRP Tier III	325.41	0.00	0.00	0.00	0.00	0.00	0.00	0.00	0.00
220 Social Security Administration	91.76	0.00	0.00	0.00	0.00	0.00	0.00	0.00	0.00
231 Workers' Compensation	7.14	0.00	0.00	0.00	0.00	0.00	0.00	0.00	0.00
374 Other Tuition	0.00	280.00	0.00	0.00	0.00	0.00	0.00	0.00	0.00
Function 2660 Technology Services									
124 Student Worker	2,452.50	3,306.00	0.00	0.00	0.00	0.00	0.00	0.00	0.00
231 Workers' Compensation	15.86	13.42	0.00	0.00	0.00	0.00	0.00	0.00	0.00
Total Fund 204 Chintimini Grant	4,217.84	3,599.42	0.00	0.00	0.00	0.00	0.00	0.00	0.00

	Actual 1920	Actual 2021	Budget 2122	FTE 2122	Proposed 2223	Proposed FTE 2223	Approved 2223	Adopted 2223	Adopted FTE 2223
Fund 206 Youth Transition Program Grant									
Function 2126 Placement Services									
112 Classified Salaries	13,577.27	10,846.08	0.00	0.00	0.00	0.00	0.00	0.00	0.00
121 Substitutes - Licensed	0.00	378.72	0.00	0.00	0.00	0.00	0.00	0.00	0.00
211 Employer Contribution Tier I & Tier II	4,304.71	3,533.57	0.00	0.00	0.00	0.00	0.00	0.00	0.00
212 Employee Contribution Pick-Up	814.63	650.77	0.00	0.00	0.00	0.00	0.00	0.00	0.00
220 Social Security Administration	998.27	816.35	0.00	0.00	0.00	0.00	0.00	0.00	0.00
231 Workers' Compensation	81.47	40.62	0.00	0.00	0.00	0.00	0.00	0.00	0.00
241 Classified Medical	2,680.53	3,177.17	0.00	0.00	0.00	0.00	0.00	0.00	0.00
341 Travel, Local in District	0.00	100.00	0.00	0.00	0.00	0.00	0.00	0.00	0.00
Total Fund 206 Youth Transition Program Gran	t 22,456.88	19,543.28	0.00	0.00	0.00	0.00	0.00	0.00	0.00

		Actual 1920	Actual 2021	Budget 2122	FTE 2122	Proposed 2223	Proposed FTE 2223	Approved 2223	Adopted 2223	Adopted FTE 2223
Fund 210 Wor	rkforce Investment Act Grant									
Function 2126	Placement Services									
112 Cla	lassified Salaries	23,411.44	0.00	0.00	0.00	0.00	0.00	0.00	0.00	0.00
211 En	mployer Contribution Tier I & Tier II	7,406.27	0.00	0.00	0.00	0.00	0.00	0.00	0.00	0.00
212 En	mployee Contribution Pick-Up	1,404.70	0.00	0.00	0.00	0.00	0.00	0.00	0.00	0.00
216 OF	PSRP Tier III	22.97	0.00	0.00	0.00	0.00	0.00	0.00	0.00	0.00
220 So	ocial Security Administration	1,717.41	0.00	0.00	0.00	0.00	0.00	0.00	0.00	0.00
231 Wo	'orkers' Compensation	140.10	0.00	0.00	0.00	0.00	0.00	0.00	0.00	0.00
241 Cla	lassified Medical	5,987.85	0.00	0.00	0.00	0.00	0.00	0.00	0.00	0.00
311 Ins	struction Services	75.00	0.00	0.00	0.00	0.00	0.00	0.00	0.00	0.00
342 Tra	avel, Out of District	1,054.17	0.00	0.00	0.00	0.00	0.00	0.00	0.00	0.00
389 Ot	ther Non-instructional Professional and Technical	505.18	0.00	0.00	0.00	0.00	0.00	0.00	0.00	0.00
410 Cc	onsumable Supplies and Materials	516.56	0.00	0.00	0.00	0.00	0.00	0.00	0.00	0.00
Function 2542	Care -Upkeep of Buildings Srvs									
124 Stu	udent Worker	16,652.84	0.00	0.00	0.00	0.00	0.00	0.00	0.00	0.00
231 Wo	orkers' Compensation	495.99	0.00	0.00	0.00	0.00	0.00	0.00	0.00	0.00
Total Fund 210	Workforce Investment Act Grant	59,390.48	0.00	0.00	0.00	0.00	0.00	0.00	0.00	0.00

	Actual 1920	Actual 2021	Budget 2122	FTE 2122	Proposed 2223	Proposed FTE 2223	Approved 2223	Adopted 2223	Adopted FTE 2223
Fund 211 Title I Grant									
Function 1272 Title I									
111 Licensed Salaries	68,806.00	62,131.00	0.00	0.00	0.00	0.00	0.00	0.00	0.00
112 Classified Salaries	33,669.97	36,173.79	0.00	0.00	0.00	0.00	0.00	0.00	0.00
119 Classified Additional Pay	28.08	0.00	0.00	0.00	0.00	0.00	0.00	0.00	0.00
121 Substitutes - Licensed	2,349.00	0.00	0.00	0.00	0.00	0.00	0.00	0.00	0.00
122 Substitutes - Classified	859.92	610.33	0.00	0.00	0.00	0.00	0.00	0.00	0.00
130 Additional Salary	240.20	0.00	0.00	0.00	0.00	0.00	0.00	0.00	0.00
211 Employer Contribution Tier I & Tier II	22,432.22	0.00	0.00	0.00	0.00	0.00	0.00	0.00	0.00
212 Employee Contribution Pick-Up	6,159.57	5,898.35	0.00	0.00	0.00	0.00	0.00	0.00	0.00
216 OPSRP Tier III	8,815.44	25,588.80	0.00	0.00	0.00	0.00	0.00	0.00	0.00
220 Social Security Administration	7,701.03	7,202.54	0.00	0.00	0.00	0.00	0.00	0.00	0.00
231 Workers' Compensation	631.24	352.48	0.00	0.00	0.00	0.00	0.00	0.00	0.00
241 Classified Medical	22,134.12	22,607.16	0.00	0.00	0.00	0.00	0.00	0.00	0.00
244 Licensed Medical	17,384.28	17,142.12	0.00	0.00	0.00	0.00	0.00	0.00	0.00
410 Consumable Supplies and Materials	9,678.67	33,857.51	0.00	0.00	0.00	0.00	0.00	0.00	0.00
470 Computer Software	0.00	156.33	0.00	0.00	0.00	0.00	0.00	0.00	0.00
Function 2240 Instructional Staff Developmen	ıt								
112 Classified Salaries	176.87	0.00	0.00	0.00	0.00	0.00	0.00	0.00	0.00
121 Substitutes - Licensed	187.92	0.00	0.00	0.00	0.00	0.00	0.00	0.00	0.00
212 Employee Contribution Pick-Up	10.58	0.00	0.00	0.00	0.00	0.00	0.00	0.00	0.00
216 OPSRP Tier III	46.42	0.00	0.00	0.00	0.00	0.00	0.00	0.00	0.00
220 Social Security Administration	27.88	0.00	0.00	0.00	0.00	0.00	0.00	0.00	0.00
231 Workers' Compensation	2.16	0.00	0.00	0.00	0.00	0.00	0.00	0.00	0.00
Total Fund 211 Title I Grant	201,341.57	211,720.41	0.00	0.00	0.00	0.00	0.00	0.00	0.00

	Actual 1920	Actual 2021	Budget 2122	FTE 2122	Proposed 2223	Proposed FTE 2223	Approved 2223	Adopted 2223	Adopted FTE 2223
Fund 215 IDEA Grant									
Function 1229 Other									
310 Instructional, Professional and Technical Service	0.00	7,551.00	0.00	0.00	0.00	0.00	0.00	0.00	0.00
Function 1250 Less Restrict Prg for Stu w/ Disabili	ties								
112 Classified Salaries	99,071.94	102,935.77	0.00	0.00	0.00	0.00	0.00	0.00	0.00
122 Substitutes - Classified	2,951.35	54.78	0.00	0.00	0.00	0.00	0.00	0.00	0.00
132 Overtime - Classified	0.00	6.41	0.00	0.00	0.00	0.00	0.00	0.00	0.00
141 Admin Opt Out Payment	1,759.60	0.00	0.00	0.00	0.00	0.00	0.00	0.00	0.00
211 Employer Contribution Tier I & Tier II	13,216.87	13,564.84	0.00	0.00	0.00	0.00	0.00	0.00	0.00
212 Employee Contribution Pick-Up	6,042.44	5,396.45	0.00	0.00	0.00	0.00	0.00	0.00	0.00
216 OPSRP Tier III	15,478.86	12,195.21	0.00	0.00	0.00	0.00	0.00	0.00	0.00
220 Social Security Administration	7,858.14	7,712.10	0.00	0.00	0.00	0.00	0.00	0.00	0.00
231 Workers' Compensation	632.94	390.03	0.00	0.00	0.00	0.00	0.00	0.00	0.00
241 Classified Medical	67,651.37	58,961.52	0.00	0.00	0.00	0.00	0.00	0.00	0.00
Function 2113 Social Work Services									
119 Classified Additional Pay	0.00	20.00	0.00	0.00	0.00	0.00	0.00	0.00	0.00
212 Employee Contribution Pick-Up	0.00	1.20	0.00	0.00	0.00	0.00	0.00	0.00	0.00
216 OPSRP Tier III	0.00	5.21	0.00	0.00	0.00	0.00	0.00	0.00	0.00
220 Social Security Administration	0.00	1.53	0.00	0.00	0.00	0.00	0.00	0.00	0.00
231 Workers' Compensation	0.00	0.08	0.00	0.00	0.00	0.00	0.00	0.00	0.00
Function 2190 Service Direction, Student Sup Srvs									
113 Administrators	27,180.56	6,525.37	0.00	0.00	0.00	0.00	0.00	0.00	0.00
130 Additional Salary	300.00	0.00	0.00	0.00	0.00	0.00	0.00	0.00	0.00
141 Admin Opt Out Payment	4,087.05	0.00	0.00	0.00	0.00	0.00	0.00	0.00	0.00
212 Employee Contribution Pick-Up	1,894.13	0.00	0.00	0.00	0.00	0.00	0.00	0.00	0.00
216 OPSRP Tier III	8,247.07	0.00	0.00	0.00	0.00	0.00	0.00	0.00	0.00
220 Social Security Administration	2,414.90	0.00	0.00	0.00	0.00	0.00	0.00	0.00	0.00
231 Workers' Compensation	175.30	0.00	0.00	0.00	0.00	0.00	0.00	0.00	0.00
243 Admin/Confidential Medical	(2,655.01)	0.00	0.00	0.00	0.00	0.00	0.00	0.00	0.00
	() /								
Function 2240 Instructional Staff Development	100.01								
112 Classified Salaries	422.84	0.00	0.00	0.00	0.00	0.00	0.00	0.00	0.00
211 Employer Contribution Tier I & Tier II	67.44	0.00	0.00	0.00	0.00	0.00	0.00	0.00	0.00
212 Employee Contribution Pick-Up	25.34	0.00	0.00	0.00	0.00	0.00	0.00	0.00	0.00

	Actual 1920	Actual 2021	Budget 2122	FTE 2122	Proposed 2223	Proposed FTE 2223	Approved 2223	Adopted 2223	Adopted FTE 2223
Fund 215 IDEA Grant									
Function 2240 Instructional Staff Development									
216 OPSRP Tier III	55.57	0.00	0.00	0.00	0.00	0.00	0.00	0.00	0.00
220 Social Security Administration	31.74	0.00	0.00	0.00	0.00	0.00	0.00	0.00	0.00
231 Workers' Compensation	2.54	0.00	0.00	0.00	0.00	0.00	0.00	0.00	0.00
241 Classified Medical	23.17	0.00	0.00	0.00	0.00	0.00	0.00	0.00	0.00
Total Fund 215 IDEA Grant	256,936.15	215,321.50	0.00	0.00	0.00	0.00	0.00	0.00	0.00

		Actual 1920	Actual 2021	Budget 2122	FTE 2122	Proposed 2223	Proposed FTE 2223	Approved 2223	Adopted 2223	Adopted FTE 2223
Fund 216	Title IIA Grant									
Function 1	111 Primary, K-6									
410	0 Consumable Supplies and Materials	2,507.88	3,449.98	0.00	0.00	0.00	0.00	0.00	0.00	0.00
Function 22	227 Parent Training									
410	0 Consumable Supplies and Materials	0.00	716.00	0.00	0.00	0.00	0.00	0.00	0.00	0.00
Function 22	240 Instructional Staff Development									
11	1 Licensed Salaries	1,760.00	0.00	0.00	0.00	0.00	0.00	0.00	0.00	0.00
11:	2 Classified Salaries	1,597.67	823.24	0.00	0.00	0.00	0.00	0.00	0.00	0.00
12	1 Substitutes - Licensed	2,967.52	0.00	0.00	0.00	0.00	0.00	0.00	0.00	0.00
21	1 Employer Contribution Tier I & Tier II	329.48	21.52	0.00	0.00	0.00	0.00	0.00	0.00	0.00
212	2 Employee Contribution Pick-Up	196.44	39.18	0.00	0.00	0.00	0.00	0.00	0.00	0.00
210	6 OPSRP Tier III	1,028.03	152.22	0.00	0.00	0.00	0.00	0.00	0.00	0.00
220	0 Social Security Administration	478.78	62.46	0.00	0.00	0.00	0.00	0.00	0.00	0.00
23	1 Workers' Compensation	37.61	3.11	0.00	0.00	0.00	0.00	0.00	0.00	0.00
310	0 Instructional, Professional and Technical Service	10,384.00	0.00	0.00	0.00	0.00	0.00	0.00	0.00	0.00
312	2 Instructional Programs Improvement Services	0.00	1,475.00	0.00	0.00	0.00	0.00	0.00	0.00	0.00
319	9 Other Instructional, Professional and Technical S	0.00	7,461.25	0.00	0.00	0.00	0.00	0.00	0.00	0.00
410	0 Consumable Supplies and Materials	1,025.13	3,927.90	0.00	0.00	0.00	0.00	0.00	0.00	0.00
Total Fund 21	6 Title IIA Grant	22,312.54	18,131.86	0.00	0.00	0.00	0.00	0.00	0.00	0.00

	Actual 1920	Actual 2021	Budget 2122	FTE 2122	Proposed 2223	Proposed FTE 2223	Approved 2223	Adopted 2223	Adopted FTE 2223
Fund 217 Perkins Grant									
Function 1131 High School Programs									
410 Consumable Supplies and Materials	1,727.00	160.00	0.00	0.00	0.00	0.00	0.00	0.00	0.00
460 Non-consumable Items	5,505.36	2,412.47	0.00	0.00	0.00	0.00	0.00	0.00	0.00
480 Computer Hardware	0.00	627.78	0.00	0.00	0.00	0.00	0.00	0.00	0.00
Function 2240 Instructional Staff Development									
341 Travel, Local in District	0.00	265.00	0.00	0.00	0.00	0.00	0.00	0.00	0.00
Total Fund 217 Perkins Grant	7,232.36	3,465.25	0.00	0.00	0.00	0.00	0.00	0.00	0.00

	Actual 1920	Actual 2021	Budget 2122	FTE 2122	Proposed 2223	Proposed FTE 2223	Approved 2223	Adopted 2223	Adopted FTE 2223
Fund 225 Family Resource Center (Grant								
Function 3310 Direction of Community	Srvs Act.								
112 Classified Salaries	3,266.27	473.57	0.00	0.00	0.00	0.00	0.00	0.00	0.00
212 Employee Contribution Pick-Up	195.98	28.41	0.00	0.00	0.00	0.00	0.00	0.00	0.00
216 OPSRP Tier III	858.28	123.28	0.00	0.00	0.00	0.00	0.00	0.00	0.00
220 Social Security Administration	249.87	36.24	0.00	0.00	0.00	0.00	0.00	0.00	0.00
231 Workers' Compensation	19.30	1.73	0.00	0.00	0.00	0.00	0.00	0.00	0.00
322 Repairs and Maintenance Services	452.04	221.31	0.00	0.00	0.00	0.00	0.00	0.00	0.00
341 Travel, Local in District	0.00	599.00	0.00	0.00	0.00	0.00	0.00	0.00	0.00
342 Travel, Out of District	0.00	199.00	0.00	0.00	0.00	0.00	0.00	0.00	0.00
353 Postage	0.00	5.00	0.00	0.00	0.00	0.00	0.00	0.00	0.00
410 Consumable Supplies and Materials	4,067.07	706.30	0.00	0.00	0.00	0.00	0.00	0.00	0.00
Total Fund 225 Family Resource Center	Grant 9,108.81	2,393.84	0.00	0.00	0.00	0.00	0.00	0.00	0.00

	Actual 1920	Actual 2021	Budget 2122	FTE 2122	Proposed 2223	Proposed FTE 2223	Approved 2223	Adopted 2223	Adopted FTE 2223
Fund 242 Oregon Community Foundation Grant									
Function 1111 Primary, K-6 410 Consumable Supplies and Materials	0.00	441.60	0.00	0.00	0.00	0.00	0.00	0.00	0.00
Function 1131 High School Programs 410 Consumable Supplies and Materials	607.74	1,433.13	0.00	0.00	0.00	0.00	0.00	0.00	0.00
Total Fund 242 Oregon Community Foundation Grant	607.74	1,874.73	0.00	0.00	0.00	0.00	0.00	0.00	0.00

		Actual 1920	Actual 2021	Budget 2122	FTE 2122	Proposed 2223	Proposed FTE 2223	Approved 2223	Adopted 2223	Adopted FTE 2223
Fund 244 Pr	reschool Program Fund									
Function 1140) Pre-kindergarten Programs									
112	Classified Salaries	30,588.68	22,638.56	33,611.00	1.22	36,107.00	1.22	36,107.00	36,107.00	1.22
122	Substitutes - Classified	261.75	2,051.41	779.00	0.00	922.00	0.00	922.00	922.00	0.00
140	Classified Opt out Payment	2,253.84	0.00	0.00	0.00	0.00	0.00	0.00	0.00	0.00
212	Employee Contribution Pick-Up	1,929.98	1,358.35	2,063.00	0.00	2,167.00	0.00	2,167.00	2,167.00	0.00
216	OPSRP Tier III	8,435.82	5,892.82	7,961.00	0.00	8,359.00	0.00	8,359.00	8,359.00	0.00
220	Social Security Administration	2,523.46	1,888.81	2,631.00	0.00	2,833.00	0.00	2,833.00	2,833.00	0.00
231	Workers' Compensation	196.76	91.83	390.00	0.00	418.00	0.00	418.00	418.00	0.00
241	Classified Medical	8,430.12	0.00	18,385.00	0.00	18,384.00	0.00	18,384.00	18,384.00	0.00
342	Travel, Out of District	222.00	0.00	0.00	0.00	0.00	0.00	0.00	0.00	0.00
353	Postage	55.20	31.05	0.00	0.00	50.00	0.00	50.00	50.00	0.00
410	Consumable Supplies and Materials	619.71	627.51	1,500.00	0.00	1,200.00	0.00	1,200.00	1,200.00	0.00
460	Non-consumable Items	460.01	0.00	500.00	0.00	500.00	0.00	500.00	500.00	0.00
640	Dues and Fees	876.58	1,278.85	1,000.00	0.00	2,000.00	0.00	2,000.00	2,000.00	0.00
Total Fund 244	Preschool Program Fund	56,853.91	35,859.19	68,820.00	1.22	72,940.00	1.22	72,940.00	72,940.00	1.22

		Actual 1920	Actual 2021	Budget 2122	FTE 2122	Proposed 2223	Proposed FTE 2223	Approved 2223	Adopted 2223	Adopted FTE 2223
Fund 246 C	outdoor School - 6th Grade									
Function 112	2 Middle Schoo Extra-curricular									
119	Classified Additional Pay	1,486.07	0.00	0.00	0.00	0.00	0.00	0.00	0.00	0.00
121	Substitutes - Licensed	563.76	0.00	0.00	0.00	0.00	0.00	0.00	0.00	0.00
141	Admin Opt Out Payment	3,990.00	0.00	0.00	0.00	0.00	0.00	0.00	0.00	0.00
211	Employer Contribution Tier I & Tier II	444.82	0.00	0.00	0.00	0.00	0.00	0.00	0.00	0.00
212	Employee Contribution Pick-Up	311.42	0.00	0.00	0.00	0.00	0.00	0.00	0.00	0.00
216	OPSRP Tier III	1,160.22	0.00	0.00	0.00	0.00	0.00	0.00	0.00	0.00
220	Social Security Administration	464.15	0.00	0.00	0.00	0.00	0.00	0.00	0.00	0.00
231	Workers' Compensation	35.28	0.00	0.00	0.00	0.00	0.00	0.00	0.00	0.00
319	Other Instructional, Professional and Technical S	3,439.67	0.00	0.00	0.00	0.00	0.00	0.00	0.00	0.00
324	Rentals	11,235.00	0.00	0.00	0.00	0.00	0.00	0.00	0.00	0.00
342	Travel, Out of District	496.50	0.00	0.00	0.00	0.00	0.00	0.00	0.00	0.00
410	Consumable Supplies and Materials	3,803.53	0.00	0.00	0.00	0.00	0.00	0.00	0.00	0.00
Total Fund 246	Outdoor School - 6th Grade	27,430.42	0.00	0.00	0.00	0.00	0.00	0.00	0.00	0.00

	Actual 1920	Actual 2021	Budget 2122	FTE 2122	Proposed 2223	Proposed FTE 2223	Approved 2223	Adopted 2223	Adopted FTE 2223
Fund 247 HS GRADUATION/C	OLLEGE AND CAREER READI	NESS ACT							
Function 1121 Middle/Junior Hig	h Programs								
111 Licensed Salaries	13,784.30	187.78	0.00	0.00	0.00	0.00	0.00	0.00	0.00
121 Substitutes - Licensed	1,282.76	94.68	0.00	0.00	0.00	0.00	0.00	0.00	0.00
211 Employer Contribution Tier	I & Tier II 2,261.57	29.82	0.00	0.00	0.00	0.00	0.00	0.00	0.00
212 Employee Contribution Pick	<-Up 857.88	11.27	0.00	0.00	0.00	0.00	0.00	0.00	0.00
216 OPSRP Tier III	2,038.44	48.88	0.00	0.00	0.00	0.00	0.00	0.00	0.00
220 Social Security Administrati	on 1,109.97	21.61	0.00	0.00	0.00	0.00	0.00	0.00	0.00
231 Workers' Compensation	93.38	0.97	0.00	0.00	0.00	0.00	0.00	0.00	0.00
244 Licensed Medical	4,910.53	0.00	0.00	0.00	0.00	0.00	0.00	0.00	0.00
Function 1131 High School Prog	rame								
111 Licensed Salaries	93,723.48	147,380.71	0.00	0.00	0.00	0.00	0.00	0.00	0.00
112 Classified Salaries	9,050.23	0.00	0.00	0.00	0.00	0.00	0.00	0.00	0.00
121 Substitutes - Licensed	8,985.22	473.40	0.00	0.00	0.00	0.00	0.00	0.00	0.00
135 Extended Days	2,223.00	0.00	0.00	0.00	0.00	0.00	0.00	0.00	0.00
142 Licensed Opt Out Payment	2,094.00	0.00	0.00	0.00	0.00	0.00	0.00	0.00	0.00
211 Employer Contribution Tier		14,335.21	0.00	0.00	0.00	0.00	0.00	0.00	0.00
212 Employee Contribution Picl		8,842.77	0.00	0.00	0.00	0.00	0.00	0.00	0.00
216 OPSRP Tier III	16,670.80	26,608.43	0.00	0.00	0.00	0.00	0.00	0.00	0.00
220 Social Security Administrati		10,761.26	0.00	0.00	0.00	0.00	0.00	0.00	0.00
231 Workers' Compensation	702.67	512.67	0.00	0.00	0.00	0.00	0.00	0.00	0.00
241 Classified Medical	4,614.30	0.00	0.00	0.00	0.00	0.00	0.00	0.00	0.00
244 Licensed Medical	23,440.45	42,983.76	0.00	0.00	0.00	0.00	0.00	0.00	0.00
342 Travel, Out of District	275.00	(279.61)	0.00	0.00	0.00	0.00	0.00	0.00	0.00
410 Consumable Supplies and I		0.00	0.00	0.00	0.00	0.00	0.00	0.00	0.00
420 Textbooks	6,280.06	0.00	0.00	0.00	0.00	0.00	0.00	0.00	0.00
460 Non-consumable Items	10,761.08	0.00	0.00	0.00	0.00	0.00	0.00	0.00	0.00
470 Computer Software	0.00	0.00	0.00	0.00	0.00	0.00	0.00	0.00	0.00
480 Computer Hardware	4,962.32	0.00	0.00	0.00	0.00	0.00	0.00	0.00	0.00
·									
Function 2126 Placement Service		0.077.44	0.00	0.00	0.00	0.00	0.00	0.00	0.00
112 Classified Salaries	0.00	9,677.44	0.00	0.00	0.00	0.00	0.00	0.00	0.00
211 Employer Contribution Tier		3,930.91	0.00	0.00	0.00	0.00	0.00	0.00	0.00
212 Employee Contribution Pic	•	749.21	0.00	0.00	0.00	0.00	0.00	0.00	0.00
220 Social Security Administration	on 0.00	907.05	0.00	0.00	0.00	0.00	0.00	0.00	0.00

	Actual 1920	Actual 2021	Budget 2122	FTE 2122	Proposed 2223	Proposed FTE 2223	Approved 2223	Adopted 2223	Adopted FTE 2223
Fund 247 HS GRADUATION/COLLEG	GE AND CAREER READI	NESS ACT							
Function 2126 Placement Services									
231 Workers' Compensation	0.00	44.99	0.00	0.00	0.00	0.00	0.00	0.00	0.00
241 Classified Medical	0.00	3,608.10	0.00	0.00	0.00	0.00	0.00	0.00	0.00
Function 2240 Instructional Staff Develo	pment								
121 Substitutes - Licensed	469.80	0.00	0.00	0.00	0.00	0.00	0.00	0.00	0.00
211 Employer Contribution Tier I & Tier II	29.57	0.00	0.00	0.00	0.00	0.00	0.00	0.00	0.00
220 Social Security Administration	35.93	0.00	0.00	0.00	0.00	0.00	0.00	0.00	0.00
231 Workers' Compensation	2.77	0.00	0.00	0.00	0.00	0.00	0.00	0.00	0.00
342 Travel, Out of District	20.88	0.00	0.00	0.00	0.00	0.00	0.00	0.00	0.00
Function 2542 Care -Upkeep of Building	s Srvs								
322 Repairs and Maintenance Services	1,280.00	0.00	0.00	0.00	0.00	0.00	0.00	0.00	0.00
Function 4150 Building Acquisition, Co	nstruction, Improvem								
530 Improvements Other Than Buildings	0.00	31,083.98	0.00	0.00	0.00	0.00	0.00	0.00	0.00
Total Fund 247 HS GRADUATION/COLLE CAREER READINESS AC	200,000.11	302,015.29	0.00	0.00	0.00	0.00	0.00	0.00	0.00

	Actual 1920	Actual 2021	Budget 2122	FTE 2122	Proposed 2223	Proposed FTE 2223	Approved 2223	Adopted 2223	Adopted FTE 2223
Fund 248 TITLE IV A Student Support &	Academic Enrichmer	nt							
Function 1111 Primary, K-6									
111 Licensed Salaries	4,482.24	0.00	0.00	0.00	0.00	0.00	0.00	0.00	0.00
211 Employer Contribution Tier I & Tier II	940.64	0.00	0.00	0.00	0.00	0.00	0.00	0.00	0.00
220 Social Security Administration	342.96	0.00	0.00	0.00	0.00	0.00	0.00	0.00	0.00
231 Workers' Compensation	26.36	0.00	0.00	0.00	0.00	0.00	0.00	0.00	0.00
244 Licensed Medical	264.00	0.00	0.00	0.00	0.00	0.00	0.00	0.00	0.00
410 Consumable Supplies and Materials	1,625.00	0.00	0.00	0.00	0.00	0.00	0.00	0.00	0.00
Function 1250 Less Restrict Prg for Stu w/ D	Disabilities								
410 Consumable Supplies and Materials	1,426.98	0.00	0.00	0.00	0.00	0.00	0.00	0.00	0.00
420 Textbooks	947.93	0.00	0.00	0.00	0.00	0.00	0.00	0.00	0.00
Function 2546 Security Services									
112 Classified Salaries	472.54	0.00	0.00	0.00	0.00	0.00	0.00	0.00	0.00
211 Employer Contribution Tier I & Tier II	21.18	0.00	0.00	0.00	0.00	0.00	0.00	0.00	0.00
212 Employee Contribution Pick-Up	25.09	0.00	0.00	0.00	0.00	0.00	0.00	0.00	0.00
216 OPSRP Tier III	93.46	0.00	0.00	0.00	0.00	0.00	0.00	0.00	0.00
220 Social Security Administration	35.86	0.00	0.00	0.00	0.00	0.00	0.00	0.00	0.00
231 Workers' Compensation	2.86	0.00	0.00	0.00	0.00	0.00	0.00	0.00	0.00
322 Repairs and Maintenance Services	2,240.00	0.00	0.00	0.00	0.00	0.00	0.00	0.00	0.00
410 Consumable Supplies and Materials	765.74	0.00	0.00	0.00	0.00	0.00	0.00	0.00	0.00
460 Non-consumable Items	0.00	1,699.99	0.00	0.00	0.00	0.00	0.00	0.00	0.00
Function 2660 Technology Services									
112 Classified Salaries	0.00	3,844.80	0.00	0.00	0.00	0.00	0.00	0.00	0.00
211 Employer Contribution Tier I & Tier II	0.00	1,210.33	0.00	0.00	0.00	0.00	0.00	0.00	0.00
212 Employee Contribution Pick-Up	0.00	230.69	0.00	0.00	0.00	0.00	0.00	0.00	0.00
220 Social Security Administration	0.00	294.12	0.00	0.00	0.00	0.00	0.00	0.00	0.00
231 Workers' Compensation	0.00	13.52	0.00	0.00	0.00	0.00	0.00	0.00	0.00
322 Repairs and Maintenance Services	0.00	6,282.75	0.00	0.00	0.00	0.00	0.00	0.00	0.00
480 Computer Hardware	0.00	357.99	0.00	0.00	0.00	0.00	0.00	0.00	0.00
Total Fund 248 TITLE IV A Student Support & Academic Enrichment	& 13,712.84	13,934.19	0.00	0.00	0.00	0.00	0.00	0.00	0.00

	Actual 1920	Actual 2021	Budget 2122	FTE 2122	Proposed 2223	Proposed FTE 2223	Approved 2223	Adopted 2223	Adopted FTE 2223
Fund 249 TAP Gants									
Function 2544 Maintenance 389 Other Non-instructional Professional and Technical	0.00	37,500.00	0.00	0.00	0.00	0.00	0.00	0.00	0.00
Function4190Other Facilities Construction Services389Other Non-instructional Professional and Technical	12,500.00	0.00	0.00	0.00	0.00	0.00	0.00	0.00	0.00
Total Fund 249 TAP Gants	12,500.00	37,500.00	0.00	0.00	0.00	0.00	0.00	0.00	0.00

	Actual 1920	Actual 2021	Budget 2122	FTE 2122 P	Proposed 2223	Proposed FTE 2223	Approved 2223	Adopted 2223	Adopted FTE 2223
Fund 251 Stan Smith Scholarship Fund									
Function 3300 Community Services 374 Other Tuition	1,000.00	0.00	0.00	0.00	0.00	0.00	0.00	0.00	0.00
Total Fund 251 Stan Smith Scholarship Fund	1,000.00	0.00	0.00	0.00	0.00	0.00	0.00	0.00	0.00

		Actual 1920	Actual 2021	Budget 2122	FTE 2122	Proposed 2223	Proposed FTE 2223	Approved 2223	Adopted 2223	Adopted FTE 2223
Fund 253	B ESSER/CARES Fund									
Function	1111 Primary, K-6									
	470 Computer Software	0.00	18,100.00	0.00	0.00	0.00	0.00	0.00	0.00	0.00
Function	1131 High School Programs									
runction	470 Computer Software	0.00	34,935.49	0.00	0.00	0.00	0.00	0.00	0.00	0.00
		0.00	0 1,000110	0.00	0.00	0.00	0.00	0.00	0.00	0.00
Function			705.00							
	410 Consumable Supplies and Materials	0.00	765.00	0.00	0.00	0.00	0.00	0.00	0.00	0.00
Function	1250 Less Restrict Prg for Stu w/ Disabilities									
	460 Non-consumable Items	0.00	179.94	0.00	0.00	0.00	0.00	0.00	0.00	0.00
	470 Computer Software	0.00	2,153.95	0.00	0.00	0.00	0.00	0.00	0.00	0.00
	480 Computer Hardware	0.00	248.00	0.00	0.00	0.00	0.00	0.00	0.00	0.00
Function	2130 Health Services									
	112 Classified Salaries	0.00	9,536.03	0.00	0.00	0.00	0.00	0.00	0.00	0.00
	212 Employee Contribution Pick-Up	0.00	572.17	0.00	0.00	0.00	0.00	0.00	0.00	0.00
	216 OPSRP Tier III	0.00	2,482.26	0.00	0.00	0.00	0.00	0.00	0.00	0.00
	220 Social Security Administration	0.00	729.51	0.00	0.00	0.00	0.00	0.00	0.00	0.00
	231 Workers' Compensation	0.00	34.78	0.00	0.00	0.00	0.00	0.00	0.00	0.00
	241 Classified Medical	0.00	2,703.63	0.00	0.00	0.00	0.00	0.00	0.00	0.00
	410 Consumable Supplies and Materials	0.00	2,334.32	0.00	0.00	0.00	0.00	0.00	0.00	0.00
Function	2139 Other Health Services									
i unotion	410 Consumable Supplies and Materials	0.00	5,587.95	0.00	0.00	0.00	0.00	0.00	0.00	0.00
	460 Non-consumable Items	0.00	206.25	0.00	0.00	0.00	0.00	0.00	0.00	0.00
E i										
Function	· ·	0.00	4 000 00	0.00	0.00	0.00	0.00	0.00	0.00	0.00
	310 Instructional, Professional and Technical Service	0.00	1,000.00	0.00	0.00	0.00	0.00	0.00	0.00	0.00
Function	2542 Care -Upkeep of Buildings Srvs									
	460 Non-consumable Items	0.00	60,060.47	0.00	0.00	0.00	0.00	0.00	0.00	0.00
Function	2544 Maintenance									
	410 Consumable Supplies and Materials	0.00	3,886.39	0.00	0.00	0.00	0.00	0.00	0.00	0.00
	460 Non-consumable Items	0.00	6,431.08	0.00	0.00	0.00	0.00	0.00	0.00	0.00
Function	2660 Technology Services									
i unouon	112 Classified Salaries	0.00	2,094.40	0.00	0.00	0.00	0.00	0.00	0.00	0.00
		0.00	2,001.10	0.00	0.00	0.00	0.00	0.00	0.00	0.00

		Actual 1920	Actual 2021	Budget 2122	FTE 2122	Proposed 2223	Proposed FTE 2223	Approved 2223	Adopted 2223	Adopted FTE 2223
Fund 253 E	SSER/CARES Fund									
Function 2660	0 Technology Services									
212	Employee Contribution Pick-Up	0.00	125.66	0.00	0.00	0.00	0.00	0.00	0.00	0.00
216	OPSRP Tier III	0.00	545.18	0.00	0.00	0.00	0.00	0.00	0.00	0.00
220	Social Security Administration	0.00	160.22	0.00	0.00	0.00	0.00	0.00	0.00	0.00
231	Workers' Compensation	0.00	8.11	0.00	0.00	0.00	0.00	0.00	0.00	0.00
322	Repairs and Maintenance Services	0.00	2,535.40	0.00	0.00	0.00	0.00	0.00	0.00	0.00
351	Telephone	0.00	17,869.19	0.00	0.00	0.00	0.00	0.00	0.00	0.00
410	Consumable Supplies and Materials	0.00	744.47	0.00	0.00	0.00	0.00	0.00	0.00	0.00
460	Non-consumable Items	0.00	2,220.71	0.00	0.00	0.00	0.00	0.00	0.00	0.00
470	Computer Software	0.00	26,944.40	0.00	0.00	0.00	0.00	0.00	0.00	0.00
480	Computer Hardware	0.00	91,964.73	0.00	0.00	0.00	0.00	0.00	0.00	0.00
640	Dues and Fees	0.00	1,800.00	0.00	0.00	0.00	0.00	0.00	0.00	0.00
Total Fund 253	ESSER/CARES Fund	0.00	298,959.69	0.00	0.00	0.00	0.00	0.00	0.00	0.00

		Actual 1920	Actual 2021	Budget 2122	FTE 2122	Proposed 2223	Proposed FTE 2223	Approved 2223	Adopted 2223	Adopted FTE 2223
Fund 270 Studen	t Activity Fund									
Function 1113 Ele	ementary Extra-curricular									
319 Other In	structional, Professional and Technical S	750.00	0.00	12,500.00	0.00	12,500.00	0.00	12,500.00	12,500.00	0.00
410 Consum	nable Supplies and Materials	4,415.00	1,403.39	12,500.00	0.00	12,500.00	0.00	12,500.00	12,500.00	0.00
Function 1122 Mid	ddle Schoo Extra-curricular									
319 Other In	structional, Professional and Technical S	0.00	0.00	24,000.00	0.00	20,000.00	0.00	20,000.00	20,000.00	0.00
410 Consum	nable Supplies and Materials	0.00	0.00	10,000.00	0.00	10,000.00	0.00	10,000.00	10,000.00	0.00
Function 1132 HS	Extra-curricular									
319 Other In	structional, Professional and Technical S	0.00	0.00	60,000.00	0.00	20,000.00	0.00	20,000.00	20,000.00	0.00
410 Consum	nable Supplies and Materials	163,998.04	64,565.14	274,400.00	0.00	300,000.00	0.00	300,000.00	300,000.00	0.00
460 Non-cor	nsumable Items	0.00	0.00	7,000.00	0.00	10,000.00	0.00	10,000.00	10,000.00	0.00
640 Dues ar	nd Fees	697.42	2,291.87	75,000.00	0.00	51,400.00	0.00	51,400.00	51,400.00	0.00
790 Other Ti	ransfers	0.00	0.00	75,000.00	0.00	25,000.00	0.00	25,000.00	25,000.00	0.00
Total Fund 270 Stud	dent Activity Fund	169,860.46	68,260.40	550,400.00	0.00	461,400.00	0.00	461,400.00	461,400.00	0.00

	Actual 1920	Actual 2021	Budget 2122	FTE 2122	Proposed 2223	Proposed FTE 2223	Approved 2223	Adopted 2223	Adopted FTE 2223
Fund 271 Insurance/Benefit Reserve									
Function 2524 Payroll Services									
211 Employer Contribution Tier I & Tier II 232 Unemployment Compensation	301,000.00 2,851.61	0.00 13,087.80	185,000.00 117.572.00	0.00 0.00	160,000.00 265,000.00	0.00 0.00	160,000.00 265,000.00	160,000.00 265,000.00	0.00 0.00
	2,001.01	,	117,372.00	0.00	203,000.00	0.00	203,000.00	203,000.00	0.00
Total Fund 271 Insurance/Benefit Reserve	303,851.61	13,087.80	302,572.00	0.00	425,000.00	0.00	425,000.00	425,000.00	0.00

	Actual 1920	Actual 2021	Budget 2122	FTE 2122	Proposed 2223	Proposed FTE 2223	Approved 2223	Adopted 2223	Adopted FTE 2223
Fund 282 K-12 Enrichment Reserve (Beyond H.S	. Connection	s)							
Function 1111 Primary, K-6 319 Other Instructional, Professional and Technical S	0.00	2,100.00	10,191.00	0.00	12,000.00	0.00	12,000.00	12,000.00	0.00
Function 1131 High School Programs 319 Other Instructional, Professional and Technical S	0.00	0.00	5,000.00	0.00	6,500.00	0.00	6,500.00	6,500.00	0.00
Total Fund 282 K-12 Enrichment Reserve (Beyond H.S. Connections)	0.00	2,100.00	15,191.00	0.00	18,500.00	0.00	18,500.00	18,500.00	0.00

		Actual 1920	Actual 2021	Budget 2122	FTE 2122	Proposed 2223	Proposed FTE 2223	Approved 2223	Adopted 2223	Adopted FTE 2223
Fund 283	Equipment Repair and Repl. Reserve									
Function	1111 Primary, K-6									
	460 Non-consumable Items	0.00	0.00	3,000.00	0.00	20,000.00	0.00	20,000.00	20,000.00	0.00
Function	1131 High School Programs									
	460 Non-consumable Items	972.56	0.00	3,000.00	0.00	20,000.00	0.00	20,000.00	20,000.00	0.00
Function	2520 Fiscal Services									
	480 Computer Hardware	1,090.87	0.00	0.00	0.00	0.00	0.00	0.00	0.00	0.00
Function	2542 Care -Upkeep of Buildings Srvs									
	460 Non-consumable Items	479.80	0.00	88,624.00	0.00	35,000.00	0.00	35,000.00	35,000.00	0.00
	541 Initial and Additional Equipment Purchase	0.00	0.00	30,000.00	0.00	100,000.00	0.00	100,000.00	100,000.00	0.00
Function	2544 Maintenance									
	541 Initial and Additional Equipment Purchase	8,300.00	0.00	0.00	0.00	0.00	0.00	0.00	0.00	0.00
Function	2545 District Vehicles									
	541 Initial and Additional Equipment Purchase	0.00	36,990.00	0.00	0.00	0.00	0.00	0.00	0.00	0.00
Function	2660 Technology Services									
	460 Non-consumable Items	25,203.50	0.00	0.00	0.00	0.00	0.00	0.00	0.00	0.00
	640 Dues and Fees	931.38	0.00	0.00	0.00	0.00	0.00	0.00	0.00	0.00
Total Fund	283 Equipment Repair and Repl. Reserve	36,978.11	36,990.00	124,624.00	0.00	175,000.00	0.00	175,000.00	175,000.00	0.00

		Actual 1920	Actual 2021	Budget 2122	FTE 2122	Proposed 2223	Proposed FTE 2223	Approved 2223	Adopted 2223	Adopted FTE 2223
- Fund 284	Maintenance Reserve									
Function	2542 Care -Upkeep of Buildings Srvs									
:	322 Repairs and Maintenance Services	54,350.88	11,656.67	75,000.00	0.00	50,000.00	0.00	50,000.00	50,000.00	0.00
:	324 Rentals	8,100.00	0.00	15,000.00	0.00	15,000.00	0.00	15,000.00	15,000.00	0.00
;	383 Architect/Engineer Services	0.00	0.00	5,000.00	0.00	10,000.00	0.00	10,000.00	10,000.00	0.00
4	410 Consumable Supplies and Materials	573.90	0.00	0.00	0.00	0.00	0.00	0.00	0.00	0.00
4	460 Non-consumable Items	4,657.30	1,750.00	75,000.00	0.00	50,000.00	0.00	50,000.00	50,000.00	0.00
!	530 Improvements Other Than Buildings	1,260.00	659.00	29,362.00	0.00	40,000.00	0.00	40,000.00	40,000.00	0.00
Function	2543 Care - Upkeep of Grounds Srvs									
:	322 Repairs and Maintenance Services	10,228.18	9,329.00	75,000.00	0.00	40,000.00	0.00	40,000.00	40,000.00	0.00
;	327 Water and Sewage	0.00	3,429.90	0.00	0.00	0.00	0.00	0.00	0.00	0.00
,	410 Consumable Supplies and Materials	3,975.00	0.00	0.00	0.00	0.00	0.00	0.00	0.00	0.00
4	460 Non-consumable Items	0.00	940.00	0.00	0.00	0.00	0.00	0.00	0.00	0.00
Function	2544 Maintenance									
:	322 Repairs and Maintenance Services	7,319.16	33,974.19	75,000.00	0.00	50,000.00	0.00	50,000.00	50,000.00	0.00
:	327 Water and Sewage	0.00	1,350.00	0.00	0.00	0.00	0.00	0.00	0.00	0.00
:	389 Other Non-instructional Professional and Technical	0.00	0.00	25,000.00	0.00	40,000.00	0.00	40,000.00	40,000.00	0.00
1	410 Consumable Supplies and Materials	0.00	3,787.51	0.00	0.00	0.00	0.00	0.00	0.00	0.00
1	460 Non-consumable Items	882.47	10,334.06	0.00	0.00	0.00	0.00	0.00	0.00	0.00
!	530 Improvements Other Than Buildings	0.00	19,140.00	0.00	0.00	0.00	0.00	0.00	0.00	0.00
(640 Dues and Fees	0.00	0.00	10,000.00	0.00	15,000.00	0.00	15,000.00	15,000.00	0.00
Function	2660 Technology Services									
	351 Telephone	0.00	472.50	0.00	0.00	0.00	0.00	0.00	0.00	0.00
Function	4150 Building Acquisition, Construction, Ir	mprovem								
	322 Repairs and Maintenance Services	682.00	11,179.50	0.00	0.00	0.00	0.00	0.00	0.00	0.00
!	520 Buildings Acquisition	99,967.01	0.00	0.00	0.00	0.00	0.00	0.00	0.00	0.00
I	530 Improvements Other Than Buildings	0.00	45,078.98	0.00	0.00	0.00	0.00	0.00	0.00	0.00
Function	4190 Other Facilities Construction Services	s								
	520 Buildings Acquisition	56,691.31	0.00	0.00	0.00	0.00	0.00	0.00	0.00	0.00
	530 Improvements Other Than Buildings	343.16	464.30	119,224.00	0.00	200,000.00	0.00	200,000.00	200,000.00	0.00

		Actual 1920	Actual 2021	Budget 2122	FTE 2122	Proposed 2223	Proposed FTE 2223	Approved 2223	Adopted 2223	Adopted FTE 2223
Fund 286 T	echnology Reserve									
Function 266	0 Technology Services									
121	Substitutes - Licensed	563.76	0.00	5,000.00	0.00	5,000.00	0.00	5,000.00	5,000.00	0.00
211	Employer Contribution Tier I & Tier II	177.46	0.00	0.00	0.00	0.00	0.00	0.00	0.00	0.00
212	Employee Contribution Pick-Up	0.00	0.00	300.00	0.00	300.00	0.00	300.00	300.00	0.00
216	OPSRP Tier III	0.00	0.00	1,160.00	0.00	1,160.00	0.00	1,160.00	1,160.00	0.00
220	Social Security Administration	43.14	0.00	383.00	0.00	383.00	0.00	383.00	383.00	0.00
231	Workers' Compensation	3.31	0.00	32.00	0.00	32.00	0.00	32.00	32.00	0.00
342	Travel, Out of District	819.25	0.00	0.00	0.00	0.00	0.00	0.00	0.00	0.00
460	Non-consumable Items	0.00	0.00	4,000.00	0.00	20,000.00	0.00	20,000.00	20,000.00	0.00
470	Computer Software	1,200.92	431.52	75,000.00	0.00	100,000.00	0.00	100,000.00	100,000.00	0.00
480	Computer Hardware	116,527.47	74,097.40	221,000.00	0.00	286,125.00	0.00	286,125.00	286,125.00	0.00
640	Dues and Fees	0.00	0.00	0.00	0.00	2,000.00	0.00	2,000.00	2,000.00	0.00
Total Fund 286	Technology Reserve	119,335.31	74,528.92	306,875.00	0.00	415,000.00	0.00	415,000.00	415,000.00	0.00

		Actual 1920	Actual 2021	Budget 2122	FTE 2122	Proposed 2223	Proposed FTE 2223	Approved 2223	Adopted 2223	Adopted FTE 2223
Fund 287 Ins	structional Materials Reserve									
Function 1111	Primary, K-6									
410 C	Consumable Supplies and Materials	189.15	199.13	25,016.00	0.00	40,000.00	0.00	40,000.00	40,000.00	0.00
420 T	Textbooks	1,445.48	2,900.00	125,000.00	0.00	200,000.00	0.00	200,000.00	200,000.00	0.00
470 C	Computer Software	2,965.50	2,965.50	10,000.00	0.00	25,000.00	0.00	25,000.00	25,000.00	0.00
Function 1121	Middle/Junior High Programs									
	Fextbooks	40,098.36	2,586.88	0.00	0.00	25,000.00	0.00	25,000.00	25,000.00	0.00
Function 1131	High School Programs									
410 C	Consumable Supplies and Materials	228.53	28.74	25,000.00	0.00	25,000.00	0.00	25,000.00	25,000.00	0.00
420 T	Fextbooks	39,307.53	228.59	274,500.00	0.00	275,000.00	0.00	275,000.00	275,000.00	0.00
470 C	Computer Software	3,950.00	2,208.60	40,000.00	0.00	45,000.00	0.00	45,000.00	45,000.00	0.00
Function 1250	Less Restrict Prg for Stu w/ Disabilities									
420 T	- Textbooks	33.20	0.00	0.00	0.00	0.00	0.00	0.00	0.00	0.00
460 N	Non-consumable Items	0.00	779.97	0.00	0.00	0.00	0.00	0.00	0.00	0.00
Function 2140	Psychological Services									
420 T	Textbooks	3,012.00	0.00	0.00	0.00	0.00	0.00	0.00	0.00	0.00
Function 2150	Speech Pathology & Audiology Srvs									
420 T	Textbooks	(9.29)	0.00	0.00	0.00	0.00	0.00	0.00	0.00	0.00
Total Fund 287	Instructional Materials Reserve	91,220.46	11,897.41	499,516.00	0.00	635,000.00	0.00	635,000.00	635,000.00	0.00

	Actual 1920	Actual 2021	Budget 2122	FTE 2122	Proposed 2223	Proposed FTE 2223	Approved 2223	Adopted 2223	Adopted FTE 2223
Fund 288 Chambers Family Foundation Fund									
Function 4150 Building Acquisition, Construction, Im	provem								
520 Buildings Acquisition	27,582.42	0.00	0.00	0.00	0.00	0.00	0.00	0.00	0.00
Total Fund 288 Chambers Family Foundation Fund	27,582.42	0.00	0.00	0.00	0.00	0.00	0.00	0.00	0.00

	Actual 1920	Actual 2021	Budget 2122	FTE 2122	Proposed 2223	Proposed FTE 2223	Approved 2223	Adopted 2223	Adopted FTE 2223
Fund 289 Field Repair and Replacement Reserv	е								
Function 2543 Care - Upkeep of Grounds Srvs 322 Repairs and Maintenance Services	1,200.00	0.00	230.276.00	0.00	325.000.00	0.00	325,000.00	325,000.00	0.00
324 Rentals	0.00	0.00 0.00	2,000.00	0.00	4,000.00	0.00	4,000.00	4,000.00	0.00 0.00
Total Fund 289 Field Repair and Replacement Reserve	1,200.00	0.00	232,276.00	0.00	329,000.00	0.00	329,000.00	329,000.00	0.00

	Actual 1920	Actual 2021	Budget 2122	FTE 2122	Proposed 2223	Proposed FTE 2223	Approved 2223	Adopted 2223	Adopted FTE 2223
Fund 290 PH Education Foundation Fund									
Function 1111 Primary, K-6									
319 Other Instructional, Professional and Technical S	5,900.00	0.00	0.00	0.00	0.00	0.00	0.00	0.00	0.00
322 Repairs and Maintenance Services	200.00	0.00	0.00	0.00	0.00	0.00	0.00	0.00	0.00
342 Travel, Out of District	22.10	0.00	0.00	0.00	0.00	0.00	0.00	0.00	0.00
410 Consumable Supplies and Materials	5,167.31	2,063.42	0.00	0.00	0.00	0.00	0.00	0.00	0.00
460 Non-consumable Items	6,224.09	5,890.77	0.00	0.00	0.00	0.00	0.00	0.00	0.00
470 Computer Software	0.00	2,994.00	0.00	0.00	0.00	0.00	0.00	0.00	0.00
Function 1121 Middle/Junior High Programs									
470 Computer Software	582.92	0.00	0.00	0.00	0.00	0.00	0.00	0.00	0.00
·									
Function 1122 Middle Schoo Extra-curricular									
410 Consumable Supplies and Materials	0.00	1,845.04	0.00	0.00	0.00	0.00	0.00	0.00	0.00
Function 1131 High School Programs									
313 Student Services	0.00	190.00	0.00	0.00	0.00	0.00	0.00	0.00	0.00
324 Rentals	95.00	0.00	0.00	0.00	0.00	0.00	0.00	0.00	0.00
342 Travel, Out of District	589.55	0.00	0.00	0.00	0.00	0.00	0.00	0.00	0.00
389 Other Non-instructional Professional and Technical	1,650.00	0.00	0.00	0.00	0.00	0.00	0.00	0.00	0.00
410 Consumable Supplies and Materials	6,903.06	1,953.47	0.00	0.00	0.00	0.00	0.00	0.00	0.00
460 Non-consumable Items	23,187.62	2,566.99	0.00	0.00	0.00	0.00	0.00	0.00	0.00
470 Computer Software	291.99	2,056.98	0.00	0.00	0.00	0.00	0.00	0.00	0.00
480 Computer Hardware	13,223.40	349.95	0.00	0.00	0.00	0.00	0.00	0.00	0.00
640 Dues and Fees	450.00	385.00	0.00	0.00	0.00	0.00	0.00	0.00	0.00
Function 1132 HS Extra-curricular									
460 Non-consumable Items	0.00	1,155.03	0.00	0.00	0.00	0.00	0.00	0.00	0.00
Function 2542 Care -Upkeep of Buildings Srvs									
322 Repairs and Maintenance Services	0.00	2,100.00	0.00	0.00	0.00	0.00	0.00	0.00	0.00
460 Non-consumable Items	1,881.00	0.00	0.00	0.00	0.00	0.00	0.00	0.00	0.00
	1,001.00	0.00	0.00	0.00	0.00	0.00	0.00	0.00	0.00
Function 2660 Technology Services									
460 Non-consumable Items	0.00	3,100.00	0.00	0.00	0.00	0.00	0.00	0.00	0.00
470 Computer Software	0.00	5,400.00	0.00	0.00	0.00	0.00	0.00	0.00	0.00
480 Computer Hardware	0.00	3,237.35	0.00	0.00	0.00	0.00	0.00	0.00	0.00
Function 4150 Building Acquisition, Construction,	Improvem								

	Actual 1920	Actual 2021	Budget 2122	FTE 2122 Pro	oposed 2223	Proposed FTE 2223	Approved 2223	Adopted 2223	Adopted FTE 2223
Fund 290 PH Education Foundation Fund									
Function 4150 Building Acquisition, Construction, Ir	mprovem								
520 Buildings Acquisition	44,140.00	0.00	0.00	0.00	0.00	0.00	0.00	0.00	0.00
Total Fund 290 PH Education Foundation Fund	110,508.04	35,288.00	0.00	0.00	0.00	0.00	0.00	0.00	0.00

		Actual 1920	Actual 2021	Budget 2122	FTE 2122	Proposed 2223	Proposed FTE 2223	Approved 2223	Adopted 2223	Adopted FTE 2223
und 299	Nutrition Services Fund									
Function 25	2520 Fiscal Services									
	112 Classified Salaries	6,540.02	8,479.44	8,539.00	0.19	8,881.00	0.19	8,881.00	8,881.00	0.19
14	141 Admin Opt Out Payment	698.00	1,099.30	0.00	0.00	0.00	0.00	0.00	0.00	0.00
2*	212 Employee Contribution Pick-Up	434.32	574.76	512.00	0.00	533.00	0.00	533.00	533.00	0.00
2*	216 OPSRP Tier III	1,900.90	2,493.39	1,978.00	0.00	2,056.00	0.00	2,056.00	2,056.00	0.00
220	220 Social Security Administration	553.69	732.16	653.00	0.00	679.00	0.00	679.00	679.00	0.0
23	231 Workers' Compensation	43.07	33.88	55.00	0.00	57.00	0.00	57.00	57.00	0.0
24	241 Classified Medical	0.00	0.00	3,361.00	0.00	2,969.00	0.00	2,969.00	2,969.00	0.0
24	243 Admin/Confidential Medical	427.61	682.61	0.00	0.00	0.00	0.00	0.00	0.00	0.0
unction 3 ²	3100 Food Services									
	112 Classified Salaries	107,069.08	92,547.41	110,314.00	4.13	112,979.00	4.13	112,979.00	112,979.00	4.
	122 Substitutes - Classified	4,274.49	3,717.97	8,000.00	0.00	8,000.00	0.00	8,000.00	8,000.00	0.
	132 Overtime - Classified	0.00	0.00	1,000.00	0.00	1,000.00	0.00	1,000.00	1,000.00	0.
	140 Classified Opt out Payment	2,350.56	2,396.16	0.00	0.00	0.00	0.00	0.00	0.00	0.
	212 Employee Contribution Pick-Up	6,180.07	5,535.84	7,247.00	0.00	7,319.00	0.00	7,319.00	7,319.00	0.
	216 OPSRP Tier III	27,013.41	24,016.29	27,964.00	0.00	28,241.00	0.00	28,241.00	28,241.00	0
	220 Social Security Administration	8,098.97	7,161.31	9,239.00	0.00	9,331.00	0.00	9,331.00	9,331.00	0
2:	231 Workers' Compensation	4,524.67	2,539.01	5,248.00	0.00	5,340.00	0.00	5,340.00	5,340.00	0
24		49,590.88	37,204.12	62,222.00	0.00	63,212.00	0.00	63,212.00	63,212.00	0
37	Repairs and Maintenance Services	5,674.55	5,731.68	4,000.00	0.00	4,000.00	0.00	4,000.00	4,000.00	C
37	328 Garbage	9,585.48	2,708.94	9,000.00	0.00	12,000.00	0.00	12,000.00	12,000.00	C
34	342 Travel, Out of District	0.00	0.00	1,000.00	0.00	1,000.00	0.00	1,000.00	1,000.00	C
3 <i>F</i>	353 Postage	179.15	133.94	750.00	0.00	750.00	0.00	750.00	750.00	C
38	389 Other Non-instructional Professional and Technical	178.00	0.00	1,500.00	0.00	1,500.00	0.00	1,500.00	1,500.00	C
4*	10 Consumable Supplies and Materials	8,391.22	9,043.03	10,607.00	0.00	11,000.00	0.00	11,000.00	11,000.00	C
45	450 Food - Food Service Only	137,735.56	134,544.55	174,000.00	0.00	274,000.00	0.00	274,000.00	274,000.00	C
45	151 Snack foods	4,888.82	0.00	8,500.00	0.00	8,500.00	0.00	8,500.00	8,500.00	C
4F	460 Non-consumable Items	1,249.98	1,454.29	4,000.00	0.00	4,000.00	0.00	4,000.00	4,000.00	0
47	470 Computer Software	1,237.00	1,237.00	2,000.00	0.00	2,800.00	0.00	2,800.00	2,800.00	0
48	480 Computer Hardware	849.99	0.00	2,000.00	0.00	2,400.00	0.00	2,400.00	2,400.00	0
54	541 Initial and Additional Equipment Purchase	0.00	0.00	4,000.00	0.00	4,000.00	0.00	4,000.00	4,000.00	0
6⁄	640 Dues and Fees	5,482.97	1,808.81	6,500.00	0.00	6,500.00	0.00	6,500.00	6,500.00	C

	Actual 1920	Actual 2021	Budget 2122	FTE 2122	Proposed 2223	Proposed FTE 2223	Approved 2223	Adopted 2223	Adopted FTE 2223
Fund 299 Nutrition Services Fund									
Function 3190 Other Food Services									
450 Food - Food Service Only	17,242.36	0.00	0.00	0.00	0.00	0.00	0.00	0.00	0.00
460 Non-consumable Items	267.59	0.00	0.00	0.00	0.00	0.00	0.00	0.00	0.00
Function 3299 Other Restricted Grants-in-Aid									
450 Food - Food Service Only	0.00	1,630.05	0.00	0.00	0.00	0.00	0.00	0.00	0.00
Total Fund 299 Nutrition Services Fund	412,662.41	347,505.94	474,189.00	4.31	583,047.00	4.31	583,047.00	583,047.00	4.31

	Actual 1920	Actual 2021	Budget 2122	FTE 2122	Proposed 2223	Proposed FTE 2223	Approved 2223	Adopted 2223	Adopted FTE 2223
Grand Totals:	2,456,366.84	2,172,568.51	6,454,665.00	28.95	7,682,835.00	31.78	7,682,835.00	7,682,835.00	31.78

LANE COUNTY SD #1 PLEASANT HILL SCHOOL DISTRICT PLEASANT HILL, OR 97455

Resources Report

	Actual 1920	Actual 2021	Budget 2122	FTE 2122	Proposed 2223	Proposed FTE 2223	Approved 2223	Adopted 2223 Adop	ted FTE 2223
Fund 300 Debt Service Fund									
1111 Current Year's Taxes	1,176,868.73	1,348,439.77	1,464,053.00	0.00	1,568,159.00	0.00	1,568,159.00	1,568,159.00	0.00
1112 Prior Year's Taxes	15,551.29	18,427.52	12,000.00	0.00	11,000.00	0.00	11,000.00	11,000.00	0.00
1190 Penalties and Interest on Taxes	4,378.89	5,137.54	3,500.00	0.00	3,500.00	0.00	3,500.00	3,500.00	0.00
1510 Interest on Investments	9,571.35	2,429.63	8,000.00	0.00	4,500.00	0.00	4,500.00	4,500.00	0.00
5400 Resources - Beginning Fund Balance	248,621.60	95,293.44	65,403.00	0.00	15,897.00	0.00	15,897.00	15,897.00	0.00
Total Fund 300 Debt Service Fund	1,454,991.86	1,469,727.90	1,552,956.00	0.00	1,603,056.00	0.00	1,603,056.00	1,603,056.00	0.00

Resources Report

	Actual 1920	Actual 2021	Budget 2122	FTE 2122	Proposed 2223	Proposed FTE 2223	Approved 2223	Adopted 2223 Adop	oted FTE 2223
Grand Totals:	1,454,991.86	1,469,727.90	1,552,956.00	0.00	1,603,056.00	0.00	1,603,056.00	1,603,056.00	0.00

LANE COUNTY SD #1 PLEASANT HILL SCHOOL DISTRICT PLEASANT HILL, OR 97455

	Actual 1920	Actual 2021	Budget 2122	FTE 2122	Proposed 2223	Proposed FTE 2223	Approved 2223	Adopted 2223	Adopted FTE 2223
Fund 300 Debt Service Fund									
Function 5110 Long-Term Debt Service									
610 Redemption of Principal	1,105,000.00	1,180,000.00	1,245,000.00	0.00	1,310,000.00	0.00	1,310,000.00	1,310,000.00	0.00
621 Regular Interest	254,698.42	221,552.42	197,956.00	0.00	173,056.00	0.00	173,056.00	173,056.00	0.00
Function 7000 Unappropriated Ending Fund Bal									
820 Reserved for Next Year	0.00	0.00	110,000.00	0.00	120,000.00	0.00	120,000.00	120,000.00	0.00
Total Fund 300 Debt Service Fund	1,359,698.42	1,401,552.42	1,552,956.00	0.00	1,603,056.00	0.00	1,603,056.00	1,603,056.00	0.00

	Actual 1920	Actual 2021	Budget 2122	FTE 2122	Proposed 2223	Proposed FTE 2223	Approved 2223	Adopted 2223	Adopted FTE 2223
Grand Totals:	1,359,698.42	1,401,552.42	1,552,956.00	0.00	1,603,056.00	0.00	1,603,056.00	1,603,056.00	0.00



GLOSSARY

ADM (Average Daily Membership)

The year-to-date average of daily student enrollment

ADMw (Weighted Average Daily Membership)

Average daily membership increased by a variety of weighting factors. For example, each student qualifying for special education services is given one additional weight and counted as 2.0 full-time equivalents (FTE) for state funding purposes.

ADOPTED BUDGET

The financial plan that establishes authority to spend public money

AD VALOREM TAX

A property tax computed as a percentage of the value of taxable property. See "Assessed Value."

APPROPRIATION

Authorization for spending a specific amount of money for a specific purpose during a fiscal year. Based on the adopted budget, including any supplemental budgets, it is presented in a resolution or ordinance adopted by the governing body.

APPROVED BUDGET

The budget approved by the budget committee. The data from the approved budget is published in a Financial Summary before the budget hearing.

ASSESSED VALUE

The value set on real and personal property as a basis for imposing taxes. It is the lesser of the property's maximum assessed value or real market value.

ASSETS

Resources owned or held by a government, which have monetary value.

BEGINNING FUND BALANCE

Funds carried forward from the current fiscal year to become a resource to support the appropriations for the next fiscal year.

BOND OR BOND ISSUE

A certificate of debt guaranteeing payment of the original investment plus interest on specific dates. Bonds are typically used by governments to pay for large public projects like new schools.

BUDGET

Written report of the local government's comprehensive financial plan for one fiscal year. It must include a balanced statement of actual revenues and expenditures during each of the last two years, and estimated revenues and expenditures for the current and upcoming year.

BUDGET COMMITTEE

Fiscal planning board of a local government, consisting of the governing body plus an equal

number of legal voters appointed from the district.

BUDGET MESSAGE

A written explanation of the budget and the local government's financial priorities, prepared and presented by the executive officer or chairperson of the governing body

BUDGET OFFICER

Person appointed by the governing body to assemble budget material and information and to physically prepare the proposed budget

BUDGET TRANSFERS

Amounts moved from one fund to finance activities in another fund. They are shown as expenditures in the originating fund and revenues in the receiving fund.

CAPITAL OUTLAY

Expenditures for items which generally have a useful life of one or more years, such as machinery, land, furniture, equipment, or buildings

CERTIFIED EMPLOYEES

Includes teachers, counselors and speech therapists. Also referred to as licensed employees.

CLASSIFIED EMPLOYEES

Support staff, including educational assistants, clerical staff, custodians, maintenance and food service staff.

CONTINGENCY

An amount budgeted each year for unforeseen expenditures. The use of contingency funds requires board approval.

COMPRESSION

Reduction in taxes required by the Measure 5 property tax rate limits, expressed as \$5 per \$1,000 of real market value (RMV) for taxes to support public education and \$10 per \$1,000 of RMV to support local government other than public education. Compression is computed on a property-by-property basis.

COMPRESSION LOSS

Amount of taxes reduced due to compression, either for taxes to support public education or taxes to support local government other than public education. Computed by subtracting taxes imposed from taxes extended.

CURRENT RESOURCES

Resources available to meet current obligations, such as cash and transfers from other funds authorized but not received.

DEBT SERVICE

Funds needed to make periodic payments on the principal and interest on outstanding debt. Debt service is usually expressed as an annual amount.

DEFICIT

The excess of the liabilities over assets in a fund. Oregon school districts cannot carry deficits in any fund.

ENCUMBRANCE

A financial obligation for which part of an appropriation is reserved

ENDING FUND BALANCE

The difference between a fund's resources and requirements at year end

EQUALIZATION

A method for allocating local and state funds for schools adopted by the 1991 Oregon Legislature and modified slightly since then. The purpose of equalization is to ensure that students in all of Oregon's districts are treated more or less equally in terms of how state and local resources are allocated. Equalization is implemented through the State School Fund formula which allocates local and state funds on a weighted per-student basis.

EXPENDITURES

Decreases in net financial resources. Expenditures include current operating expenses which require the current of future use of net current assets, debt service and capital outlays.

FISCAL YEAR

The 12-month period to which an annual operating budget applies. At the end of the period, a government determines its financial position and the results of its operations. The fiscal year for local governments is July 1 through June 30.

FIXED ASSETS

Long-term assets intended to continue to be held or used, such as land, buildings, improvements, machinery and equipment.

FTE

Full-time equivalent staff. One FTE is defined as a regular position scheduled to work eight hours per day.

FUNCTION

Expenditure classification identifying the activity or principal purpose for which expenditures are made.

FUND

A fiscal and accounting entity with a selfbalancing set of accounts recording cash and other financial resources together with all related liabilities and balances, and changes therein, which are segregated for the purpose of carrying on specific activities or attaining certain objectives in accordance with special regulations, restrictions or limitations.

FUND BALANCE

The fund equity of a government fund

GENERAL FUND

The fund used to account for district operations except for those activities required to be accounted for in another fund.

GOVERNING BODY

County court, board of commissioners, city council, school board, board of trustees, board of directors, or other managing board of a local government unit

GENERAL OBLIGATION (G.O.) BOND

A bond that is secured by the pledge of a government's "full faith and credit." General obligation bonds issued by a jurisdiction are secured by the jurisdiction's ad valorem taxing power which is typically not subject to a constitutional limitation on the tax rate.

IDEA

The Individuals with Disabilities Education Act is Federal legislation which requires local districts to provide a free and appropriate education in the least restrictive environment to students with disabilities.

IEP (Individualized Education Program)

A written statement of an educational program for a student receiving special education services. An IEP is required for each student receiving such services.

INDIRECT COST

A cost necessary for the functioning of the organization as a whole, but which cannot be directly associated to one service.

INTERFUND LOANS

Loans made by one fund to another and authorized by resolution or ordinance.

LEVY

Amount of ad valorem tax certified by a local government for the support of the governmental activities.

LIABILITIES

Debt or other legal obligation arising from transactions in the past which must be liquidated, renewed, or refunded at a future date; does not include encumbrances.

MODIFIED ACCRUAL BASIS

All governmental funds are accounted for using the modified accrual basis of accounting. Under it, revenues are recognized when they become both "measurable" and "available to finance expenditures of the current period". Expenditures are recognized when the related fund liability is incurred.

OBJECT

A grouping of expenditures, such as personal services, materials and supplies, capital outlay, debt services, and other types of requirements.

OPERATING BUDGET

Plans of current expenditures and the proposed means of financing them. The annual operating budget is the primary means by which most of the financing acquisition, spending, and service delivery activities of the district are controlled. The use of an annual operating budget is required by state law.

PAYROLL EXPENSES

Amounts paid by the district on behalf of employees, in addition to gross salary. Examples are group health insurance; contributions to the Public Employees Retirement System (PERS); social security (FICA); and workers' compensation.

PERMANENT RATE LIMIT

The maximum rate of ad valorem property taxes that a local government can impose. Taxes generated from the permanent rate limit can be used for any purpose. No action of the local government can increase a permanent rate limit.

PERS (PUBLIC EMPLOYEES RETIREMENT SYSTEM)

This system covers employees hired prior to August 29, 2003. Employees hired since that date are covered by the Oregon Public Service Retirement Plan (OPSRP)

PROGRAM

A group of related activities to accomplish a major service or function for which the local government is responsible

PROPOSED BUDGET

Financial and operating plan prepared by the budget officer. It is submitted to the public and the budget committee for review.

PUBLICATION

Public notice given by a publication in a newspaper of general circulation within the boundaries of the local government

REAL MARKET VALUE (RMV)

Real market value of all property, real and personal, as defined in ORS 308.205 is the amount in cash that could reasonably be expected to be paid by an informed buyer to an informed seller, both acting without compulsion in an arm's length transaction occurring as of the assessment date for the tax year.

REQUIREMENT

An expenditure or net decrease to a fund's resources

RESERVE FUND

A fund established by board resolution to accumulate money from year to year for a specific purpose, such as purchase of new equipment

RESOURCE

Estimated beginning funds on hand plus anticipated receipts.

REVENUES

Monies received or anticipated by a local government from either tax or non-tax sources.

SPECIAL REVENUE FUND

A fund used to account for the proceeds of specific revenue sources that are legally restricted to expenditure for specific purposes.

STATE SCHOOL FUND

The major appropriation of state support for public schools. State School Fund grants are distributed to school district on a per-student basis. The State School Fund formula adopted by the legislature includes monies from the State School Fund plus local property taxes and some other local revenues.

SUPPLEMENTAL BUDGET

A financial plan prepared to meet unexpected needs or to spend revenues not anticipated when the regular budget was adopted. It cannot be used to authorize a tax.

TITLE I

Title I of the Elementary and Secondary Education Act is a federally funded program aimed at students who are behind academically or at risk of falling behind. Funding provides assistance to students who are economically disadvantaged.

UNAPPROPRIATED ENDING FUND BALANCE (UEFB)

An amount set aside in the budget to be used as a cash carryover to the next year's budget. It provides the local government with cash until tax money is received from the county treasurer in November. This amount cannot be transferred by resolution or used through a supplemental budget, unless necessitated by a qualifying emergency.

STATE SCHOOL FUND GRANT 2022-2023 Based on \$9.299 Billion Budget with a 49/51 split as of 5/19/2022

Lane County, Pleasant Hill SD 1 - 2081

2022-2023 Local Revenue			2022-2023 Transportati	on Grant
Property Taxes and in-lieu of property taxes from local sources	=	\$3,378,370.00	Salaries =	N/A
Federal Forest Fees	=	\$0.00	Payroll = Purchased Services =	N/A N/A
Common School Fund County School Fund	=	\$120,829.21 \$25,000.00	Supplies =	N/A
State Managed Timber	-	\$25,000.00	Other =	N/A
ESD Equalization	=	\$0.00	Garage Depreciation = Bus Depreciation =	N/A N/A
In-Lieu of Property Taxes(non-local sources)	=	\$0.00	Fees Collected =	N/A
Revenue Adjustments Sum of Local Revenue	=	\$0.00 \$3,524,199.21	Non-Reimburseable =	N/A
2022-2023 Experience Adju			Net Eligible Trans Expenditures = Transportation per ADMr Rank	\$750,000.00 61%
District Average Teacher Experier		10.83	Transportation Reimbursement Rate	70.00%
State Average Teacher Experier Experience Adjustment (Difference in District a State Teacher Experien	nd	12.30 -1.47	70.00% of the Net Eligible Transportation Ex the Transportation G	

2022-2023 Extended ADMw

2022-2023 ADMw 1,081.21

2021-2022 ADMw 1,092.92

Extended ADMw 1,092.92

2022-2023 General Purpose Grant

Multiply the Teacher Experience Adjustment of -1.47 by \$25 then add \$4500 to the result = \$4,463.25 Then multiply \$4,463.25 by the Extended ADMw 1092.9232 and then by the funding ratio 2.090675999769 = \$10,198,295.52

2022-2023 Total Formula Revenue

Add the General Purpose Grant \$10,198,295.52 to the Transportation Grant \$525,000.00 = \$10,723,295.52

2022-2023 State School Fund Grant

Subtract the Local Revenue \$3,524,199.21 from the Total Formula Revenue \$10,723,295.52 = \$7,199,096.31

2022-2023 Rates per ADMw General Purpose Grant per Extended ADMw = \$9,331 Total Formula Revenue per Extended ADMw = \$9,812 Charter Schools Rate(ORS 338.155) = \$9,432 Payments SSF Total Paid To Date SSF Estimated Remaining Balance Due Small HS Grant Total Paid To Date Small HS Grant Estimated Remaining Balance Due Facility Grant Total Paid To Date Facility Grant Estimated Remaining Balance Due

High Cost Disability Estimated Remaining Balance Due

137

STATE SCHOOL FUND GRANT 2022-2023

Lane County, Pleasant Hill SD 1

2022-2023 Extended ADMw

Pleasant Hill SD 1: District total extended ADMw for funding calculations

	2	022-2023	2	2021-2022
ADMr:	920.00 X 1.00 =	920.00	931.62 X 1.00 =	931.62
Students in ESL programs:	5.00 X 0.50 =	2.50	1.97 X 0.50 =	0.99
Students in Pregnant and Parenting Programs:	0.00 X 1.00 =	0.00	0.00 X 1.00 =	0.00
155 IEP Students capped at 11% of District ADMr:	101.20 X 1.00 =	101.20	102.48 X 1.00 =	102.48
Students on IEP Above 11% of ADMr:	5.70 X 1.00 =	5.70	5.70 X 1.00 =	5.70
Students in Poverty:	105.87 X 0.25 =	26.47	107.20 X 0.25 =	26.80
Students in Foster Care and Neglected/Delinquent:	4.00 X 0.25 =	1.00	4.00 X 0.25 =	1.00
Remote Elementary School Correction:	0.00 X 1.00 =	0.00	0.00 X 1.00 =	0.00
Small High School Correction:	24.34 X 1.00 =	24.34	24.34 X 1.00 =	24.34
Post Graduate Scholars:	0.00 X-0.25 =	0.00	0.00 X-0.25 =	0.00
	2022-2023 ADMw	1,081.21	2021-2022 ADMw	1,092.92
	Pleas	ant Hill SD 1	Extended ADMw	1,092.92
	Plea	sant Hill SD	L Extended ADMw	1,092.92

As of 5/19/2022

District ID: 2081

GANNETT

3500 CHAD DRIVE, SUITE 600, EUGENE, OREGON 97408 PHONE (541) 485-1234

Legal Notice Advertising

being

Legal 0000272490 Notice

PLEASANT HILL SCH DISTRI 36386 HWY 58 PLEASANT HILL, OR 97455

AFFIDAVIT OF PUBLICATION

STATE OF OREGON, COUNTY OF LANE,

SS.

ł,

first duly affirmed, depose and say that I am the Advertising Manager, or the principal clerk, of The Register-Guard, a newspaper of general circulation as defined in ORS 193.010 and 193.020; published at Eugene in the aforsaid county and state; that the Notice of Budget Committee Meeting printed copy of which is hereto annexed, is publishing in the entire issue of said newspaper in the following issues:

May 04, 2022

NOTICE OF BUDGET COMMITTEE HEARING

A public meeting of the Budget Committee of the Pleasant Hill School District, Coun-ty of Lane, State of Oregon, to discuss the budget for the fiscal year July 1, 2022 to June 30, 2023 will be held at 36386 Highway 58, Pleasant Hill, Oregon The meeting will take place on May 16, 2022 at 7 pm.

The purpose of the meeting is to receive the budget message and to receive comment from the public on the budget. This is a public meeting where deliberation of the Budget Committee will take place. Any person may appear at the meeting and discuss the proposed programs with the Budget Committee.

A copy of the budget document may be inspected or obtained on or after May 12, 2022 at the Pleasant Hill District Office between the hours of 7:30 a.m. and 4:00 p.m. It will also be posted on the website on or after May 13, 2022.

A second meeting to discuss the budget for the fiscal year 2022-23 will be held on June 6, 2022 at 7 p.m., and a third meeting (if needed) will be held on June 13, 2022 at 7 p.m.

272490 May 4, 2022

Subscribed and affirmed to before me this May 06, 2022

Notary Public of Oregon

18106 Account #: 0000272490 INVOICE: NOTICE OF BUDGET COMMITTE Case: \$75.00

Ad Price:

OFFICIAL STAMP Kristen Jane Disco NOTARY PUBLIC - OREGON COMMISSION NO. 996047 MY COMMISSION EXPIRES JANUARY 22, 2024 Pleasant Hill School District No. 1 2022-23 Budget Budget Committee Approval

Proposed Motion:

"I move that the Budget Committee of the Pleasant Hill School District No. 1 approve the budget for the 2022-23 fiscal year in the amount of \$25,206,566 for all funds.

"This represents

- a General Fund total of \$15,920,675,
- a Special Revenue Fund total of \$7,682,835, and
- a Debt Service Fund total of \$1,603,056.

Moved by: John Goldberg, Budget Committee Member Seconded by: Jake Hoffman, Budget Committee Member Vote: 9 for, 0 opposed Date: June 6, 2022

"I also move that the Budget Committee approve property taxes for the 2022-23 fiscal year at the rate of \$4.6414 per \$1,000 of assessed value for the permanent rate tax levy, and in the amount of \$1,638,620 for the debt service levy."

Moved by: John Goldberg, Budget Committee Member Seconded by: Jake Hoffman, Budget Committee Member Vote: 9 for, 0 opposed Date: June 6, 2022

Leedre J. Signed: 🚺 on this 10th day of June, 2022, Deedra Huff, Budget Committee Chair

FORM CC-1

NOTICE OF BUDGET HEARING

A public meeting of the Pleasant Hill School District No. 1 will be held on June 20, 2022 at 7:00 p.m. at the Pleasant Hill C ommunity Center in Pleasant Hill, Oregon. The purpose of this meeting is to discuss the budget for the fiscal year beginning July 1, 2022 as approved by the Pl easant Hill School District Budget Committee. A summary of the budget is presented below. A copy of the budget may be inspected or obtained at the Pleasant Hill School District Office, 36386 Highway 58, between the hours of 7:30 a.m. and 3:30 p.m., or online at www.pleasanthill.k12.or.us. This budget is for an ann ual budget period. This budget was prepared on a basis of accounting that is the same as used during the preceding year.

Contact: Scott Linenberger, Superintendent Telephone: 541-746-9646 Email: slinenberger@pleasanthill.k12.or.us

FINANCIAL SUMMARY - RESOURCES							
TOTAL OF ALL FUNDS	Actual Amount	Adopted Budget	Approved Budget				
	Last Year 2020-21	This Year 2021-22	Next Year 2022-23				
Beginning Fund Balance	\$4,627,645	\$5,468,717	\$6,603,721				
Current Year Property Taxes, other than Local Option Taxes	\$4,379,284	\$4,668,686	\$4,958,309				
Current Year Local Option Property Taxes	\$0	\$0	\$0				
Tuition and Fees	\$0	\$0	\$0				
Other Revenue from Local Sources	\$239,349	\$138,000	\$138,000				
Revenue from State Sources	\$9,017,073	\$9,170,177	\$10,454,646				
Revenue from Federal Sources	\$1,135,963	\$1,360,041	\$1,413,650				
Interfund Transfers	\$499,000	\$1,492,000	\$761,000				
All Other Budget Resources	\$79,262	\$959,390	\$877,240				
Total Resources	\$19,977,577	\$23,257,011	\$25,206,566				

FINANCIAL SUMMARY - REQUIREMENTS BY OBJECT CLASSIFICATION							
Personnel Services	\$9,179,802	\$11,243,982	\$12,622,003				
Materials & Services	\$2,416,644	\$5,599,465	\$5,669,367				
Financial Aid	\$0	\$0	\$0				
Capital Outlay	\$133,416	\$985,586	\$1,066,000				
Debt Service	\$1,401,552	\$1,442,956	\$1,483,056				
Interfund Transfers	\$499,000	\$1,564,000	\$784,000				
Operating Contingency	\$0	\$226,987	\$233,991				
All Other Expenditures	\$0	\$0	\$0				
Unappropriated Ending Fund Balance & Reserves	\$0	\$2,194,035	\$3,348,149				
Total Requirements	\$13,630,415	\$23,257,011	\$25,206,566				

FINANCIAL SUMMARY - REQUIREMENTS A	ND FULL-TIME EQUIVALENT EMPLOY	EES (FTE) BY FUNCTION	
Instruction	\$6,905,062	\$9,276,348	\$10,275,885
FTE	71.14	77.7577	80.7544
Instructional Support	\$4,401,189	\$7,719,180	\$7,590,233
FTE	34.16	34.6625	35.25
Student Services other than Student Loans and Financial Aid	\$335,804	\$589,281	\$597,252
FTE	4.5	4.125	4.125
Student Loans and Financial Aid	\$0	\$0	\$0
FTE	0	0	C
Community Services	\$0	\$0	\$0
FTE	0	0	0
Support Serv. other than Facilities Acquisition and Construction	\$0	\$0	\$0
FTE	0	0	C
Facilities Acquisition and Construction	\$87,807	\$319,224	\$919,000
FTE	0	0	C
Interfund Transfers	\$499,000	\$1,489,000	\$759,000
Debt Service	\$1,401,552	\$1,442,956	\$1,483,056
Operating Contingency	\$0	\$226,987	\$233,991
Unappropriated Ending Fund Balance and Reserves	\$0	\$2,194,035	\$3,348,149
Total Requirements	\$13,630,415	\$23,257,011	\$25,206,566
Total FTE	109.8	116.5452	120.1294

STATEMENT OF CHANGES IN ACTIVITIES and SOURCES OF FINANCING

The PHSD budget goal is to provide a balanced and financially responsible program for our K-12 students that facilitates improving student achievement and provides a safe educational environment. Our 2022-23 budget is based on our expectation of receiving over \$8 million from the State School Fund (SSF) as well as additional funds from the Student Investment Account (SIA), the Elementary and Secondary School Emergency Relief Act (ESSER) and local property taxes.

PROPERTY TAX LEVIES						
	Rate or Amount Imposed	Rate or Amount Imposed	Rate or Amount Approved			
	Last Year 2020-21	This Year 2021-22	Next Year 2022-23			
Permanent Rate Levy (Rate Limit 4.6414 per \$1,000)	4.6414	4.6414	4.6414			
Local Option Levy	0	0	0			
Levy For General Obligation Bonds	1,400,406	1,557,503	1,638,620			

STATEMENT OF INDEBTEDNESS						
LONG TERM DEBT	LONG TERM DEBT Estimated Debt Outstanding E					
July 1 July 1						
General Obligation Bonds	\$16,230,000	\$0				
Other Bonds	\$0	\$0				
Other Borrowings	\$0	\$0				
Total	\$16,230,000	0				

RESOLUTION NO. 2122-204

RESOLUTION ADOPTING THE BUDGET

BE IT RESOLVED that the Board of the Pleasant Hill School District No 1 hereby adopts the budget for fiscal year 2022-23 in the total amount of \$25,206.566.* This budget is now on file at the Pleasant Hill District Office, located at 36386 Highway 58 in Pleasant Hill, Oregon.

RESOLUTION MAKING APPROPRIATIONS

BE IT RESOLVED that the amounts shown below are hereby appropriated for the fiscal year beginning July 1, 2022, for the following purposes:

General Fund		Special Revenue Fund		
Instruction	6,993,942	Instruction	3,281,943 2,884,640 597,252	
Support Services	4,705,593	Support Services		
Enterprise & Community Services	0	Enterprise & Comm		
Facilities Acquistion	0	Facilities Acquistion	919,000	
Transfers	759,000	Total	\$7,682,835	
Debt Service	0			
Contingency	233,991			
Total	\$12,692,526	Capital Projects Fund		
-		Instruction	0	
		Support Services	0	
Debt Service Fund		Enterprise & Comm	0	
Debt Service	1,483,056		0	
Total	\$1,483,056	Total	\$0	
	Total APPRO	PRIATIONS, All Funds	\$21,858,417	
Total Unapp	3,348,149			
	\$25,206,566			
		(* amounts with ast	erisks must match)	

RESOLUTION IMPOSING THE TAX

BE IT RESOLVED that the following ad valorem property taxes are hereby imposed upon the assessed value of all taxable property within the district for tax year 2022-2023:

(1) At the rate of \$4.6414 per \$1000 of assessed value for permanent rate tax;

(2) In the amount of \$1,638,620 for debt service on general obligation bonds.

RESOLUTION CATEGORIZING THE TAX

BE IT RESOLVED that the taxes imposed are hereby categorized for purposes of Article XI section 11b as:

Subject to the Education Limitation

Permanent Rate Tax.....\$4.6414/\$1000

Excluded from Limitation

General Obligation Bond Debt Service.....\$1,638,620.

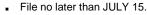
The above resolution statements were approved and declared adopted on June 20, 2022.

U A UM

Notice of Property Tax and Certification of Intent to Impose a

Tax on Property for Education Districts

To assessor of Lane County



Be sure to read instructions in the current Notice of Property Tax Forms and Instruction booklet.

The Pleasant Hill School District No. 1 has the responsibility and authority to place the following property tax, fee, charge or assessment District Name County. The property tax, fee, charge or assessment is categorized as stated by this form. on the tax roll of Lane County Name 36386 Highway 58 Pleasant Hill OR 97455 7/1/2022 Mailing Address of District City State Zip Date Submitted 541-736-0797 Sheri Longobardo Business Manager slongobardo@pleasanthill.k12.or.us Contact Person Daytime Telephone Contact Person E-mail Title

CERTIFICATION - You must check one box.

X The tax rate of levy amounts certified in Part I are within the tax rate or levy amounts approved by the budget committee.

The tax rate of levy amounts certified in Part I were changed by the governing body and republished as required in ORS 294.456.

PA	RT I: TOTAL PROPERTY TAX LEVY	ī	Subject to Education Limits Rate -or- Dollar Amount	
1.	Rate per \$1,000 or dollar amount levied (within permanent rate limit)	1	4.6414	Excluded from
2.	Local option operating tax	2	0	Measure 5 Limits
3.	Local option capital project tax	3	0	Amount of Levy
4a.	Levy for bonded indebtedness from bonds approved by voters prior to Oct	\$0		
4b.	Levy for bonded indebtedness from bonds approved by voters after October	\$1,638,620		
4c.	Total levy for bonded indebtedness not subject to Measure 5 or Measure 5	\$1,638,620		

PART II: RATE LIMIT CERTIFICATION

5. Permanent rate limit in dollars and cents per \$1,000	5	4.6414
6. Election date when your new district received voter approval for your permanent rate limit	6	
7. Estimated permanent rate limit for newly merged/consolidated district	7	

PART III: SCHEDULE OF LOCAL OPTION TAXES - Enter all local option taxes on this schedule. If there are more than three taxes,

attach a sheet showing the information for each

Purpose	Date voters approved	First tax year	Final tax year	Tax amount - or - rate
(operating, capital project, or mixed)	local option ballot measure	levied	to be levied	authorized per year by voters

150-504-060 (Rev. 11-05-21)

(see the back for worksheet for lines 4a, 4b, and 4c)

File with your assessor no later than JULY 15, unless granted an extension in writing.

FORM OR-ED-50 2022-2023

144

